

Lane County

Tax Distribution Detail

For May 01 - 31, 2022

Funds Distributed on June 13, 2022





To all Lane County Taxing Districts:

Below is a summary, and detailed documents, showing the amount paid to your district either by LGP deposit or by ACH on June 13, 2022 for taxes collected 05/01/22 through 05/31/22. This includes Heavy Equipment Rental Tax.

The summary sheets are in alphabetical order however you may notice we have combined information for those of you who collect for multiple districts.

To find your detailed Fund Revenue Distribution sheet(s), please do a search (**Ctrl+F**) for your specific identifying fund-code located to the left of your district name. If you need to search for multiple districts, utilize Adobe's prior screen navigation keyboard shortcut (**Alt + Left Arrow**) which acts as a browser "back" button.

These reports are also available on our website at https://lanecounty.org/cms/One.aspx?
portalId=3585881&pageId=4082568

If you have any questions please contact:

Kozue Perrault at kozue.perrault@lanecountyor.gov

^{*}Please note: Since early 2017, Lane County has posted all tax distribution reports online. Please note that Lane County will no longer be providing year end summary reports. All distribution information will be available at our website anytime. Please contact us if you need any assistance navigating to our website or obtaining your districts detailed information.



Fund-Code	District Name	Tax Distribution	CG UR Taxes	<u>Heavy Equipment</u> <u>Rental Tax</u>	Total
45-4114	Alsea School District 7J	229.14	-	3.13	232.27
60-6004	Bailey Spencer Rural Fire Protection District	2,493.23	-	33.76	2,526.99
45-4052	Bethel School District 52	288,686.18	-	3,887.01	292,573.19
47-4521	Bethel School District 52 Bond	102,418.40	-	1,385.37	103,803.77
45-4090	Blachly School District	5,587.10	-	75.37	5,662.47
67-6705	Blue River Water District	282.55	-	3.75	286.30
50-5005	City of Coburg	14,086.04	-	191.20	14,277.24
50-5006	Coburg Urban Renewal	6,217.90	-	83.76	6,301.66
50-5010	City of Cottage Grove	86,120.41	0.14	1,167.05	87,287.60
50-5015	City of Creswell	18,260.35	-	247.28	18,507.63
50-5160	Creswell Urban Renewal	507.60	-	7.14	514.74
50-5030	City of Eugene	2,220,384.36	-	30,070.91	2,250,455.27
50-5031	Eugene Urban Renewal Downtown	42,615.43	-	576.16	43,191.59
50-5033	Eugene Urban Renewal Riverfront	50,400.43	-	685.22	51,085.65
50-5032	Eugene Urban Renewal SL Downtown	1.55	-	-	1.55
50-5037 50-5036	Eugene 10 Eugene Tax 13	0.02	-	-	0.02
50-5038	Eugene TD93-06	0.08	-	-	0.08
50-5034	Eugene Urban Renewal Special Levy-Riverfront	0.20			0.20
50-5039	City of Eugene-Eug93-06TD	0.01	_	<u>-</u>	0.01
50-5041	City of Eugene-Eug97-05	0.01	-	-	0.01
50-5035	City of Florence	49,205.57	_	666.24	49,871.81
50-5042	City of Florence - Local Option	0.06	-	-	0.06
50-5040	City of Junction City	51,075.58	-	693.18	51,768.76
50-5045	City of Lowell	2,963.46	-	40.37	3,003.83
50-5050	City of Oakridge	19,214.06	-	260.27	19,474.33
50-5055	City of Springfield	591,274.27	-	8,011.39	599,285.66
50-5057	Glenwood Urban Renewal Dist.	19,464.18	-	264.69	19,728.87
50-5056	Springfield Downtown UR	14,136.76	-	191.79	14,328.55
81-8101	Lane County Metropolitan WW Ser District	9.58	-	-	9.58
81-8102	LANE COUNTY MWWSDIL	(0.09)	-	-	(0.09)
50-5060	City of Veneta	29,803.26	-	404.16	30,207.42
50-5065	City of Westfir	2,289.55	-	31.00	2,320.55
60-6008	Coburg Rural Fire Protection District	12,121.41	-	164.45	12,285.86
62-6008	Coburg RFPD - Bond	2.00	-	-	2.00
45-4040	Creswell School District 40	84,308.00	-	1,133.18	85,441.18
67-6707	Creswell Water Control District	85.88	-	1.19	87.07
45-4066	Crow-Applegate-Lorane School District 66	32,041.86	-	432.54	32,474.40
05-0000	Lane Education Service District	130,825.99	-	1,762.53	132,588.52
45-4071 45-4079	Lowell School District 71 Marcola School District 79J	26,777.68 22,662.20	-	361.66 305.36	27,139.34
68-9010	Dearborn Island Water Control	3.93	-	303.30	22,967.56
60-6020	Dexter Rural Fire Protection District	6,416.38	_	86.94	6,503.32
74-0000	Dexter Sanitary Dist.	228.13	-	3.10	231.23
60-6028	Eugene Rural Fire Protection District	6,814.88	-	92.24	6,907.12
45-4004	Eugene School District 4J	2,062,560.54	-	27,732.48	2,090,293.02
69-6925	Fern Ridge Library District	12,433.90	-	168.55	12,602.45
45-4028	Fern Ridge School District 28J	111,748.56	-	1,503.52	113,252.08
68-6830	Fertile District Improvement	25.74	-	0.35	26.09
67-6710	Glenwood Water District	2,961.10	-	39.95	3,001.05
60-6032	Goshen Rural Fire Protection District Pleasant Hill Rural Fire Protection District Public SERVICE BUILDING / 125 EAS	9,653.13 7,154.75 1,81H AVENUE / EUGENE, OR 97401 / (541)	- 682-4199 / FAX (541) 682-6743	129.76 96.94	9,782.89 7,251.69



Fund-Code	<u>District Name</u>	Tax Distribution	CG UR Taxes	Heavy Equipment Rental Tax	<u>Total</u>
45-4155	Harrisburg School District 7	3,240.27	-	43.40	3,283.67
45-4055	Harrisburg School District/Wyatt	0.22	-	- 14.70	0.22
47-4111	HARRISBURG SCHOOL DISTRICT	1,077.35	-	14.79	1,092.14
60-6034	Hazeldell Fire District	2,858.96	-	38.75	2,897.71
67-6715	Heceta Water District	1.16	-	-	1.16
60-6036	Junction City Rural Fire Protection District	24,532.72	-	332.68	24,865.40
45-4069	Junction City School District 69	128,175.16	-	1,728.61	129,903.77
68-6835	Junction City Water Control District	5,006.20	-	67.82	5,074.02
68-6836	Junction City Water Control District-SPECIAL	590.05	-	7.96	598.01
60-6039	Lake Creek Rural Fire Protection District	2,133.66	-	28.92	2,162.58
60-6086	Lake Creek RFPD - GAP Bond	0.01	-	-	0.01
48-4180	Lane Community College	563,513.51	0.02	7,620.36	571,133.89
24-1789	LANE COUNTY General Fund	758,149.17	0.03	10,213.76	768,362.96
24-1900 290-170	LANE COUNTY General Fund (Late file penalty) Lane County Local Option	6,612.47 328,046.69	<u>-</u>	88.99 4,428.18	6,701.46 332,474.87
36-1706	Lane County General Obligation Bonds	52.62	-	4,420.16	52.62
56-0001	CAFR Interest Tier 1&2	82,196.85	-	-	82,196.85
24-0109	Lane County Misc Fees	18,498.83	-	-	18,498.83
242-576	Lane County Ext Svc Local Option - OSU	16,338.41	-	225.43	16,563.84
60-6040	Lane Fire Authority	372,778.55	-	1,151.07	373,929.62
60-6030	Lane County Fire District #1	39.90	-	-	39.90
69-6950	Lane Library District	7,598.21	-	102.92	7,701.13
45-4143	Lincoln County School District 143	4,362.88	-	58.75	4,421.63
45-4165	Lincoln County School District 165	0.06	-	-	0.06
45-4170	Linn-Benton-Lincoln ESD	530.36	-	7.15	537.51
60-6042	Lorane Rural Fire Protection District	1,890.39	-	25.59	1,915.98
60-6044	Lowell Rural Fire Protection District	9,145.57	-	124.17	9,269.74
60-6087	Lowell RFPD - GAP Bond	0.02	-	-	0.02
57-0000	Manufactured Structure Ombudsman Fee	785.01	-	10.61	795.62
60-6060	Mapleton Fire Department	1,570.52	-	21.23	1,591.75
45-4032	Mapleton School District 32	15,234.17	-	205.22	15,439.39
67-6725	Marcola Water District	222.33	-	3.02	225.35
60-6072	McKenzie Fire & Rescue	25,730.52	-	347.66	26,078.18
62-6072	McKenzie RFPD - Bond	0.10	-	-	0.10
67-6727	McKenzie Palisades Water Supply Corp	112.45	-	1.53	113.98
45-4068	McKenzie School District 68	28,202.39	-	376.70	28,579.09
60-6045	Mohawk Valley Rural Fire Protection District	14,187.79	-	192.24	14,380.03
60-6046	Monroe Rural Fire Protection District	521.74	-	7.06	528.80
45-4102	Monroe School District 1J	1,368.32	_	18.35	1,386.67
64-0000	Noti Lighting	0.08	-	-	0.08
				202.10	
45-4076	Oakridge School District 76	28,355.03	-	382.10	28,737.13
55-0000 55-0001	Oregon Dept. of Forestry	5,013.93	-	67.87	5,081.80
55-0001 55-0002	Oregon Dept. of Forestry Oregon Dept. of Forestry	5,420.57 8,542.02	-	73.07 116.07	5,493.64 8,658.09
55-0002	Oregon Dept. of Forestry	10,282.78	-	139.20	10,421.98
45-4001	Pleasant Hill School District 1	78,413.65	-	1,057.70	79,471.35
75-0000	Port of Siuslaw	5,757.09	_	78.00	5,835.09
7.5 0000	2 OT OI DIMBIUM	3,131.09	-	70.00	3,033.09



Fund-Code	District Name	Tax Distribution	CG UR Taxes	<u>Heavy Equipment</u> Rental Tax	Total
67-6735	Rainbow Water & Fire District	26,484.30	-	358.71	26,843.01
70-7010	River Road Park & Rec District	33,887.90	-	458.64	34,346.54
70-7011	River Road Park & Rec GAP Bond	0.02	-	-	0.02
68-6845	River Road Water Control Subdistrict 1	238.40	-	3.23	241.63
67-6740	River Road Water District	17,679.42	-	239.27	17,918.69
60-6052	Santa Clara Rural Fire Protection District	18,576.39	-	251.44	18,827.83
67-6900	Shangri La Water District	951.26	-	12.88	964.14
69-6975	Siuslaw Public Library District	17,739.53	-	240.34	17,979.87
60-6056	Siuslaw Rural Fire Protection District	47,678.68	-	649.13	48,327.81
45-4097	Siuslaw School District 97J	155,909.77	-	2,093.86	158,003.63
60-6065	South Lane Co. Fire & Rescue	55,023.23	0.02	739.33	55,762.58
60-6064	South Lane Co. Fire Protection District	1.86	-	-	1.86
60-6012	South Lane Co. Fire & Rescue(Creswell RFPD)	0.89	-	-	0.89
45-4045	South Lane School District 45J	178,322.48	0.14	2,404.40	180,727.02
45-4019	Springfield School District 19	592,156.78	-	7,973.62	600,130.40
60-6068	Swisshome Deadwood Rural Fire Protection District	1,348.13	-	18.33	1,366.46
60-6075	Upper McKenzie Rural Fire Protection District	3,745.23	-	50.38	3,795.61
68-6885	Upper Willamette Soil and Water District	36,353.91	-	516.41	36,870.32
50-5043	Urban Renewal-City of Florence	9,968.41	-	135.46	10,103.87
50-5061	Veneta Urban Renewal Agency	14,455.38	-	196.61	14,651.99
65-0000	Western Lane Ambulance District	27,813.79	-	376.89	28,190.68
60-6080	Willakenzie Rural Fire Protection District	9,908.83	-	133.96	10,042.79
70-7020	Willamalane Park & Rec District	194,999.73	-	2,637.01	197,636.74
70-7021	Willamalane Park & Rec District - GAP Bond	0.05	-	-	0.05
60-6084	Zumwalt Rural Fire Protection District	5,679.24	-	76.92	5,756.16
Total		10,162,567.83	0.35	131,968.69	10,294,536.87
Total Sched	uled Tax Distribution (Report Total):		10,162,568.18		

Amount to be Distributed	Current Pay Po	eriod	\$	0.35
	No Row River Urbar	n Renewal		
City of Cottons Crays Links	n Denoval Dietribution			
City of Cottage Grove Urba	n Renewal Distribution	Dorsont of		A ma a conta
Taxing District		Percent of Total		Amount Distributed
Lane County Lane County Bond	24-1789	7.7604103% 0.9488338%	\$	0.03
City of Cottage Grove	50-5010	37.6645500%		0.14
Lane Community College LCC Bond	48-4180	3.7800708% 1.5868848%	'	0.01 0.01
Lane ESD	05-0000	1.3628038%		-
South Lane School Dist. South Lane SD Bond	45-4045	29.0218586% 11.5642936%	,	0.10 0.04
South Lane RFPD	60-6065	6.3102943%		0.02
			\$	0.35
Any amount collected for the				
Has been added to the Fund	Revenue Distribution for yo	our LGP or Bank	Deposit Total	•



Bank Name US Bank Oregon

Account Name LC MAIN

CREDIT(S)

ACH Credit(s)

Dollar Amount <u>Transaction Details</u>

\$131,968.69 ENTRY DESCRIPTION: HVYEQPRNTL COMPANY ID: 9302015091

COMPANY NAME: OR REVENUE DEPT SEC CODE: CCD INDIVIDUAL ID: HRT020 EFFECTIVE ENTRY DATE: 220504 ITEM TRACE: 042000019543527 TRANSACTION CODE: 22 INDIVIDUAL OR RECEIVING COMPANY NAME: Lane County ORIGINATING BANK NAME: U.S. BANK NATIONAL ASSOCIATION

Subtotal: 1 ACH Credit(s)

\$131,968.69

Heavy Equipment Rental Tax funds were received on 05/04/2022 and in accordance to Oregon House Bill 4139 (HB 4139) is being distributed following ORS 311.390 and ORS 307.888 distribution percentage schedule.

Activity Date: 07/21/2021



LANE COUNTY

Fund Revenue Distribution For Period

District Fund	Account	Description	Year	Period Revenue
LANE COUNTY				
24-17	89 LANE COUNTY			
	24-1789-27101	Revenue	2021	\$716,840.63
			2020	\$11,852.02
			2019	\$7,251.28
			2018	\$10,150.05
			2017	\$422.04
			2016	\$120.52
			2015	\$71.68
			2014	\$46.69
			2013	\$1.86
			2012	\$18.41
			2011	\$19.56
			2010	\$1.75
			2009	\$22.17
			2008	\$9.08
			2007	\$8.09
			2006	\$4.42
			2005	\$8.21
			2004	\$4.14
			2003	\$4.01
			2002	\$4.33
			2001	\$4.49
			2000	(\$6.22)
			1999	(\$19.94)
			1998	\$3.66
			1997	\$3.45
			1996	\$15.46
			1995	\$3.22
			1994	\$3.34
	24 1780 27102	Interest Revenue	1993	\$3.50 \$3.451.45
	24-1789-27102	interest Revenue	2021	\$3,451.45
			2020	\$1,880.63 \$1,857.65
			2019 2018	\$1,857.65 \$3,732.24
			2017	\$205.99
			2016	\$203.99 \$71.38
			2015	\$50.82
			2014	\$37.75
			2013	\$1.74
			2012	\$19.46
			2011	\$22.54
			2010	\$2.19
			2009	\$30.76
			2008	\$13.70
			2007	\$13.04
			2006	\$7.63
			2005	\$15.07
			2004	\$8.09
			2003	\$8.29
			2002	\$9.44
			2001	\$10.30
			2000	\$5.48
			1999	\$4.75



LANE COUNTY

Fund Revenue Distribution For Period

District	Fund	Account	Description	Year	Period Revenue
		24-1789-27102	Interest Revenue	1998	\$9.65
				1997	\$9.48
				1996	\$44.54
				1995	\$9.58
				1994	\$10.32
				1993	\$11.21
		24-1789-27103	Refund Interest Revenue	2022	(\$277.90)
				Fund Total:	\$758,149.17
	24-1900				
		24-1900-27101	Revenue	2021	\$6,245.35
				2020	\$119.51
				2019	\$63.20
				2018	\$82.27
				2017	\$3.01
				2016	\$0.90
				2015	\$0.49
				2014	\$0.32
				2012	\$0.11
				2011	\$0.15
				2009	\$0.19
				2008	\$0.07
				2007	\$0.07
				2006	\$0.03
				2005	\$0.07
				2004	\$0.03
				2003	\$0.02
				2002	\$0.02
		04 4000 07400	Interest December	2001	\$0.06
		24-1900-27102	Interest Revenue	2021	\$30.03
				2020	\$18.94
				2019	\$16.20
				2018	\$30.24
				2017	\$1.46
				2016	\$0.53
				2015	\$0.34
				2014	\$0.26
				2012	\$0.12
				2011 2010	\$0.18 \$0.03
				2010	\$0.03 \$0.29
				2009	\$0.29 \$0.12
				2008	\$0.12 \$0.11
				2007	\$0.11 \$0.06
				2005	\$0.08 \$0.13
				2003	\$0.13 \$0.06
				2004	\$0.00 \$0.04
				2003	\$0.04 \$0.06
				2002	\$0.06 \$0.12
		24-1900-27103	Refund Interest Revenue	2022	(\$2.72)
				Fund Total:	\$6,612.47
	242-576	66015 LANE COUNTY EXT SVC LOCAL	OPTION		
		242-5766015-27101	Revenue	2021	\$15,821.89
				2020	\$140.32



LANE COUNTY

Fund Revenue Distribution For Period

District	Fund	Account	Description	Year	Period Revenue
		242-5766015-27101	Revenue	2019	\$85.79
				2018	\$120.02
				2017	\$5.02
				2016	\$1.42
		242-5766015-27102	Interest Revenue	2021	\$76.16
				2020	\$22.28
				2019	\$21.98
				2018	\$44.12
				2017	\$2.44
				2016	\$0.84
		242-5766015-27103	Refund Interest Revenue	2022	(\$3.87)
				Fund Total:	\$16,338.41
	290-17				
		290-1706-27101	Revenue	2021	\$310,786.69
				2020	\$5,144.41
				2019	\$3,145.29
				2018	\$4,120.62
				2017	\$126.66
				2016	\$36.12
				2015	\$30.92
				2014	\$20.06
				2013	\$0.78
		290-1706-27102	Interest Revenue	2021	\$1,496.40
				2020	\$816.31
				2019	\$805.78
				2018	\$1,515.16
				2017	\$61.82
				2016	\$21.39
				2015	\$21.92
				2014	\$16.22
				2013	\$0.74
		290-1706-27103	Refund Interest Revenue	2022	(\$120.60)
				Fund Total:	\$328,046.69
	36-170	6 LANE COUNTY - BOND			
		36-1706-27101	Revenue	2014	\$3.85
				2013	\$0.16
				2012	\$1.60
				2011	\$1.77
				2010	\$0.15
				2009	\$2.03
				2008	\$0.86
				2007	\$0.77
				2006	\$0.45
				2005	\$0.82
				2004	\$0.42
				2003	\$0.49
				2002	\$0.57
				2001	\$0.62
				2000	(\$0.82)
				1999	(\$3.02)
				1998	\$0.56
				1997	\$0.74
				1996	\$2.86



LANE COUNTY

Fund Revenue Distribution For Period

District	Fund	Account	Description	Year	Period Revenue
		36-1706-27101	Revenue	1995	\$0.96
				1994	\$0.15
				1993	\$0.18
		36-1706-27102	Interest Revenue	2014	\$3.09
				2013	\$0.15
				2012	\$1.71
				2011	\$2.02
				2010	\$0.19
				2009	\$2.84
				2008	\$1.31
				2007	\$1.25
				2006	\$0.78
				2005	\$1.53
				2004	\$0.83
				2003	\$1.01
				2002	\$1.24
				2001	\$1.43
				2000	\$0.73
				1999	\$0.72
				1998	\$1.48
				1997	\$2.04
				1996	\$8.23
				1995	\$2.84
				1994	\$0.46
				1993	\$0.57
				Fund Total:	\$52.62
	64-000				
		64-0000-27101	Revenue	2018	\$0.08
				Fund Total:	\$0.08



From 05-01-2022 To 05-31-2022

District Fund Account Description Year Period Revenue

Distric	t Total:	\$1,109,199.44
Totals by Year:	2022	(\$405.09)
	2021	\$1,054,748.60
	2020	\$19,994.42
	2019	\$13,247.17
	2018	\$19,794.80
	2017	\$828.44
	2016	\$253.10
	2015	\$176.17
	2014	\$128.24
	2013	\$5.43
	2012	\$41.41
	2011	\$46.22
	2010	\$4.31
	2009	\$58.28
	2008	\$25.14
	2007	\$23.33
	2006	\$13.37
	2005	\$25.83
	2004	\$13.57
	2003	\$13.86
	2002	\$15.66
	2001	\$17.02
	2000	(\$0.83)
	1999	(\$17.49)
	1998	\$15.35
	1997	\$15.71
	1996	\$71.09
	1995	\$16.60
	1994	\$14.27
	1993	\$15.46



District	Fund	Account	Description	Year	Period Revenue
LANE CO	UNTY -	- MISCELLANEOUS REVENUE			
	01-900				
		01-9000-27101-011	Prepay Suspense	2022	\$9,106.37
		01-9000-27101-023	Prepay Manufactured Structure	2022	\$650.35
		01-9000-27101-025	Prepay Farm Deferrals	2022	\$26,451.36
		01-9000-27101-033	Prepay Clerical Error	2022	\$5,409.25
	1001	DEFINIDO A OVEDIQUADA		Fund Total:	\$41,617.33
	1001	REFUNDS & OVER/SHORT	0 101 1	2000	*
		01-0000-11002	Over and Short	2022	\$365.85
		01-0000-27105	Refund	2022	(\$30,120.03)
	24 000	O LO DEVENUE		Fund Total:	(\$29,754.18)
	24-000		Davisavia	2020	#200.04
		24-0000-27101	Revenue	2020	\$308.84
				2019	\$60.00
				2018	\$87.24
				2017	\$1,171.43
				2016	\$20.00
				2015	\$20.00
				2014	\$20.00
				2013	\$8.88
				2012	\$10.03
				2009	\$40.00
				2008	\$30.00
				2007	\$15.00 \$15.00
				2006	\$15.00
				2005	\$15.00 \$15.00
				2004 2003	\$15.00 \$15.00
				2002	\$15.00
				2001 1997	\$15.00 \$15.00
				1996	\$15.00 \$15.00
				1995	\$15.00 \$15.00
				1995	
				1994	\$15.00 \$15.00
		24-2710450-46652	Warrant Booording Ego Boyonyo	2020	
		24-27 10450-40052	Warrant Recording Fee Revenue		\$494.14
				2019 2018	\$96.00 \$139.58
				2017	\$96.00
				2016	\$32.00
				2015	\$32.00
				2013	\$32.00
				2014	\$14.20
				2013	\$16.05
				2009	\$64.00
				2009	\$64.00
		24-2710460-46652	HCSD Recording Fee Revenue	2016	\$21.00
		ZT Z1 10400-4003Z	HOOD Recording Fee Revenue	2015	\$21.00
				2013	\$21.00
				2014	\$9.32
				2013	\$8.03
				2009	\$32.00
				2009	φ32.00





From 05-01-2022 To 05-31-2022

COUNTY			From 05-01-2022 To 05-31-2022			
District	Fund	Account	Description		Year	Period Revenue
				Fund	d Total:	\$3,148.74
	24-0109	LC - MISC FEES				
		24-0109-43350-020	Late Filing Fees		2022	\$1,365.14
		24-0109-43370-040	Foreclosure Fee		2017	\$150.00
		24-0109-44450-020	Public Information(PTM)		2022	\$836.80
		24-0109-44450-080	Public Information(Appraisal)		2022	\$170.00
		24-0109-46684-020	AT Application Fee		2022	\$300.00
		24-0109-48985-040	Bank Return Item Fee		2021	\$630.00
					2018	\$35.00
				Fund	d Total:	\$3,486.94
				Distric	t Total:	\$18,498.83
				Totals by Year:	2022	\$14,535.09
					2021	\$630.00
					2020	\$802.98
					2019	\$156.00
					2018	\$261.82
					2017	\$1,417.43
					2016	\$73.00
					2015	\$73.00
					2014	\$73.00
					2013	\$32.40
					2012	\$34.11
					2009	\$136.00
					2008	\$94.00
					2007	\$15.00
					2006	\$15.00
					2005	\$15.00
					2004	\$15.00
					2003	\$15.00
					2002	\$15.00
					2001	\$15.00
					1997	\$15.00
					1996	\$15.00
					1995	\$15.00
					1994	\$15.00
					1334	Ψ13.00

1993

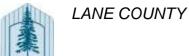
\$15.00



LANE COUNTY

Fund Revenue Distribution For Period

District	Fund	Account	Description	Year	Period Revenue
STATE O	F OREG	ON			
	56-0000	CAFR INTEREST TIER 1			
		56-0000-27102	Interest Revenue	2021	\$18,384.32
				2020	\$10,055.38
				2019	\$9,820.93
				2018	\$19,437.63
				2017	\$942.25
				2016	\$367.45
				2015	\$260.30
				2014	\$195.41
				2013	\$9.18
				2012	\$95.03
				2011	\$111.38
				2010	\$11.07
				2009	\$156.91
				2008	\$68.58
				2007	\$64.64
				2006	\$38.79
				2005	\$76.99
				2004	\$40.84
				2003	\$41.79
				2002	\$46.41
				2001	\$50.04
				2000	\$26.51
				1999	\$22.90
				1998	\$45.16
				1997	\$46.06
				1996	\$201.72
				1995	\$50.74
				1994	\$59.15
				1993	\$69.26
				Fund Total:	\$60,796.82
	56-0001				
		56-0001-27102	Interest Revenue	2021	\$6,496.49
				2020	\$3,481.64
				2019	\$3,438.10
				2018	\$6,884.42
				2017	\$334.10
				2016	\$130.88
				2015	\$92.26
				2014	\$69.20
				2013	\$3.22
				2012	\$35.12
				2011	\$40.49
				2010	\$4.01
				2009	\$56.79
				2008	\$24.13
				2007	\$22.75
				2006	\$13.96
				2005	\$28.24 \$15.49
				2004 2003	\$15.18 \$15.50
				∠003	\$15.59
				2002	\$16.22



From 05-01-2022 To 05-31-2022

OREGON	5		From 05-01-2022 To 05-31-20.		
District	Fund	Account	Description	Year	Period Revenue
		56-0001-27102	Interest Revenue	2001	
				2000	
				1999	
				1998	
				1997	
				1996	
				1995	
				1994	
				1993	
				Fund Tota	l: \$21,400.03
				District Tota	l: \$82,196.85
				Totals by Year: 2021	\$24,880.81
				2020	\$13,537.02
				2019	\$13,259.03
				2018	\$26,322.05
				2017	\$1,276.35
				2016	\$498.33
				2015	\$352.56
				2014	
				2013	
				2012	
				2011	
				2010	
				2009	
				2008	
				2007	
				2006	
				2005	
				2004	
				2003	
				2002	
				2001	
				2000	
				1999	
				1998	
				1997	
				1996	
				1995	
				1994	
				1994	φιο.13

1993

\$89.65



LANE COUNTY

Fund Revenue Distribution For Period

District Fund	Account	Description	Year	Period Revenue
CITY OF COBURG	3			
50-5005	CITY OF COBURG			
	50-5005-27101	Revenue	2021	\$13,418.92
			2020	\$221.89
			2019	\$132.31
			2018	\$171.62
			2017	\$6.78
			2016	\$1.93
			2015	\$1.14
			2014	\$0.60
			2013	\$0.04
			2012	\$0.29
			2011	\$0.31
			2010	\$0.04
			2009	\$0.36
			2008	\$0.15
			2007	\$0.14
			2006	\$0.08
			2005	\$0.14
			2004	\$0.07
			2003	\$0.08
			2002	\$0.07
			2001	\$0.08
			2000	(\$0.09
			1999	(\$0.33
			1998	\$0.05
			1997	\$0.05
			1996	\$0.19
			1995	\$0.05
			1994	\$0.05
	50 5005 07400	1 B	1993	\$0.04
	50-5005-27102	Interest Revenue	2021	\$41.78
			2020	\$22.91
			2019	\$22.06
			2018	\$40.95
			2017	\$2.27
			2016	\$0.74
			2015	\$0.51
			2014	\$0.31
			2012	\$0.21
			2011	\$0.24
			2010	\$0.03
			2009	\$0.32
			2008	\$0.15
			2007	\$0.14
			2006 2005	\$0.08 \$0.17
			2005	\$0.17 \$0.09
			2004	\$0.09 \$0.10
			2003	\$0.10 \$0.10
			2002	\$0.10 \$0.11
			2001	\$0.06
			1999	\$0.05



LANE COUNTY

Fund Revenue Distribution For Period

From 05-01-2022 To 05-31-2022

District	Fund	Account	Description	Y	ear (Period Revenue
		50-5005-27102	Interest Revenue	1	997	\$0.09
				1	996	\$0.36
					995	\$0.09
					994	\$0.10
					993	\$0.09
		50-5005-27103	Refund Interest Revenue	2	2022	(\$5.20)
				Fund T	otal:	\$14,086.04
				District T	otal:	\$14,086.04
				Totals by Year: 2	2022	(\$5.20)
				2	2021	\$13,460.70
				2	2020	\$244.80
				2	2019	\$154.37
				2	2018	\$212.57
				2	2017	\$9.05
				2	2016	\$2.67
					2015	\$1.65
				2	2014	\$0.91
					2013	\$0.04
					2012	\$0.50
					2011	\$0.55
					2010	\$0.07
					2009	\$0.68
					2008	\$0.30
					2007	\$0.28
					2006	\$0.16
					2005	\$0.31
					2004	\$0.16
					2003	\$0.18
					2002	\$0.17
					2001	\$0.17
					2000	(\$0.03)
					999	(\$0.28)
					998	\$0.28) \$0.13
					997	\$0.14
					996	\$0.55
					995	\$0.14
				1	994	\$0.15

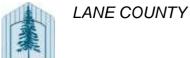
1993



LANE COUNTY

Fund Revenue Distribution For Period

District Fund	Account	Description	Year	Period Revenue
CITY OF COTTAC	GE GROVE			
50-5010	CITY OF COTTAGE GROVE			
	50-5010-27101	Revenue	2021	\$81,908.06
			2020	\$1,343.55
			2019	\$817.24
			2018	\$1,142.61
			2017	\$47.50
			2016	\$13.67
			2015	\$8.12
			2014	\$5.33
			2013	\$0.20
			2012	\$2.10
			2011	\$2.30
			2010	\$0.20
			2009	\$2.57
			2008	\$1.07
			2007	\$0.94
			2006	\$0.49
			2005	\$0.94
			2004	\$0.42
			2003	\$0.35
			2002	\$0.45
			2001	\$0.46
			2000	(\$0.65)
			1999	(\$2.16)
			1998	\$0.46
			1997	\$0.52
			1996	\$2.17
			1995	\$0.49
			1994	\$0.47
	E0 E040 27402	Interest Devenue	1993	\$0.48
	50-5010-27102	Interest Revenue	2021	\$255.12
			2020	\$138.69
			2019	\$136.33 \$272.75
			2018	\$272.75
			2017	\$15.90
			2016	\$5.23 \$2.74
			2015 2014	\$3.74 \$2.80
			2014	\$0.12
			2013	\$1.43
			2012	\$1.71
			2011	\$0.16
			2009	\$2.29
			2009	\$1.03
			2007	\$0.98
			2007	\$0.56
			2005	\$1.11
			2003	\$0.53
			2004	\$0.47
			2002	\$0.63
			2002	\$0.69
			2000	\$0.37
			1999	\$0.34
				Ψ0.34



Fund Revenue Distribution For Period
From 05-01-2022 To 05-31-2022

COUNTY	From 05-01-2022 To 05-31-2022				
District	Fund	Account	Description	Year	Period Revenue
		50-5010-27102	Interest Revenue	1998	\$0.78
				1997	\$0.92
				1996	\$4.05
				1995	\$0.95
				1994	\$0.93
				1993	\$1.00
		50-5010-27103	Refund Interest Revenue	2022	(\$31.55)
				Fund Total:	\$86,120.41
				District Total:	\$86,120.41
				Totals by Year: 2022	(\$31.55)
				2021	\$82,163.18
				2020	\$1,482.24
				2019	\$953.57
				2018	\$1,415.36
				2017	\$63.40
				2016	\$18.90
				2015	\$11.86
				2014	\$8.13
				2013	\$0.32
				2012	\$3.53
				2011	\$4.01
				2010	\$0.36
				2009	\$4.86
				2008	\$2.10
				2007	\$1.92
				2006	\$1.05
				2005	\$2.05
				2004	\$0.95
				2003	\$0.82
				2002	\$1.08
				2001	\$1.15
				2000	(\$0.28)
				1999	(\$1.82)
				1998	\$1.24
				1997	\$1.44
				1996	\$6.22
				1995	\$1.44
				1994	\$1.40
				1994	\$1.40

1993

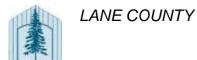
\$1.48



LANE COUNTY

Fund Revenue Distribution For Period

District Fund	d Account	Description	Year	Period Revenue
CITY OF CRES	SWELL			
50-50	015 CITY OF CRESWELL			
	50-5015-27101	Revenue	2021	\$17,354.72
			2020	\$288.31
			2019	\$178.08
			2018	\$246.51
			2017	\$10.10
			2016	\$2.87
			2015	\$1.70
			2014	\$1.11
			2013	\$0.04
			2012	\$0.43
			2011	\$0.46
			2010	\$0.04
			2009	\$0.50
			2008	\$0.21
			2007	\$0.18
			2006	\$0.09
			2005	\$0.17
			2004	\$0.08
			2003	\$0.07
			2002	\$0.07
			2001	\$0.07
			2000	(\$0.09)
			1999	(\$0.28)
			1998	\$0.05
			1997	\$0.04
			1996	\$0.17
			1995	\$0.04
			1994	\$0.05
			1993	\$0.05
	50-5015-27102	Interest Revenue	2021	\$54.05
			2020	\$29.79
			2019	\$29.69
			2018	\$58.85
			2017	\$3.36
			2016	\$1.10
			2015	\$0.78
			2014	\$0.58
			2013	\$0.04
			2012	\$0.31
			2011	\$0.35
			2010	\$0.04
			2009	\$0.45
			2008	\$0.20
			2007	\$0.18
			2006	\$0.10 \$0.20
			2005	\$0.20
			2004	\$0.09
			2003	\$0.09
			2002	\$0.09 \$0.10
			2001	\$0.10 \$0.05
			2000	\$0.05 \$0.04
			1999	\$0.04



From 05-01-2022 To 05-31-2022

COUNTY	From 05-01-2022 To 05-31-2022					
District	Fund	Account	Description	Year	Period Revenue	
		50-5015-27102	Interest Revenue	1998	\$0.08	
				1997	\$0.07	
				1996	\$0.32	
				1995	\$0.08	
				1994	\$0.09	
				1993	\$0.09	
		50-5015-27103	Refund Interest Revenue	2022	(\$6.75)	
				Fund Total:	\$18,260.35	
				District Total:	\$18,260.35	
				Totals by Year: 2022	(\$6.75)	
				2021	\$17,408.77	
				2020	\$318.10	
				2019	\$207.77	
				2018	\$305.36	
				2017	\$13.46	
				2016	\$3.97	
				2015	\$2.48	
				2014	\$1.69	
				2013	\$0.08	
				2012	\$0.74	
				2011	\$0.81	
				2010	\$0.08	
				2009	\$0.95	
				2008	\$0.41	
				2007	\$0.36	
				2006	\$0.19	
				2005	\$0.37	
				2004	\$0.17	
				2003	\$0.16	
				2002	\$0.16	
				2002	\$0.17	
				2001	(\$0.04)	
				1999	(\$0.24)	
				1999	\$0.13	
				1997	\$0.11	
				1996	\$0.49	
				1995	\$0.12	
				1994	\$0.14	

1993



LANE COUNTY

Fund Revenue Distribution For Period

District Fund	Account	Description	Year	Period Revenue
CITY OF EUGE	NE			
50-503	30 CITY OF EUGENE			
	50-5030-27101	Revenue	2021	\$2,110,493.90
			2020	\$34,976.56
			2019	\$21,305.65
			2018	\$30,056.67
			2017	\$1,220.08
			2016	\$350.02
			2015	\$206.97
			2014	\$133.78
			2013	\$5.52
			2012	\$53.33
			2011	\$56.36
			2010	\$5.32
			2009	\$67.34
			2008	\$25.37
			2007	\$23.03
			2006	\$13.86
			2005	\$26.65
			2004	\$13.61
			2003	\$13.10
			2002	\$12.72
			2001	\$13.33
			2000	(\$17.66)
			1999	(\$54.78)
			1998	\$9.22
			1997	\$9.12
			1996	\$39.13
			1995	\$9.48
			1994	\$9.74
	50 5000 07400		1993	\$10.20
	50-5030-27102	Interest Revenue	2021	\$6,573.61
			2020	\$3,611.22
			2019	\$3,554.15
			2018	\$7,174.95
			2017	\$408.38
			2016	\$134.05
			2015	\$94.86
			2014	\$69.87
			2013	\$3.25
			2012 2011	\$36.14 \$41.84
			2010	\$4.22
			2009	\$60.25
			2009	\$24.75
			2007	\$23.92
			2006	\$15.38
			2005	\$15.36 \$31.50
			2003	\$17.10
			2004	\$17.10 \$17.41
			2003	\$17.41 \$17.83
			2002	\$17.83 \$19.69
			2001	\$10.02
			1999	\$8.47
			1999	φο.47



From 05-01-2022 To 05-31-2022

From 05-01-2022 To 05-31-2022					
District	Fund	Account	Description	Year	Period Revenue
		50-5030-27102	Interest Revenue	1998	\$15.75
				1997	\$16.15
				1996	\$72.87
				1995	\$18.23
				1994	\$19.45
				1993	\$21.11
		50-5030-27103	Refund Interest Revenue	2022	(\$819.68)
				Fund Total:	\$2,220,384.36
				District Total:	\$2,220,384.36
				Totals by Year: 2022	(\$819.68)
				2021	\$2,117,067.51
				2020	\$38,587.78
				2019	\$24,859.80
				2018	\$37,231.62
				2017	\$1,628.46
				2016	\$484.07
				2015	\$301.83
				2014	\$203.65
				2013	\$8.77
				2012	\$89.47
				2011	\$98.20
				2010	\$9.54
				2009	\$127.59
				2008	\$50.12
				2007	\$46.95
				2006	\$29.24
				2005	\$58.15
				2004	\$30.71
				2003	\$30.51
				2002	\$30.55
				2002	\$33.02
				2000	(\$7.64)
				1999	(\$46.31)
				1998	\$24.97
				1997	\$25.27
				1996	\$112.00
				1995	\$112.00 \$27.71
				1994	\$29.19

1993

\$31.31



LANE COUNTY

Fund Revenue Distribution For Period

District Fund	d Account	Description	Year	Period Revenue
CITY OF FLOR	RENCE			
50-5	035 CITY OF FLORENCE			
	50-5035-27101	Revenue	2021	\$46,759.19
			2020	\$776.79
			2019	\$475.72
			2018	\$665.57
			2017	\$27.94
			2016	\$8.05
			2015	\$4.82
			2014	\$3.33
			2013	\$0.15
			2012	\$1.22
			2011	\$1.32
			2010	\$0.14
			2009	\$1.69
			2008	\$0.70
			2007	\$0.61
			2006	\$0.34
			2005	\$0.61
			2004	\$0.31
			2003	\$0.30
			2002	\$0.32
			2001	\$0.35
			2000	(\$0.48)
			1999	(\$1.74)
			1998	\$0.31
			1997	\$0.30
			1996	\$1.21
			1995	\$0.31
			1994	\$0.32
			1993	\$0.24
	50-5035-27102	Interest Revenue	2021	\$145.64
			2020	\$80.19
			2019	\$79.35
			2018	\$158.92
			2017	\$9.35
			2016	\$3.09
			2015	\$2.20
			2014	\$1.75
			2013	\$0.08
			2012	\$0.83
			2011	\$0.99
			2010	\$0.11
			2009	\$1.51
			2008	\$0.68
			2007	\$0.63
			2006	\$0.38 \$0.73
			2005	\$0.73
			2004	\$0.39
			2003	\$0.40 \$0.45
			2002	\$0.45 \$0.53
			2001	\$0.52 \$0.38
			2000	\$0.28 \$0.27
			1999	\$0.27



LANE COUNTY

Fund Revenue Distribution For Period

From 05-01-2022 To 05-31-2022

istrict Fund	Account	Description	Ye	ear	Period Revenue
	50-5035-27102	Interest Revenue	19	998	\$0.53
			19	997	\$0.53
			19	996	\$2.26
			19	95	\$0.61
				994	\$0.65
				993	\$0.51
	50-5035-27103	Refund Interest Revenue	20)22	(\$18.20
			Fund To	otal:	\$49,205.57
			District To	otal:	\$49,205.57
			Totals by Year: 20)22	(\$18.20
			20)21	\$46,904.83
			20	020	\$856.98
			20)19	\$555.07
			20)18	\$824.49
			20)17	\$37.29
			20	016	\$11.14
			20)15	\$7.02
			20)14	\$5.08
				013	\$0.23
)12	\$2.05
)11	\$2.3
			20	010	\$0.25
				009	\$3.20
				800	\$1.38
				007	\$1.24
				006	\$0.72
				005	\$1.34
				004	\$0.70
				003	\$0.70
				002	\$0.77
				001	\$0.87
				000	(\$0.20
				999	(\$1.47
				998	\$0.84
				97	\$0.83
				996	\$3.47
				995	\$0.92
			19		\$0.97

1993



LANE COUNTY

Fund Revenue Distribution For Period

District Fund Account	Description	Year	Period Revenue
CITY OF JUNCTION CITY			
50-5040 CITY OF JUNCTION CITY			
50-5040-27101	Revenue	2021	\$48,649.80
		2020	\$775.09
		2019	\$479.53
		2018	\$650.03
		2017	\$26.32
		2016	\$7.47
		2015	\$4.42
		2014	\$2.86
		2013	\$0.12
		2012	\$1.11
		2011	\$1.17
		2010	\$0.11
		2009	\$1.28
		2008	\$0.53
		2007	\$0.43
		2006	\$0.24
		2005	\$0.44
		2004	\$0.23
		2003	\$0.22
		2002	\$0.23
		2001	\$0.24
		2000	(\$0.33
		1999	(\$1.07
		1998	\$0.19
		1997	\$0.18
		1996	\$0.82
		1995	\$0.21
		1994	\$0.21
50 5040 07400	Internal December	1993	\$0.21
50-5040-27102	Interest Revenue	2021	\$151.51
		2020	\$80.02
		2019	\$79.97
		2018	\$155.19
		2017	\$8.81
		2016	\$2.86
		2015 2014	\$2.03 \$1.50
		2014	\$0.08
		2013	\$0.76
		2012	\$0.76 \$0.87
		2010	\$0.08
		2010	\$0.08 \$1.15
		2009	\$0.49
		2007	\$0.49 \$0.45
		2006	\$0.43 \$0.26
		2005	\$0.52
		2004	\$0.28
		2003	\$0.29
		2002	\$0.32
		2001	\$0.36
		2000	\$0.20
		_000	\$0.17



LANE COUNTY

Fund Revenue Distribution For Period

From 05-01-2022 To 05-31-2022

OREGON		From 05-01-2022 To 05-31-2022		
District Fund	Account	Description	Year	Period Revenue
	50-5040-27102	Interest Revenue	1998	\$0.33
			1997	\$0.32
			1996	\$1.53
			1995	\$0.40
			1994	\$0.42
			1993	\$0.44
	50-5040-27103	Refund Interest Revenue	2022	(\$18.32)
			Fund Total:	\$51,075.58
			District Total:	\$51,075.58
			Totals by Year: 2022	(\$18.32)
			2021	\$48,801.31
			2020	\$855.11
			2019	\$559.50
			2018	\$805.22
			2017	\$35.13
			2016	\$10.33
			2015	\$6.45
			2014	\$4.36
			2013	\$0.20
			2012	\$1.87
			2011	\$2.04
			2010	\$0.19
			2009	\$2.43
			2008	\$1.02
			2007	\$0.88
			2006	\$0.50
			2005	\$0.96
			2004	\$0.51
			2003	\$0.51
			2002	\$0.55
			2001	\$0.60
			2001	(\$0.13)
			1999	(\$0.90)
			1998	\$0.52
			1997	\$0.50
			1996	\$2.35
			1995	\$0.61
			1994	\$0.63

1993



LANE COUNTY

Fund Revenue Distribution For Period

District Fund	Account	Description	Year	Period Revenue
CITY OF LOWE	:LL			
50-50	45 CITY OF LOWELL			
	50-5045-27101	Revenue	2021	\$2,833.63
			2020	\$40.79
			2019	\$25.24
			2018	\$35.18
			2017	\$1.46
			2016	\$0.42
			2015	\$0.25
			2014	\$0.16
			2012	\$0.06
			2011	\$0.07
			2009	\$0.07
			2008	\$0.02
			2007	\$0.02
			2006	\$0.01
			2005	\$0.03
			2004	\$0.01
			2003	\$0.01
			2002	\$0.01
			2001	\$0.01
			2000	(\$0.02)
			1999	(\$0.06)
			1998	\$0.01
			1997	\$0.01
			1996	\$0.04
			1995	\$0.01
			1994	\$0.01
	50 5045 07400	Interest Devenue	1993	\$0.01
	50-5045-27102	Interest Revenue	2021	\$8.82
			2020	\$4.21 \$4.19
			2019	
			2018	\$8.38
			2017 2016	\$0.49 \$0.17
			2015	\$0.17 \$0.11
			2013	\$0.08
			2012	\$0.04
			2012	\$0.04
			2009	\$0.04
			2008	\$0.02
			2007	\$0.03
			2006	\$0.02
			2005	\$0.04
			2004	\$0.02
			2003	\$0.02
			2002	\$0.02
			2001	\$0.02
			2000	\$0.01
			1999	\$0.01
			1998	\$0.02
			1997	\$0.02
			1996	\$0.08
			1995	\$0.02



LANE COUNTY

Fund Revenue Distribution For Period

From 05-01-2022 To 05-31-2022

From 05-01-2022 To 05-31-2022							
District I	Fund	Account	Description	Year	Period Revenue		
		50-5045-27102	Interest Revenue	1994	\$0.02		
				1993	\$0.02		
		50-5045-27103	Refund Interest Revenue	2022	(\$0.98)		
				Fund Total:	\$2,963.46		
				District Total:	\$2,963.46		
				Totals by Year: 2022	(\$0.98)		
				2021	\$2,842.45		
				2020	\$45.00		
				2019	\$29.43		
				2018	\$43.56		
				2017	\$1.95		
				2016	\$0.59		
				2015	\$0.36		
				2014	\$0.24		
				2012	\$0.10		
				2011	\$0.11		
				2009	\$0.13		
				2008	\$0.04		
				2007	\$0.05		
				2006	\$0.03		
				2005	\$0.07		
				2004	\$0.03		
				2003	\$0.03		
				2002	\$0.03		
				2001	\$0.03		
				2000	(\$0.01)		
				1999	(\$0.05)		
				1998	\$0.03		
				1997	\$0.03		
				1996	\$0.12		
					*		

1995

1994

1993

\$0.03

\$0.03



LANE COUNTY

Fund Revenue Distribution For Period

District Fun	d Account	Description	Year	Period Revenue
CITY OF OAK	RIDGE			
50-5	050 CITY OF OAKRIDGE			
	50-5050-27101	Revenue	2021	\$18,266.83
			2020	\$300.37
			2019	\$185.41
			2018	\$256.41
			2017	\$10.70
			2016	\$3.06
			2015	\$1.83
			2014	\$1.29
			2013	\$0.04
			2012	\$0.49
			2011	\$0.56
			2010	\$0.04
			2009	\$0.62
			2008	\$0.25
			2007	\$0.21
			2006	\$0.12
			2005	\$0.22
			2004	\$0.12
			2003	\$0.11
			2002	\$0.14
			2001	\$0.14
			2000	(\$0.20)
			1999	(\$0.66)
			1998	\$0.13
			1997	\$0.12
			1996	\$0.56
			1995	\$0.14
			1994	\$0.12
		<u>-</u>	1993	\$0.13
	50-5050-27102	Interest Revenue	2021	\$56.89
			2020	\$31.01
			2019	\$30.91
			2018	\$61.22
			2017	\$3.58
			2016	\$1.17
			2015	\$0.85
			2014	\$0.67
			2013	\$0.04
			2012	\$0.36
			2011	\$0.42
			2010	\$0.04
			2009	\$0.57
			2008	\$0.26
			2007	\$0.23
			2006	\$0.14 \$0.20
			2005	\$0.29 \$0.45
			2004	\$0.15
			2003	\$0.16 \$0.18
			2002	\$0.18 \$0.31
			2001	\$0.21
			2000	\$0.11 \$0.10
			1999	\$0.10



LANE COUNTY

Fund Revenue Distribution For Period

From 05-01-2022 To 05-31-2022

COUNTY	From 05-01-2022 To 05-31-2022						
District	Fund	Account	Description	Year	Period Revenue		
		50-5050-27102	Interest Revenue	1998	\$0.22		
				1997	\$0.22		
				1996	\$1.04		
				1995	\$0.26		
				1994	\$0.25		
				1993	\$0.26		
		50-5050-27103	Refund Interest Revenue	2022	(\$7.05)		
				Fund Total:	\$19,214.06		
				District Total:	\$19,214.06		
				Totals by Year: 2022	(\$7.05)		
				2021	\$18,323.72		
				2020	\$331.38		
				2019	\$216.32		
				2018	\$317.63		
				2017	\$14.28		
				2016	\$4.23		
				2015	\$2.68		
				2014	\$1.96		
				2013	\$0.08		
				2012	\$0.85		
				2011	\$0.98		
				2010	\$0.08		
				2009	\$1.19		
				2008	\$0.51		
				2007	\$0.44		
				2006	\$0.26		
				2005	\$0.51		
				2004	\$0.27		
				2003	\$0.27		
				2002	\$0.32		
				2002	\$0.35		
				2000	(\$0.09)		
				1999	(\$0.56)		
				1998	\$0.35		
				1997	\$0.34		
				1996	\$1.60		
				1995	\$0.40		
				1994	\$0.37		

1993



LANE COUNTY

Fund Revenue Distribution For Period

District Fund	d Account	Description	Year	Period Revenue
CITY OF SPRI	INGFIELD			
50-5	055 CITY OF SPRINGFIELD			
	50-5055-27101	Revenue	2021	\$562,270.29
			2020	\$9,320.60
			2019	\$5,834.79
			2018	\$7,661.77
			2017	\$314.35
			2016	\$91.75
			2015	\$54.34
			2014	\$38.07
			2013	\$1.51
			2012	\$14.83
			2011	\$15.71
			2010	\$1.39
			2009	\$17.93
			2008	\$7.34
			2007	\$5.68
			2006	\$3.02
			2005	\$5.54
			2004	\$2.79
			2003	\$2.77
			2002	\$2.43
			2001	\$2.56
			2000	(\$3.42)
			1999	(\$11.94)
			1998	\$2.17
			1997	\$2.13
			1996	\$8.89
			1995	\$2.00
			1994	\$2.05
			1993	\$2.30
	50-5055-27102	Interest Revenue	2021	\$1,751.30
			2020	\$962.37
			2019	\$973.35
			2018	\$1,829.04
			2017	\$105.24
			2016	\$35.16
			2015	\$24.92
			2014	\$19.91
			2013	\$0.93
			2012	\$10.14
			2011	\$11.71
			2010	\$1.14
			2009	\$16.10
			2008	\$6.83
			2007	\$5.93
			2006	\$3.38
			2005	\$6.58
			2004	\$3.52
			2003	\$3.71
			2002	\$3.44
			2001	\$3.80
			2000	\$1.94
			1999	\$1.84



From 05-01-2022 To 05-31-2022

COUNTY	From 05-01-2022 To 05-31-2022						
District	Fund	Account	Description	Year	Period Revenue		
		50-5055-27102	Interest Revenue	1998	\$3.70		
				1997	\$3.79		
				1996	\$16.57		
				1995	\$3.85		
				1994	\$4.09		
				1993	\$4.77		
		50-5055-27103	Refund Interest Revenue	2022	(\$218.42)		
				Fund Total:	\$591,274.27		
				District Total:	\$591,274.27		
				Totals by Year: 2022	(\$218.42)		
				2021	\$564,021.59		
				2020	\$10,282.97		
				2019	\$6,808.14		
				2018	\$9,490.81		
				2017	\$419.59		
				2016	\$126.91		
				2015	\$79.26		
				2014	\$57.98		
				2013	\$2.44		
				2012	\$24.97		
				2011	\$27.42		
				2010	\$2.53		
				2009	\$34.03		
				2008	\$14.17		
				2007	\$11.61		
				2006	\$6.40		
				2005	\$12.12		
				2004	\$6.31		
				2003	\$6.48		
				2002	\$5.87		
				2001	\$6.36		
				2000	(\$1.48)		
				1999	(\$10.10)		
				1998	\$5.87		
				1997	\$5.92		
				1996	\$25.46		
				1995	\$5.85		
				1994	\$6.14		
				4000	φσ.1-τ ¢σ.0-τ		

1993

\$7.07



LANE COUNTY

Fund Revenue Distribution For Period

District Fund	Account	Description	Year	Period Revenue
CITY OF VENETA	4			
50-5060	CITY OF VENETA			
	50-5060-27101	Revenue	2021	\$28,365.67
			2020	\$458.00
			2019	\$279.21
			2018	\$390.70
			2017	\$16.52
			2016	\$4.62
			2015	\$2.77
			2014	\$1.79
			2013	\$0.08
			2012	\$0.73
			2011	\$0.79
			2010	\$0.07
			2009	\$0.83
			2008	\$0.34
			2007	\$0.29
			2006	\$0.15
			2005	\$0.25
			2004	\$0.11
			2003	\$0.10
			2002	\$0.11
			2001	\$0.11
			2000	(\$0.16
			1999	(\$0.52
			1998	\$0.10
			1997	\$0.09
			1996	\$0.43
			1995	\$0.11
			1994	\$0.12
			1993	\$0.12
	50-5060-27102	Interest Revenue	2021	\$88.34
			2020	\$47.30
			2019	\$46.58
			2018	\$93.25
			2017	\$5.52
			2016	\$1.76
			2015	\$1.26
			2014	\$0.94
			2013	\$0.04
			2012	\$0.49
			2011	\$0.60
			2010	\$0.06
			2009	\$0.73
			2008	\$0.32
			2007	\$0.30
			2006	\$0.16
			2005	\$0.30
			2004	\$0.15
			2003	\$0.14
			2002	\$0.15
			2001 2000	\$0.17 \$0.08
			2000	ፈሀ ሀል
			1999	\$0.08



LANE COUNTY

Fund Revenue Distribution For Period

From 05-01-2022 To 05-31-2022

	District Fu	und Accou	unt	Description		Year	Period Revenue
\$0.16 1996 \$0.79 \$0.22 1994 \$0.23 1994 \$0.23 1994 \$0.23 1994 \$0.23 1994 \$0.23 1994 \$0.23 1994 \$0.23 1994 \$0.23 1994 \$0.23 \$0.24 1995 \$0.25 1994 \$0.23 \$0.24 \$0.25 \$0		50-506	60-27102	Interest Revenue		1998	\$0.16
\$ \$0.22 1994 \$0.23 \$0.24 \$0.24 \$0.25						1997	
1994 \$0.23 \$0.24 \$0.24 \$0.25 \$0.5060-27103 Refund Interest Revenue 2022 \$10.79 \$2.9803.26 \$2.9803.26 \$2.9803.26 \$2.9803.26 \$2.9803.26 \$2.9803.26 \$2.9803.26 \$2.9803.26 \$2.9803.26 \$2.9803.26 \$2.9803.26 \$2.9803.26 \$2.9803.26 \$2.9803.26 \$2.9803.26 \$2.9803.26 \$2.9803.26 \$2.021 \$2.88.454.01 \$2.020 \$2.88.454.01 \$2.019 \$3.25.79 \$2.018 \$3.83.95 \$2.019 \$3.25.79 \$2.018 \$3.83.95 \$2.019 \$3.25.79 \$2.018 \$3.83.95 \$2.016 \$3.03.35 \$3.024 \$3.02.35							
So-5060-27103 Refund Interest Revenue Substitution Substit							
So-5060-27103 Refund Interest Revenue So-5060-27103 Refund Interest Revenue So-5060-27103 So-5060-							
Fund Total: \$29,803.26 District Total: \$29,803.26 Totals by Year: 2022 (\$10,79) 2021 \$28,454.01 2020 \$505.30 2019 \$325.79 2018 \$483.95 2017 \$22.04 2016 \$6.38 2015 \$4.03 2014 \$2.73 2013 \$0.12 2014 \$2.73 2015 \$1.29 2011 \$1.39 2010 \$0.13 2010 \$0.13 2010 \$0.13 2010 \$0.13 2000 \$1.56 2000 \$0.55 2004 \$0.26 2007 \$0.59 2006 \$0.31 2007 \$0.59 2006 \$0.31 2007 \$0.59 2006 \$0.31 2007 \$0.59 2006 \$0.31 2007 \$0.59 2006 \$0.51 2007 \$0.59 2006 \$0.51 2007 \$0.59 2008 \$0.66 2009 \$0.60 2009 \$0.60 2009 \$0.26 2000 \$0.26 2001 \$0.28 2002 \$0.26 2001 \$0.28 2002 \$0.26 2003 \$0.24 2006 \$0.08 1999 \$0.24 1998 \$0.26 1997 \$0.25 1996 \$1.22 1996 \$1.22 1996 \$1.22 1997 \$0.25 1996 \$1.22 1997 \$0.25 1996 \$1.22 1997 \$0.25 1996 \$1.22 1997 \$0.25 1996 \$1.22 1997 \$0.25 1996 \$1.22 1997 \$0.25 1996 \$1.22 1997 \$0.25 1998 \$0.26 1997 \$0.25 1998 \$0.26 1997 \$0.25 1998 \$0.26 1999 \$0.26 1997 \$0.25 1996 \$1.22 1997 \$0.25 1998 \$0.26 1997 \$0.25 1998 \$0.26 1997 \$0.25 1998 \$0.26 1997 \$0.25 1998 \$0.26 1997 \$0.25 1998 \$0.26 1997 \$0.25 1998 \$0.26 1997 \$0.25 1998 \$0.26 1997 \$0.25 1998 \$0.26 1997 \$0.25 1998 \$0.26 1997 \$0.25 1998 \$0.26 1997 \$0.25 1998 \$0.26 1997 \$0.25 1998 \$0.26 1997 \$0.25 1998 \$0.26 1997 \$0.25 1998 \$0.26 1997 \$0.25 1998 \$0.26 1997 \$0.25 1998 \$0.26 1998							
District Total: \$29,803.26 Totals by Year: 2022 (\$10,79) 2021 \$22,454.01 2020 \$505.30 2019 \$325.79 2018 \$483.95 2017 \$22.04 2016 \$6.38 2015 \$4.03 2014 \$2.73 2013 \$0.12 2012 \$1.22 2011 \$1.39 2010 \$0.13 2010 \$0.13 2009 \$1.56 2008 \$0.66 2007 \$0.59 2006 \$0.31 2005 \$0.55 2004 \$0.26 2007 \$0.29 2008 \$0.44 2002 \$0.26 2001 \$0.28 2002 \$0.26 2004 \$0.28 2005 \$0.55 2006 \$0.31 2007 \$0.99 30.24 30.26 30.26 30.27 30.28 30.26 30.26 30.26 30.27 30.28 30.26 30.26 30.27 30.28 30.26 30.26 30.27 30.28 30.26 30.27 30.28 30.26 30.27 30.28 30.26 30.27 30.28 30.26 30.27 30.28 30.26 30.27 30.28 30.26 30.27 30.28 30.26 30.27 30.28 30.26 30.27 30.28 30.26 30.27 30.28 30.26 30.27 30.27 30.28 30.26 30.27 30.27 30.28 30.27 30.28 30.26 30.27 30.27 30.28 30.27 30.28 30.28 30.29 30.29 30.29 30.20		50-50	60-27103	Refund Interest Revenue		2022	(\$10.79)
Totals by Year: 2022 (\$10.79) 2021 \$28.454.01 2020 \$505.30 2019 \$325.79 2018 \$483.95 2017 \$22.04 2016 \$6.38 2015 \$4.03 2014 \$2.73 2013 \$0.12 \$1.22 2011 \$1.39 \$0.12 2010 \$0.13 \$0.13 2009 \$1.56 \$0.08 2007 \$0.59 \$0.55 2004 \$0.26 \$0.31 2005 \$0.55 \$0.55 2004 \$0.26 \$0.26 2001 \$0.28 \$0.60 2002 \$0.26 \$0.26 2001 \$0.28 \$0.06 2002 \$0.26 \$0.24 2003 \$0.24 \$0.26 2001 \$0.28 \$0.06 1999 \$0.44 \$0.26 1997 \$0.25 \$0.26 1996 \$1.22 \$0.26					Fund	l Total:	\$29,803.26
2021 \$28,454.01 2020 \$505.30 2019 \$325.79 2018 \$483.95 2017 \$22.04 2016 \$6.38 2015 \$4.03 2014 \$2.73 2013 \$0.12 2012 \$1.22 2011 \$1.39 2010 \$0.13 2009 \$1.56 2008 \$0.66 2007 \$0.59 2006 \$0.31 2005 \$0.55 2004 \$0.26 2007 \$0.26 2001 \$0.28 2002 \$0.26 2003 \$0.24 2002 \$0.26 2001 \$0.28 2000 \$0.30 1999 \$0.44 1998 \$0.26 1999 \$0.44 1998 \$0.26 1999 \$0.44 1998 \$0.26 1999 \$0.44 1998 \$0.26 1999 \$0.44 1998 \$0.26 1999 \$0.44 1998 \$0.26 1999 \$0.44 1998 \$0.26 1999 \$0.44 1998 \$0.26 1999 \$0.44 1998 \$0.26 1999 \$0.44 1998 \$0.26 1999 \$0.44 1998 \$0.26 1999 \$0.44 1998 \$0.26 1999 \$0.44 1998 \$0.26 1999 \$0.44 1998 \$0.26 1999 \$0.44 1998 \$0.26 1999 \$0.44 1998 \$0.26 1999 \$0.44 1998 \$0.26 1999 \$0.44 1998 \$0.26 1999 \$0.25 1996 \$1.22 1996 \$1.22 1996 \$1.22 1996 \$1.22 1997 \$0.33					District	Total:	\$29,803.26
2021 \$28,454.01 2020 \$505.30 2019 \$325.79 2018 \$483.95 2017 \$22.04 2016 \$6.38 2015 \$4.03 2014 \$2.73 2013 \$0.12 2012 \$1.22 2011 \$1.39 2010 \$0.13 2009 \$1.56 2008 \$0.66 2007 \$0.59 2006 \$0.31 2005 \$0.55 2004 \$0.26 2007 \$0.26 2001 \$0.28 2002 \$0.26 2003 \$0.24 2002 \$0.26 2001 \$0.28 2000 \$0.30 1999 \$0.44 1998 \$0.26 1999 \$0.44 1998 \$0.26 1999 \$0.44 1998 \$0.26 1999 \$0.44 1998 \$0.26 1999 \$0.44 1998 \$0.26 1999 \$0.44 1998 \$0.26 1999 \$0.44 1998 \$0.26 1999 \$0.44 1998 \$0.26 1999 \$0.44 1998 \$0.26 1999 \$0.44 1998 \$0.26 1999 \$0.44 1998 \$0.26 1999 \$0.44 1998 \$0.26 1999 \$0.44 1998 \$0.26 1999 \$0.44 1998 \$0.26 1999 \$0.44 1998 \$0.26 1999 \$0.44 1998 \$0.26 1999 \$0.44 1998 \$0.26 1999 \$0.44 1998 \$0.26 1999 \$0.25 1996 \$1.22 1996 \$1.22 1996 \$1.22 1996 \$1.22 1997 \$0.33					Totals by Year:	2022	(\$10.79)
2020 \$505.30							
2019 \$325.79							
2018 \$483.95 2017 \$22.04 2016 \$6.38 2015 \$4.03 2014 \$2.73 2013 \$0.12 2012 \$1.22 2011 \$1.39 2010 \$0.13 2009 \$1.56 2008 \$0.66 2007 \$0.59 2006 \$0.31 2005 \$0.55 2004 \$0.26 2007 \$0.26 2008 \$0.40 1999 \$0.44 1998 \$0.26 1997 \$0.25 1996 \$1.22 1996 \$1.22 1996 \$1.22 1996 \$1.22 1996 \$1.22 1996 \$1.22 1996 \$1.22 1996 \$1.22 1996 \$1.22 1996 \$1.22 1996 \$1.22 1996 \$1.22 1996 \$1.22 1996 \$1.22 1996 \$1.22 1996 \$1.22 1996 \$1.22 1997 \$0.33 \$0.34 \$0.36 \$0.36 \$0.36 \$0.37 \$0.28 \$0.26							
2017 \$22.04							
2015 \$4.03 2014 \$2.73 2013 \$0.12 2012 \$1.22 2011 \$1.39 2010 \$0.13 2009 \$1.56 2008 \$0.66 2007 \$0.59 2006 \$0.31 2005 \$0.55 2004 \$0.26 2003 \$0.24 2002 \$0.26 2001 \$0.28 2000 \$80.08) 1999 \$0.26 1997 \$0.25 1996 \$1.22 1995 \$0.33						2017	
2015 \$4.03 2014 \$2.73 2013 \$0.12 2012 \$1.22 2011 \$1.39 2010 \$0.13 2009 \$1.56 2008 \$0.66 2007 \$0.59 2006 \$0.31 2005 \$0.55 2004 \$0.26 2003 \$0.24 2002 \$0.26 2001 \$0.28 2000 \$80.08) 1999 \$0.26 1997 \$0.25 1996 \$1.22 1995 \$0.33						2016	\$6.38
2014 \$2.73 2013 \$0.12 2012 \$1.22 2011 \$1.39 2010 \$0.13 2009 \$1.56 2008 \$0.66 2007 \$0.59 2006 \$0.31 2005 \$0.55 2004 \$0.26 2003 \$0.24 2002 \$0.26 2001 \$0.28 2006 \$0.39 1999 \$0.44 1998 \$0.26 1997 \$0.25 1996 \$1.22 1995 \$0.33							
2012 \$1.22 2011 \$1.39 2010 \$0.13 2009 \$1.56 2008 \$0.66 2007 \$0.59 2006 \$0.31 2005 \$0.55 2004 \$0.26 2003 \$0.24 2002 \$0.26 2001 \$0.28 2000 \$0.08) 1999 \$0.44) 1998 \$0.26 1997 \$0.25 1996 \$1.22 1996 \$1.22						2014	
2012 \$1.22 2011 \$1.39 2010 \$0.13 2009 \$1.56 2008 \$0.66 2007 \$0.59 2006 \$0.31 2005 \$0.55 2004 \$0.26 2003 \$0.24 2002 \$0.26 2001 \$0.28 2000 \$0.08) 1999 \$0.44) 1998 \$0.26 1997 \$0.25 1996 \$1.22 1996 \$1.22						2013	\$0.12
2011 \$1.39 2010 \$0.13 2009 \$1.56 2008 \$0.66 2007 \$0.59 2006 \$0.31 2005 \$0.55 2004 \$0.26 2003 \$0.24 2002 \$0.26 2001 \$0.28 2000 \$(\$0.08) 1999 \$(\$0.44) 1998 \$0.26 1997 \$0.25 1996 \$1.22 1995 \$0.33						2012	
2010 \$0.13 2009 \$1.56 2008 \$0.66 2007 \$0.59 2006 \$0.31 2005 \$0.55 2004 \$0.26 2003 \$0.24 2002 \$0.26 2001 \$0.28 2000 (\$0.08) 1999 (\$0.44) 1998 \$0.26 1997 \$0.25 1996 \$1.22 1995 \$0.33						2011	\$1.39
2008 \$0.66 2007 \$0.59 2006 \$0.31 2005 \$0.55 2004 \$0.26 \$0.26 \$0.26 \$0.26 \$0.26 \$0.26 \$0.26 \$0.26 \$0.26 \$0.26 \$0.28 \$0.26 \$0.28 \$0.26 \$0.26 \$0.26 \$0.26 \$0.26 \$0.26 \$0.26 \$0.26 \$0.26 \$0.26 \$0.26 \$0.25 \$						2010	\$0.13
2008 \$0.66 2007 \$0.59 2006 \$0.31 2005 \$0.55 2004 \$0.26 \$0.24 2003 \$0.24 2002 \$0.26 2001 \$0.28 2001 \$0.28 2000 \$0.08) \$1.99 \$0.44 1998 \$0.26 1997 \$0.25 1996 \$1.22 1995 \$0.33						2009	\$1.56
2006 \$0.31 2005 \$0.55 2004 \$0.26 2003 \$0.24 2002 \$0.26 2001 \$0.28 2000 (\$0.08) 1999 (\$0.44) 1998 \$0.26 1997 \$0.25 1996 \$1.22 1995 \$0.33						2008	\$0.66
2005 \$0.55 2004 \$0.26 2003 \$0.24 2002 \$0.26 2001 \$0.28 2000 (\$0.08) 1999 (\$0.44) 1998 \$0.26 1997 \$0.25 1996 \$1.22 1995 \$0.33						2007	\$0.59
2005 \$0.55 2004 \$0.26 2003 \$0.24 2002 \$0.26 2001 \$0.28 2000 (\$0.08) 1999 (\$0.44) 1998 \$0.26 1997 \$0.25 1996 \$1.22 1995 \$0.33						2006	\$0.31
2004 \$0.26 2003 \$0.24 2002 \$0.26 2001 \$0.28 2000 (\$0.08) 1999 (\$0.44) 1998 \$0.26 1997 \$0.25 1996 \$1.22 1995 \$0.33							
2002 \$0.26 2001 \$0.28 2000 (\$0.08) 1999 (\$0.44) 1998 \$0.26 1997 \$0.25 1996 \$1.22 1995 \$0.33						2004	
2002 \$0.26 2001 \$0.28 2000 (\$0.08) 1999 (\$0.44) 1998 \$0.26 1997 \$0.25 1996 \$1.22 1995 \$0.33						2003	\$0.24
2001 \$0.28 2000 (\$0.08) 1999 (\$0.44) 1998 \$0.26 1997 \$0.25 1996 \$1.22 1995 \$0.33						2002	
2000 (\$0.08) 1999 (\$0.44) 1998 \$0.26 1997 \$0.25 1996 \$1.22 1995 \$0.33							
1999 (\$0.44) 1998 \$0.26 1997 \$0.25 1996 \$1.22 1995 \$0.33							(\$0.08)
1998 \$0.26 1997 \$0.25 1996 \$1.22 1995 \$0.33							(\$0.44)
1997 \$0.25 1996 \$1.22 1995 \$0.33							
1996 \$1.22 1995 \$0.33							
1995 \$0.33							

1993



LANE COUNTY

Fund Revenue Distribution For Period

District Fund	Account	Description	Year	Period Revenue
CITY OF WESTFI	R			
50-5065				
	50-5065-27101	Revenue	2021	\$2,175.72
			2020	\$36.12
			2019	\$22.28
			2018	\$30.99
			2017	\$1.31
			2016	\$0.39
			2015	\$0.23
			2014	\$0.14
			2012	\$0.05
			2011	\$0.05
			2009	\$0.06
			2008	\$0.02
			2007	\$0.02
			2006	\$0.01
			2005	\$0.03
			2004	\$0.01
			2003	\$0.01
			2002	\$0.01
			2001	\$0.01
			2000	(\$0.03
			1999	(\$0.06
			1998	\$0.01
			1997	\$0.01
			1996	\$0.05
			1995	\$0.01
			1994	\$0.01
	50 5005 07400	Internal December	1993	\$0.01
	50-5065-27102	Interest Revenue	2021	\$6.77
			2020	\$3.73
			2019	\$3.73
			2018	\$7.40 \$0.44
			2017	\$0.44 \$0.15
			2016	\$0.10
			2015 2014	\$0.08
			2014	\$0.03 \$0.03
			2012	\$0.04
			2009	\$0.06
			2008	\$0.02
			2007	\$0.02
			2006	\$0.02
			2005	\$0.04
			2004	\$0.02
			2003	\$0.02
			2002	\$0.02
			2001	\$0.02
			2000	\$0.01
			1999	\$0.01
			1998	\$0.02
			1997	\$0.02
			1996	\$0.10



LANE COUNTY

Fund Revenue Distribution For Period

From 05-01-2022 To 05-31-2022					
District	Fund	Account	Description	Year	Period Revenue
		50-5065-27102	Interest Revenue	1994	\$0.02
				1993	\$0.02
		50-5065-27103	Refund Interest Revenue	2022	(\$0.85)
				Fund Total:	\$2,289.55
				District Total:	\$2,289.55
				Totals by Year: 2022	(\$0.85)
				2021	\$2,182.49
				2020	\$39.85
				2019	\$26.01
				2018	\$38.39
				2017	\$1.75
				2016	\$0.54
				2015	\$0.33
				2014	\$0.22
				2012	\$0.08
				2011	\$0.09
				2009	\$0.12
				2008	\$0.04
				2007	\$0.04
				2006	\$0.03
				2005	\$0.07
				2004	\$0.03
				2003	\$0.03
				2002	\$0.03
				2001	\$0.03
				2000	(\$0.02)
				1999	(\$0.05)
				1998	\$0.03
				1997	\$0.03
				1996	\$0.15

1995

1994

1993

\$0.03

\$0.03



Fund Revenue Distribution For Period

District Fund	I Account	Description	Year	Period Revenue
DO NOT USE -	· SEE CIFLO			
50-50	042 CITY OF FLORENCE - LOCAL OPTIO	N .		
	50-5042-27101	Revenue	1998	\$0.02
	50-5042-27102	Interest Revenue	1998	\$0.04
		Fu	nd Total:	\$0.06
		Distr	ict Total:	\$0.06
		Totals by Year	1998	\$0.06



LANE COUNTY

Fund Revenue Distribution For Period

District	Fund	Account	Description	Year	Period Revenue
EUG TA	X 13				
	50-5036	EUG TAX 13			
		50-5036-27101	Revenue	1996	\$0.01
		50-5036-27102	Interest Revenue	1997	\$0.01
				1996	\$0.03
				1995	\$0.01
				1994	\$0.01
				1993	\$0.01
				Fund Total:	\$0.08
			τ	District Total:	\$0.08
			Totals by	Year: 1997	\$0.01
				1996	\$0.04
				1995	\$0.01
				1994	\$0.01
				1993	\$0.01



Fund Revenue Distribution For Period

District Fund Account	Description	Year	Period Revenue
EUG93-06TD			
50-5039 EUG93-06TD			
50-5039-27102	Interest Revenue	1996	\$0.01
		Fund Total:	\$0.01
		District Total:	\$0.01
		Totals by Year: 1996	\$0.01



Fund Revenue Distribution For Period

District Fund Account	Description	Year	Period Revenue
EUG97-05TD			
50-5041 EUG97-05TD			
50-5041-27102	Interest Revenue	1996	\$0.01
		Fund Total:	\$0.01
		District Total:	\$0.01
		Totals by Year: 1996	\$0.01



Fund Revenue Distribution For Period

District Fund Account	Description	Year	Period Revenue
EUGENE 10			
50-5037 EUGENE 10 - GENERAL FUND			
50-5037-27101	Revenue	1996	\$0.01
50-5037-27102	Interest Revenue	1996	\$0.01
		Fund Total:	\$0.02
		District Total:	\$0.02
		Totals by Year: 1996	\$0.02



Fund Revenue Distribution For Period

District	Fund	Account	Description	Year	Period Revenue
EUGENE	E TD93-0	6			
	50-5038	B EUGENE TD93-06			
		50-5038-27101	Revenue	1997	\$0.01
				1996	\$0.04
				1995	\$0.01
				1994	\$0.01
		50-5038-27102	Interest Revenue	1997	\$0.02
			1996	\$0.07	
			1995	\$0.02	
				1994	\$0.01
				Fund Total:	\$0.19
				District Total:	\$0.19
				Totals by Year: 1997	\$0.03
				1996	\$0.11
				1995	\$0.03
				1994	\$0.02



LANE COUNTY

Fund Revenue Distribution For Period

District Fund Account	Description	Year	Period Revenue
BAILEY SPENCER RURAL FIRE PRO	TECTION DIS		
60-6004 BAILEY SPENCE	R RFPD		
60-6004-27101	Revenue	2021	\$2,369.36
		2020	\$39.13
		2019	\$24.19
		2018	\$34.04
		2017	\$1.41
		2016	\$0.40
		2015	\$0.23
		2014	\$0.15
		2012	\$0.05
		2011	\$0.06
		2009	\$0.06
		2008	\$0.02
		2007	\$0.02
		2006	\$0.01
		2005	\$0.03
		2004	\$0.01
		2003	\$0.01
		2002	\$0.01
		2001	\$0.01
		2000	(\$0.03)
		1999	(\$0.07)
		1998	\$0.01
		1997	\$0.01
		1996	\$0.05
		1995	\$0.01
		1994	\$0.01
	<u>-</u>	1993	\$0.01
60-6004-27102	Interest Revenue	2021	\$7.36
		2020	\$4.07
		2019	\$4.05
		2018	\$8.12
		2017	\$0.47
		2016	\$0.15
		2015	\$0.10
		2014	\$0.08
		2012	\$0.03
		2011	\$0.04
		2009	\$0.06
		2008	\$0.02
		2007 2006	\$0.03 \$0.02
		2005 2004	\$0.04 \$0.02
		2004	\$0.02 \$0.02
		2003	\$0.02 \$0.02
		2002	\$0.02 \$0.02
		2000	\$0.02 \$0.01
		1999	\$0.01
		1998	\$0.01
		1997	\$0.02
		1996	\$0.09



LANE COUNTY

Fund Revenue Distribution For Period

From 05-01-2022 To 05-31-2022				
District Fund	I Account	Description	Year	Period Revenue
	60-6004-27102	Interest Revenue	1994	\$0.03
			1993	\$0.03
	60-6004-27103	Refund Interest Revenue	2022	(\$0.92)
			Fund Total:	\$2,493.23
			District Total:	\$2,493.23
			Totals by Year: 2022	(\$0.92)
			2021	\$2,376.72
			2020	\$43.20
			2019	\$28.24
			2018	\$42.16
			2017	\$1.88
			2016	\$0.55
			2015	\$0.33
			2014	\$0.23
			2012	\$0.08
			2011	\$0.10
			2009	\$0.12
			2008	\$0.04
			2007	\$0.05
			2006	\$0.03
			2005	\$0.07
			2004	\$0.03
			2003	\$0.03
			2002	\$0.03
			2001	\$0.03
			2000	(\$0.02)
			1999	(\$0.06)
			1998	\$0.03
			1997	\$0.03
			1996	\$0.14

1995

1994

1993

\$0.03

\$0.04



LANE COUNTY

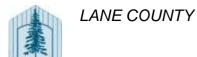
Fund Revenue Distribution For Period

District Fund	Account	Description	Year	Period Revenue
COBURG RURA	AL FIRE PROTECTION DISTRICT			
60-600	08 COBURG RFPD			
	60-6008-27101	Revenue	2021	\$11,541.46
			2020	\$189.96
			2019	\$114.37
			2018	\$153.86
			2017	\$5.33
			2016	\$1.52
			2015	\$0.90
			2014	\$0.56
			2013	\$0.03
			2012	\$0.24
			2011	\$0.25
			2010	\$0.03
			2009	\$0.29
			2008	\$0.13
			2007	\$0.11
			2006	\$0.06
			2005	\$0.10
			2004	\$0.06
			2003	\$0.06
			2002	\$0.06
			2001	\$0.06
			2000	(\$0.08)
			1999	(\$0.27)
			1998	\$0.04
			1997	\$0.04
			1996	\$0.17
			1995	\$0.04
			1994	\$0.02
			1993	\$0.03
	60-6008-27102	Interest Revenue	2021	\$35.92
			2020	\$19.62
			2019	\$19.08
			2018	\$36.74
			2017	\$1.77
			2016	\$0.58
			2015	\$0.41
			2014	\$0.29
			2012	\$0.13
			2011	\$0.16
			2010	\$0.02
			2009	\$0.26
			2008	\$0.12
			2007	\$0.11
			2006	\$0.06
			2005	\$0.13
			2004	\$0.07 \$0.07
			2003	\$0.07
			2002	\$0.08
			2001	\$0.08
			2000	\$0.05
			1999	\$0.04
			1998	\$0.07



Fund Revenue Distribution For Period

	Description	Year	Period Revenue
60-6008-27102	Interest Revenue	1997	\$0.08
		1996	\$0.31
		1995	\$0.08
		1994	\$0.04
		1993	\$0.07
60-6008-27103	Refund Interest Revenue	2022	(\$4.46)
		Fund Total:	\$12,121.41
62-6008 COBURG RFPD - BOND			
62-6008-27101	Revenue	2017	\$0.69
		2016	\$0.17
		2015	\$0.10
		2014	\$0.08
		2012	\$0.03
		2011	\$0.04
		2009	\$0.05
		2008	\$0.02
		2007	\$0.02
		2006	\$0.01
		2005	\$0.04
		2004	\$0.02
		2003	\$0.02
		2000	(\$0.01)
		1999	(\$0.02)
		1996	\$0.01
62-6008-27102	Interest Revenue	2017	\$0.23
		2016	\$0.06
		2015	\$0.05
		2014	\$0.04
		2012	\$0.03
		2011	\$0.03
		2009	\$0.05
		2008	\$0.02
		2007	\$0.02
		2006	\$0.02
		2005	\$0.04
		2004	\$0.02
		2003	\$0.02
		2000	\$0.01
		1999	\$0.01
		1998	\$0.01
		1997	\$0.01
		1996	\$0.03
		1995	\$0.01
		1994 1993	\$0.01 \$0.01



Fund Revenue Distribution For Period

From 05-01-2022 To 05-31-2022

District Fund Account Description Year Period Revenue

District Total: \$12,123.41

Distric	t Total:	\$12,123.41
Totals by Year:	2022	(\$4.46)
	2021	\$11,577.38
	2020	\$209.58
	2019	\$133.45
	2018	\$190.60
	2017	\$8.02
	2016	\$2.33
	2015	\$1.46
	2014	\$0.97
	2013	\$0.03
	2012	\$0.43
	2011	\$0.48
	2010	\$0.05
	2009	\$0.65
	2008	\$0.29
	2007	\$0.26
	2006	\$0.15
	2005	\$0.31
	2004	\$0.17
	2003	\$0.17
	2002	\$0.14
	2001	\$0.14
	2000	(\$0.03)
	1999	(\$0.24)
	1998	\$0.12
	1997	\$0.13
	1996	\$0.52
	1995	\$0.13
	1994	\$0.07
	1993	\$0.11



Fund Revenue Distribution For Period

District	Fund	Account	Description		Year	Period Revenue
CRESW	ELL RUR	AL FIRE PROTECTION DISTRICT				
	60-6012	CRESWELL RFPD				
		60-6012-27101	Revenue		2002	\$0.06
					2001	\$0.06
					2000	(\$0.09)
					1999	(\$0.28)
					1998	\$0.05
					1997	\$0.05
					1996	\$0.09
					1995	\$0.02
					1994	\$0.05
					1993	\$0.05
		60-6012-27102	Interest Revenue		2002	\$0.09
					2001	\$0.09
					2000 1999	\$0.04 \$0.04
					1999	\$0.04 \$0.08
					1996	\$0.08
					1996	\$0.17
					1995	\$0.05
					1994	\$0.09
					1993	\$0.10
				Fun	d Total:	\$0.89
				run	u 10tai.	Ψ0.09
				Distric	t Total:	\$0.89
				Totals by Year:	2002	\$0.15
					2001	\$0.15
					2000	(\$0.05)
					1999	(\$0.24)
					1998	\$0.13
					1997	\$0.13
					1996	\$0.26
					1995	\$0.07
					1994	\$0.14
					1993	\$0.15



LANE COUNTY

Fund Revenue Distribution For Period

District Fund Account	Description	Year	Period Revenue
DEXTER RURAL FIRE PROTECTION DIS	TRICT		
60-6020 DEXTER RFPD			
60-6020-27101	Revenue	2021	\$6,101.95
		2020	\$100.67
		2019	\$61.00
		2018	\$85.13
		2017	\$3.63
		2016	\$1.02
		2015	\$0.61
		2014	\$0.39
		2012	\$0.13
		2011	\$0.21
		2010	\$0.02
		2009	\$0.24
		2008	\$0.11
		2007	\$0.08
		2006	\$0.03
		2005	\$0.05
		2004	\$0.03
		2003	\$0.03
		2002	\$0.02
		2001	\$0.03
		2000	(\$0.04)
		1999	(\$0.14)
		1998	\$0.03
		1997	\$0.02
		1996	\$0.12
		1995	\$0.02
		1994	\$0.02
		1993	\$0.02
60-6020-27102	Interest Revenue	2021	\$18.98
		2020	\$10.39
		2019	\$10.18
		2018	\$20.34
		2017	\$1.20
		2016	\$0.39
		2015	\$0.28
		2014	\$0.20
		2012	\$0.09
		2011 2010	\$0.14
		2010	\$0.01 \$0.21
		2009	\$0.09
		2008	\$0.09
		2007	\$0.09 \$0.04
		2005	\$0.04
		2003	\$0.04
		2004	\$0.04 \$0.04
		2003	\$0.04 \$0.04
		2002	\$0.04
		2000	\$0.04
		1999	\$0.03
		1998	\$0.02



LANE COUNTY

Fund Revenue Distribution For Period

From 05-01-2022 To 05-31-2022

istrict Fund	Account	Description	Year	Period Revenue
	60-6020-27102	Interest Revenue	1996	\$0.22
			1995	\$0.03
			1994	\$0.03
			1993	\$0.03
	60-6020-27103	Refund Interest Revenue	2022	(\$2.36
			Fund Total:	\$6,416.38
			District Total:	\$6,416.38
			Totals by Year: 2022	(\$2.36
			2021	\$6,120.93
			2020	\$111.06
			2019	\$71.18
			2018	\$105.47
			2017	\$4.83
			2016	\$1.4
			2015	\$0.8
			2014	\$0.5
			2012	\$0.2
			2011	\$0.3
			2010	\$0.0
			2009	\$0.4
			2008	\$0.2
			2007	\$0.1
			2006	\$0.0
			2005	\$0.1
			2004	\$0.0
			2003	\$0.0
			2002	\$0.0
			2001	\$0.0
			2000	(\$0.0
			1999	(\$0.1
			1998	\$0.0
			1997	\$0.0
			1996	\$0.3
			1995	\$0.0
			1994	\$0.0

1993



Fund Revenue Distribution For Period

District Fund	Account	Description	Year	Period Revenue
DO NOT USE - S	EE FDLAKRFPD			_
60-6086	LAKE CREEK RFPD - GAP BOND			
	60-6086-27102	Interest Revenue	1998	\$0.01
			Fund Total:	\$0.01
			District Total:	\$0.01
			Totals by Year: 1998	\$0.01



Fund Revenue Distribution For Period

District Fund	Account	Description	Year	Period Revenue
DO NOT USE - S	EE FDLOWRFPD			
60-608	7 LOWELL RFPD - GAP BOND			
	60-6087-27101	Revenue	1998	\$0.01
	60-6087-27102	Interest Revenue	1998	\$0.01
			Fund Total:	\$0.02
			District Total:	\$0.02
			Totals by Year: 1998	\$0.02



LANE COUNTY

Fund Revenue Distribution For Period

District Fund	Account	Description	Year	Period Revenue
EUGENE RUR	AL FIRE PROTECTION DISTRIC	Т1		
60-60	28 EUGENE RFPD 1			
	60-6028-27101	Revenue	2021	\$6,473.98
			2020	\$108.95
			2019	\$66.31
			2018	\$93.22
			2017	\$3.85
			2016	\$1.11
			2015	\$0.65
			2014	\$0.40
			2012	\$0.11
			2011	\$0.11
			2009	\$0.15
			2008	\$0.06
			2007	\$0.07
			2006	\$0.03
			2005	\$0.07
			2004	\$0.02
			2003	\$0.03
			2002	\$0.03
			2001	\$0.03
			2000	(\$0.06)
			1999	(\$0.19)
			1998	\$0.03
			1997	\$0.03
			1996	\$0.12
			1995	\$0.02
			1994	\$0.02
			1993	\$0.02
	60-6028-27102	Interest Revenue	2021	\$20.14
			2020	\$11.26
			2019	\$11.08
			2018	\$22.26
			2017	\$1.29
			2016	\$0.43
			2015	\$0.30
			2014	\$0.21
			2012	\$0.08
			2011	\$0.09
			2009	\$0.14
			2008	\$0.06
			2007	\$0.07
			2006	\$0.04
			2005	\$0.09
			2004	\$0.03
			2003	\$0.05
			2002	\$0.05
			2001	\$0.06
			2000	\$0.03
			1999	\$0.03
			1998	\$0.06
			1997	\$0.06
			1996	\$0.22
			1995	\$0.04



LANE COUNTY

Fund Revenue Distribution For Period

From 05-01-2022 To 05-31-2022					
District	Fund	Account	Description	Year	Period Revenue
		60-6028-27102	Interest Revenue	1994	\$0.04
				1993	\$0.04
		60-6028-27103	Refund Interest Revenue	2022	(\$2.54)
				Fund Total:	\$6,814.88
				District Total:	\$6,814.88
				Totals by Year: 2022	(\$2.54)
				2021	\$6,494.12
				2020	\$120.21
				2019	\$77.39
				2018	\$115.48
				2017	\$5.14
				2016	\$1.54
				2015	\$0.95
				2014	\$0.61
				2012	\$0.19
				2011	\$0.20
				2009	\$0.29
				2008	\$0.12
				2007	\$0.14
				2006	\$0.07
				2005	\$0.16
				2004	\$0.05
				2003	\$0.08
				2002	\$0.08
				2001	\$0.09
				2000	(\$0.03)
				1999	(\$0.16)
				1998	\$0.09
				1997	\$0.09
				1996	\$0.34

1995

1994

1993

\$0.06

\$0.06



LANE COUNTY

Fund Revenue Distribution For Period

District Fund	Account	Description	Year	Period Revenue
GOSHEN RURAL	FIRE PROTECTION DISTRICT			
60-6032	GOSHEN RFPD			
	60-6032-27101	Revenue	2021	\$9,107.13
			2020	\$150.50
			2019	\$115.90
			2018	\$162.44
			2017	\$6.82
			2016	\$1.97
			2015	\$1.17
			2014	\$0.78
			2013	\$0.04
			2012	\$0.31
			2011	\$0.25
			2010	\$0.03
			2009	\$0.29
			2008	\$0.12
			2007	\$0.11
			2006	\$0.06
			2005	\$0.10
			2004	\$0.05
			2003	\$0.05
			2002	\$0.06
			2001	\$0.06
			2000	(\$0.07)
			1999	(\$0.25)
			1998	\$0.05
			1997	\$0.04
			1996	\$0.20
			1995	\$0.05
			1994	\$0.05
			1993	\$0.05
	60-6032-27102	Interest Revenue	2021	\$28.36
			2020	\$15.58
			2019	\$19.33
			2018	\$38.78
			2017	\$2.29
			2016	\$0.76
			2015	\$0.53
			2014	\$0.39
			2012	\$0.22
			2011	\$0.16 \$0.03
			2010	\$0.02
			2009	\$0.26
			2008	\$0.11 \$0.11
			2007 2006	\$0.11 \$0.06
			2006	\$0.06 \$0.12
			2005	\$0.12 \$0.06
			2004	\$0.06
			2003	\$0.07
			2002	\$0.08 \$0.08
			2001	\$0.08
			1999	\$0.05 \$0.04
			1998	\$0.04
			1990	φυ.08



Fund Revenue Distribution For Period

From 05-01-2022 To 05-31-2022

District	Fund	Account	Description	Year	Period Revenue
		60-6032-27102	Interest Revenue	1997	\$0.08
				1996	\$0.37
				1995	\$0.10
				1994	\$0.10
				1993	\$0.11
		60-6032-27103	Refund Interest Revenue	2022	(\$3.53)
				Fund Total:	\$9,653.13
				District Total:	\$9,653.13
				Totals by Year: 2022	(\$3.53)
				2021	\$9,135.49
				2020	\$166.08
				2019	\$135.23
				2018	\$201.22
				2017	\$9.11
				2016	\$2.73
				2015	\$1.70
				2014	\$1.17
				2013	\$0.04
				2012	\$0.53
				2011	\$0.41
				2010	\$0.05
				2009	\$0.55
				2008	\$0.23
				2007	\$0.22
				2006	\$0.12
				2005	\$0.22
				2004	\$0.11
				2003	\$0.12
				2002	\$0.14
				2001	\$0.14
				2000	(\$0.02)
				1999	(\$0.02)
				1998	\$0.13
				1997	\$0.13
					\$0.12 \$0.57
				1996	
				1995	\$0.15
				1994	\$0.15

1993



Fund Revenue Distribution For Period

District	Fund	Account	Description	Year	Period Revenue
HAZELD	ELL RU	RAL FIRE PROTECTION DISTRICT			
	60-6034	HAZELDELL RFPD			
		60-6034-27101	Revenue	2021	\$2,719.35
				2020	\$44.75
				2019	\$27.15
				2018	\$38.11
				2017	\$1.59
				2016	\$0.45
				2015	\$0.27
				2014	\$0.11
				2012	\$0.07
				2011	\$0.07
				2009	\$0.08
				2008	\$0.03
				2007	\$0.03
				2006	\$0.02
				2005	\$0.04
				2004	\$0.01
				2003	\$0.01
		60-6034-27102	Interest Revenue	2021	\$8.44
				2020	\$4.61
				2019	\$4.52
				2018	\$9.09
				2017	\$0.53
				2016	\$0.17
				2015	\$0.13
				2014	\$0.06
				2012	\$0.04
				2011	\$0.05
				2009	\$0.07
				2008	\$0.03
				2007	\$0.03
				2006	\$0.02
				2005	\$0.04
				2004	\$0.02
				2003	\$0.02
		60-6034-27103	Refund Interest Revenue	2022	(\$1.05)
				Fund Total:	\$2,858.96



Fund Revenue Distribution For Period

From 05-01-2022 To 05-31-2022

District Fund Description Year **Period Revenue** Account **District Total:** \$2,858.96 Totals by Year: 2022 (\$1.05)2021 \$2,727.79 2020 \$49.36 2019 \$31.67 2018 \$47.20 2017 \$2.12 2016 \$0.62 2015 \$0.40 2014 \$0.17 2012 \$0.11 2011 \$0.12 2009 \$0.15 2008 \$0.06 2007 \$0.06 2006 \$0.04

2005

2004

2003

\$0.08

\$0.03



LANE COUNTY

Fund Revenue Distribution For Period

District Fund	Account	Description	Year	Period Revenue
	Y RURAL FIRE PROTECTION DIS	вт		
60-603				
	60-6036-27101	Revenue	2021	\$23,348.65
			2020	\$378.53
			2019	\$233.00
			2018	\$319.06
			2017	\$13.13
			2016	\$3.72
			2015	\$2.25
			2014	\$1.80
			2013	\$0.08
			2012	\$0.73
			2011	\$0.52
			2010	\$0.04
			2009	\$0.61
			2008	\$0.25
			2007	\$0.25
			2006	\$0.13
			2005 2004	\$0.26 \$0.08
			2004	\$0.08
			2003	\$0.08
			2002	\$0.05
			2000	(\$0.06
			1999	(\$0.22
			1998	\$0.04
			1997	\$0.04
			1996	\$0.16
			1995	\$0.04
			1994	\$0.04
			1993	\$0.04
	60-6036-27102	Interest Revenue	2021	\$72.69
			2020	\$39.10
			2019	\$38.86
			2018	\$76.18
			2017	\$4.39
			2016	\$1.43
			2015	\$1.03
			2014	\$0.94
			2013	\$0.04
			2012	\$0.49
			2011	\$0.40
			2010	\$0.04
			2009	\$0.55
			2008	\$0.26
			2007	\$0.26
			2006	\$0.15
			2005	\$0.30
			2004	\$0.10
			2003	\$0.10
			2002	\$0.12
			2001	\$0.07
			2000	\$0.03
			1999	\$0.03



LANE COUNTY

Fund Revenue Distribution For Period

From 05-01-2022 To 05-31-2022

COUNTY			From 05-01-2022 To 05-31-2022		
District	Fund	Account	Description	Year	Period Revenue
		60-6036-27102	Interest Revenue	1998	\$0.07
				1997	\$0.07
				1996	\$0.30
				1995	\$0.08
				1994	\$0.08
				1993	\$0.09
		60-6036-27103	Refund Interest Revenue	2022	(\$8.91)
				Fund Total:	\$24,532.72
				District Total:	\$24,532.72
				Totals by Year: 2022	(\$8.91)
				2021	\$23,421.34
				2020	\$417.63
				2019	\$271.86
				2018	\$395.24
				2017	\$17.52
				2016	\$5.15
				2015	\$3.28
				2014	\$2.74
				2013	\$0.12
				2012	\$1.22
				2011	\$0.92
				2010	\$0.08
				2009	\$1.16
				2008	\$0.51
				2007	\$0.51
				2006	\$0.28
				2005	\$0.56
				2004	\$0.18
				2003	\$0.18
				2002	\$0.20
				2002	\$0.12
				2000	(\$0.03)
				1999	(\$0.19)
				1998	\$0.11
				1997	\$0.11
				1996	\$0.46
				1995	\$0.12
				1994	\$0.12

1993



LANE COUNTY

Fund Revenue Distribution For Period

District Fund	I Account	Description	Year	Period Revenue
LAKE CREEK	RURAL FIRE PROTECTION DIS	т		
60-60	39 LAKE CREEK RFPD			
	60-6039-27101	Revenue	2021	\$2,029.44
			2020	\$33.14
			2019	\$20.34
			2018	\$28.27
			2017	\$1.21
			2016	\$0.35
			2015	\$0.21
			2014	\$0.13
			2012	\$0.05
			2011	\$0.05
			2009	\$0.06
			2008	\$0.02
			2007	\$0.02
			2006	\$0.01
			2005	\$0.03
			2004	\$0.01
			2003	\$0.01
			2002	\$0.01
			2001	\$0.01
			2000	(\$0.02)
			1999	(\$0.06)
			1998	\$0.01
			1997	\$0.01
			1996	\$0.05
			1995	\$0.01
			1994	\$0.01
			1993	\$0.01
	60-6039-27102	Interest Revenue	2021	\$6.28
			2020	\$3.43
			2019	\$3.41
			2018	\$6.77
			2017	\$0.41
			2016	\$0.13
			2015	\$0.09
			2014	\$0.07
			2012	\$0.03
			2011	\$0.03
			2009	\$0.05
			2008	\$0.02
			2007	\$0.02
			2006	\$0.01
			2005	\$0.04
			2004	\$0.02
			2003	\$0.02
			2002	\$0.02
			2001	\$0.02
			2000	\$0.01
			1999	\$0.01
			1998	\$0.01 \$0.03
			1997	\$0.02
			1996	\$0.09
			1995	\$0.02



LANE COUNTY

Fund Revenue Distribution For Period

From 05-01-2022 To 05-31-2022

From 05-01-2022 To 05-31-2022					
District	Fund	Account	Description	Year	Period Revenue
		60-6039-27102	Interest Revenue	1994	\$0.01
				1993	\$0.01
		60-6039-27103	Refund Interest Revenue	2022	(\$0.78)
				Fund Total:	\$2,133.66
				District Total:	\$2,133.66
				Totals by Year: 2022	(\$0.78)
				2021	\$2,035.72
				2020	\$36.57
				2019	\$23.75
				2018	\$35.04
				2017	\$1.62
				2016	\$0.48
				2015	\$0.30
				2014	\$0.20
				2012	\$0.08
				2011	\$0.08
				2009	\$0.11
				2008	\$0.04
				2007	\$0.04
				2006	\$0.02
				2005	\$0.07
				2004	\$0.03
				2003	\$0.03
				2002	\$0.03
				2001	\$0.03
				2000	(\$0.01)
				1999	(\$0.05)
				1998	\$0.02
				1997	\$0.03
				1996	\$0.14
				1995	\$0.03

1994

1993

\$0.02



Fund Revenue Distribution For Period

District	Fund	Account	Description	Year	Period Revenue
LANE FIF	RE AUTH	HORITY			
	60-6030	LANE COUNTY FIRE DISTRICT #	! 1		
		60-6030-27101	Revenue	2016	\$7.65
				2015	\$4.53
				2014	\$2.97
				2013	\$0.12
				2012	\$1.14
				2011	\$1.24
				2010	\$0.11
				2009	\$1.37
				2008	\$0.58
				2007	\$0.51
				2006	\$0.27
				2005	\$0.50
				2004	\$0.25
				2003	\$0.24
				2002	\$0.26
				2001	\$0.26
				2000	(\$0.37)
				1999	(\$1.20)
				1998	\$0.22
				1997	\$0.21
				1996	\$0.97
				1995	\$0.24
				1994	\$0.23
				1993	\$0.23
		60-6030-27102	Interest Revenue	2016	\$2.93
				2015	\$2.08
				2014	\$1.56
				2013	\$0.08
				2012	\$0.78
				2011	\$0.92
				2010	\$0.09
				2009	\$1.23
				2008	\$0.56
				2007	\$0.52
				2006	\$0.31
				2005	\$0.59
				2004	\$0.31
				2003	\$0.32
				2002	\$0.36
				2001	\$0.39
				2000	\$0.21
				1999	\$0.18
				1998	\$0.38
				1997	\$0.38
				1996	\$1.80
				1995	\$0.46
				1994	\$0.45
				1993	\$0.48
				Fund Total:	\$39.90
	60-6040		Barrana	202	# 000 000 ==
		60-6040-27101	Revenue	2021	\$368,696.50



LANE COUNTY

Fund Revenue Distribution For Period

District Fund	Account	Description	Year	Period Revenue
	60-6040-27101	Revenue	2020	\$1,305.05
			2019	\$801.48
			2018	\$1,125.76
			2017	\$47.20
			2016	\$5.69
			2015	\$3.33
			2014	\$2.01
			2013	\$0.08
			2012	\$0.77
			2011	\$0.84
			2010	\$0.07
			2009	\$0.98
			2008	\$0.40
			2007	\$0.35
			2006	\$0.19
			2005	\$0.35
			2004	\$0.18
			2003	\$0.18
			2002	\$0.19
			2001	\$0.20
			2000	(\$0.28
			1999	(\$0.94
			1998	\$0.17
			1997	\$0.16
			1996	\$0.67
			1995	\$0.17
			1994	\$0.18
	00 00 10 07100		1993	\$0.18
	60-6040-27102	Interest Revenue	2021	\$251.64
			2020	\$134.75
			2019	\$133.70
			2018	\$268.74
			2017	\$15.80
			2016	\$2.18
			2015	\$1.52
			2014	\$1.06
			2013	\$0.04
			2012	\$0.53
			2011	\$0.63
			2010	\$0.07
			2009	\$0.88
			2008	\$0.40 \$0.37
			2007	\$0.37 \$0.22
			2006 2005	\$0.43
			2004 2003	\$0.23 \$0.24
			2003	\$0.24 \$0.27
			2002	\$0.27 \$0.30
			2000	\$0.16 \$0.16
			1999	\$0.14 \$0.20
			1998	\$0.29
			1997	\$0.29
			1996	\$1.25



Fund Revenue Distribution For Period

From 05-01-2022 To 05-31-2022					
District	Fund	Account	Description	Year	Period Revenue
		60-6040-27102	Interest Revenue	1995	\$0.33
				1994	\$0.35
				1993	\$0.37
		60-6040-27103	Refund Interest Revenue	2022	(\$30.74)
				Fund Total:	\$372,778.55
				District Total:	\$372,818.45
				Totals by Year: 2022	(\$30.74)
				2021	\$368,948.14
				2020	\$1,439.80
				2019	\$935.18
				2018	\$1,394.50
				2017	\$63.00
				2016	\$18.45
				2015	\$11.46
				2014	\$7.60
				2013	\$0.32
				2012	\$3.22
				2011	\$3.63
				2010	\$0.34
				2009	\$4.46
				2008	\$1.94
				2007	\$1.75
				2006	\$0.99
				2005	\$1.87
				2004	\$0.97
				2003	\$0.98
				2002	\$1.08
				2001	\$1.15
				2000	(\$0.28)
				1999	(\$1.82)
				1998	\$1.06
				1997	\$1.04
				1996	\$4.69

1995

1994

1993

\$1.20

\$1.21

\$1.26



LANE COUNTY

Fund Revenue Distribution For Period

District Fund Account	Description	Year	Period Revenue
LORANE RURAL FIRE PROTECTION DISTRI	ст		
60-6042 LORANE RFPD			
60-6042-27101	Revenue	2021	\$1,795.76
		2020	\$29.68
		2019	\$18.20
		2018	\$26.00
		2017	\$1.10
		2016	\$0.34
		2015	\$0.21
		2014	\$0.14
		2012	\$0.05
		2011	\$0.06
		2009	\$0.06
		2008	\$0.04
		2007	\$0.03
		2006	\$0.02
		2005	\$0.04
		2004	\$0.02
		2003	\$0.02
		2002	\$0.02
		2001	\$0.02
		2000	(\$0.02)
		1999	(\$0.08)
		1998	\$0.02
		1997	\$0.01
		1996	\$0.06
		1995	\$0.02
		1994	\$0.02
		1993	\$0.01
60-6042-27102	Interest Revenue	2021	\$5.57
		2020	\$3.08
		2019	\$3.03
		2018	\$6.21
		2017	\$0.37
		2016	\$0.13
		2015	\$0.09
		2014	\$0.07
		2012	\$0.03
		2011	\$0.04
		2009	\$0.06 \$0.04
		2008 2007	\$0.04 \$0.04
		2007	\$0.04 \$0.02
		2006	\$0.02 \$0.04
		2005	\$0.04 \$0.03
		2004	\$0.03
		2003	\$0.03
		2002	\$0.03
		2000	\$0.03
		1999	\$0.02
		1998	\$0.01
		1997	\$0.03
		1996	\$0.12



LANE COUNTY

Fund Revenue Distribution For Period

From 05-01-2022 To 05-31-2022						
District	Fund	Account	Description	Y	ear/	Period Revenue
		60-6042-27102	Interest Revenue	1	994	\$0.03
					993	\$0.02
		60-6042-27103	Refund Interest Revenue	2	2022	(\$0.69)
				Fund T	otal:	\$1,890.39
				District T	otal:	\$1,890.39
				Totals by Year: 2	2022	(\$0.69)
				2	2021	\$1,801.33
				2	2020	\$32.76
				2	2019	\$21.23
				2	2018	\$32.21
				2	2017	\$1.47
				2	2016	\$0.47
				2	2015	\$0.30
				2	2014	\$0.21
				2	2012	\$0.08
				2	2011	\$0.10
				2	2009	\$0.12
				2	2008	\$0.08
				2	2007	\$0.07
				2	2006	\$0.04
				2	2005	\$0.08
				2	2004	\$0.05
				2	2003	\$0.05
				2	2002	\$0.05
				2	2001	\$0.05
				2	2000	\$0.00
				1	999	(\$0.07)
				1	998	\$0.05
				1	997	\$0.04
				1	996	\$0.18
				1	995	\$0.05

1994

1993

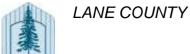
\$0.05



LANE COUNTY

Fund Revenue Distribution For Period

District Fund	d Account	Description	Year	Period Revenue
LOWELL RUP	AL FIRE PROTECTION DISTRIC	т		
60-6	044 LOWELL RFPD			
	60-6044-27101	Revenue	2021	\$8,714.43
			2020	\$137.15
			2019	\$83.80
			2018	\$116.41
			2017	\$4.86
			2016	\$1.38
			2015	\$0.82
			2014	\$0.53
			2013	\$0.03
			2012	\$0.24
			2011	\$0.24
			2010	\$0.03
			2009	\$0.30
			2008	\$0.13
			2007	\$0.11
			2006	\$0.06
			2005	\$0.12
			2004	\$0.06
			2003	\$0.06
			2002	\$0.06
			2001	\$0.07
			2000	(\$0.06)
			1999	(\$0.22)
			1998	\$0.03
			1997	\$0.04
			1996	\$0.16
			1995	\$0.04
			1994	\$0.04
			1993	\$0.04
	60-6044-27102	Interest Revenue	2021	\$27.13
			2020	\$14.15
			2019	\$13.98
			2018	\$27.79
			2017	\$1.62
			2016	\$0.53
			2015	\$0.37
			2014	\$0.27
			2012	\$0.12
			2011	\$0.15
			2010	\$0.02
			2009	\$0.26
			2008	\$0.12
			2007	\$0.11
			2006	\$0.07
			2005	\$0.13
			2004	\$0.07
			2003	\$0.07
			2002	\$0.09 \$0.10
			2001	\$0.10
			2000	\$0.03
			1999	\$0.03
			1998	\$0.05



Fund Revenue Distribution For Period

From 05-01-2022 To 05-31-2022

District	Fund	Account	Description	Y	ear	Period Revenue
		60-6044-27102	Interest Revenue	19	997	\$0.07
				19	996	\$0.29
				19	995	\$0.08
				19	994	\$0.08
					993	\$0.08
		60-6044-27103	Refund Interest Revenue	20	022	(\$3.25
				Fund To	otal:	\$9,145.57
				District To	otal:	\$9,145.57
				Totals by Year: 20	022	(\$3.25
				20	021	\$8,741.56
					020	\$151.30
				20	019	\$97.78
				20	018	\$144.20
				20	017	\$6.48
				20	016	\$1.91
					015	\$1.19
				20	014	\$0.80
					013	\$0.03
					012	\$0.36
					011	\$0.39
					010	\$0.0
					009	\$0.5
					800	\$0.2
					007	\$0.2
					006	\$0.1
					005	\$0.2
					004	\$0.13
					003	\$0.13
					002	\$0.1
					001	\$0.1
					000	(\$0.0
					999	(\$0.1)
					998	\$0.08
					997	\$0.1
					996	\$0.4
					995	\$0.43
					994	\$0.12
				13	JJ-T	ψ0.1.

1993



LANE COUNTY

Fund Revenue Distribution For Period

District Fund	I Account	Description	Year	Period Revenue
MAPLETON FI	RE DEPARTMENT			
60-60	060 MAPLETON FIRE DISTRICT			
	60-6060-27101	Revenue	2021	\$1,490.12
			2020	\$24.87
			2019	\$15.39
			2018	\$22.03
			2017	\$1.35
			2016	\$0.40
			2015	\$0.23
			2014	\$0.14
			2012	\$0.05
			2011	\$0.06
			2009	\$0.07
			2008	\$0.02
			2007	\$0.02
			2006	\$0.01
			2005	\$0.01
			2004	\$0.01
			2003 2002	\$0.01 \$0.01
			2002	\$0.01
			2000	(\$0.02)
			1999	(\$0.06)
			1998	\$0.01
			1997	\$0.01
			1996	\$0.04
			1995	\$0.01
			1994	\$0.01
			1993	\$0.01
	60-6060-27102	Interest Revenue	2021	\$4.63
			2020	\$2.58
			2019	\$2.56
			2018	\$5.25
			2017	\$0.45
			2016	\$0.15
			2015	\$0.10
			2014	\$0.07
			2012	\$0.03
			2011	\$0.04
			2009	\$0.07
			2008	\$0.03
			2007	\$0.03
			2006	\$0.01
			2005	\$0.03
			2004	\$0.01
			2003	\$0.01
			2002	\$0.01
			2001	\$0.02 \$0.01
			2000	\$0.01
			1999 1998	\$0.01 \$0.02
			1998	\$0.02 \$0.02
			1997	\$0.02 \$0.08
			1995	\$0.08
			1990	φυ.υ2



LANE COUNTY

Fund Revenue Distribution For Period

COUNTY			From 05-01-2022 To 05-31-2022		
District	Fund	Account	Description	Year	Period Revenue
		60-6060-27102	Interest Revenue	1994	\$0.02
				1993	\$0.02
		60-6060-27103	Refund Interest Revenue	2022	(\$0.58)
				Fund Total:	\$1,570.52
				District Total:	\$1,570.52
				Totals by Year: 2022	(\$0.58)
				2021	\$1,494.75
				2020	\$27.45
				2019	\$17.95
				2018	\$27.28
				2017	\$1.80
				2016	\$0.55
				2015	\$0.33
				2014	\$0.21
				2012	\$0.08
				2011	\$0.10
				2009	\$0.14
				2008	\$0.05
				2007	\$0.05
				2006	\$0.02
				2005	\$0.04
				2004	\$0.02
				2003	\$0.02
				2002	\$0.02
				2001	\$0.03
				2000	(\$0.01)
				1999	(\$0.05)
				1998	\$0.03
				1997	\$0.03
				1996	\$0.12

1995

1994

1993

\$0.03

\$0.03



LANE COUNTY

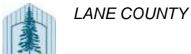
Fund Revenue Distribution For Period

District Fund	Account	Description	Year	Period Revenue
MCKENZIE RURAL	FIRE PROTECTION DISTRICT			
60-6072	MCKENZIE RFPD			
(60-6072-27101	Revenue	2021	\$24,400.11
			2020	\$442.86
			2019	\$252.11
			2018	\$354.71
			2017	\$14.83
			2016	\$4.27
			2015	\$2.53
			2014	\$1.65
			2013	\$0.07
			2012	\$0.65
			2011	\$0.71
			2010	\$0.07
			2009	\$0.87
			2008	\$0.36
			2007	\$0.32
			2006	\$0.17
			2005	\$0.31
			2004	\$0.16
			2003	\$0.16
			2002	\$0.17
			2001	\$0.18
			2000	(\$0.25)
			1999	(\$0.57)
			1998	\$0.11
			1997	\$0.10
			1996	\$0.47
			1995	\$0.12
			1994	\$0.12
			1993	\$0.12
(60-6072-27102	Interest Revenue	2021	\$75.98
			2020	\$45.71
			2019	\$42.05
			2018	\$84.68
			2017	\$4.96
			2016	\$1.63
			2015	\$1.16
			2014	\$0.87
			2013	\$0.04
			2012	\$0.44
			2011	\$0.51
			2010	\$0.04
			2009	\$0.77
			2008	\$0.35
			2007	\$0.33
			2006	\$0.19
			2005	\$0.38 \$0.31
			2004	\$0.21 \$0.31
			2003	\$0.21
			2002	\$0.25
			2001	\$0.26 \$0.14
			2000	\$0.14
			1999	\$0.09



Fund Revenue Distribution For Period

District	Fund	Account	Description	Year	Period Revenue
		60-6072-27102	Interest Revenue	1998	\$0.18
				1997	\$0.18
				1996	\$0.88
				1995	\$0.23
				1994	\$0.24
				1993	\$0.26
		60-6072-27103	Refund Interest Revenue	2022	(\$10.19)
				Fund Total:	\$25,730.52
	62-607	2 MCKENZIE RFPD - BOND			
		62-6072-27101	Revenue	1999	(\$0.02)
				1996	\$0.02
				1995	\$0.01
				1994	\$0.01
				1993	\$0.01
		62-6072-27102	Interest Revenue	1997	\$0.01
				1996	\$0.03
				1995	\$0.01
				1994	\$0.01
				1993	\$0.01
				Fund Total:	\$0.10



Fund Revenue Distribution For Period

From 05-01-2022 To 05-31-2022

District	Fund	Account	Description		Year	Period Revenue
				Distric	t Total:	\$25,730.62
				Totals by Year:	2022	(\$10.19)
					2021	\$24,476.09
					2020	\$488.57
					2019	\$294.16
					2018	\$439.39
					2017	\$19.79
					2016	\$5.90
					2015	\$3.69
					2014	\$2.52
					2013	\$0.11
					2012	\$1.09
					2011	\$1.22
					2010	\$0.11
					2009	\$1.64
					2008	\$0.71
					2007	\$0.65
					2006	\$0.36
					2005	\$0.69
					2004	\$0.37
					2003	\$0.37
					2002	\$0.42
					2001	\$0.44
					2000	(\$0.11)

(\$0.50)

\$0.29

\$0.29

\$1.40

\$0.37 \$0.38

\$0.40

1999 1998

1997

1996

1995

1994 1993



LANE COUNTY

Fund Revenue Distribution For Period

District Fund Account	Description	Year	Period Revenue
MOHAWK VALLEY RURAL FIRE PROTECTION DIST			
60-6045 MOHAWK VALLEY RFPD			
60-6045-27101	Revenue	2021	\$13,492.14
		2020	\$222.43
		2019	\$136.54
		2018	\$190.02
		2017	\$6.53
		2016	\$1.85
		2015	\$1.10
		2014	\$0.70
		2013	\$0.04
		2012	\$0.29
		2011	\$0.30
		2010	\$0.03
		2009	\$0.33
		2008	\$0.17
		2007	\$0.16
		2006	\$0.09
		2005	\$0.17
		2004	\$0.08
		2003	\$0.08
		2002	\$0.09
		2001	\$0.10
		2000	(\$0.13
		1999	(\$0.45
		1998	\$0.06
		1997	\$0.05
		1996	\$0.26
		1995	\$0.05
		1994	\$0.05
	<u>-</u>	1993	\$0.05
60-6045-27102	Interest Revenue	2021	\$42.01
		2020	\$22.97
		2019	\$22.78
		2018	\$45.35
		2017	\$2.17
		2016	\$0.71
		2015	\$0.50
		2014	\$0.37
		2012	\$0.21
		2011	\$0.23
		2010	\$0.03
		2009	\$0.29
		2008	\$0.16
		2007 2006	\$0.16 \$0.09
		2006	\$0.09 \$0.20
		2005	\$0.20 \$0.10
		2004	\$0.10 \$0.11
		2003	\$0.11 \$0.13
		2002	\$0.15 \$0.15
		2000	\$0.08
		1999	\$0.07



Fund Revenue Distribution For Period

From 05-01-2022 To 05-31-2022

District	Fund	Account	Description		Year	Period Revenue
		60-6045-27102	Interest Revenue		1997	\$0.09
					1996	\$0.48
					1995	\$0.09
					1994	\$0.10
					1993	\$0.10
		60-6045-27103	Refund Interest Revenue		2022	(\$5.21
				Fund	Total:	\$14,187.79
				District	Total:	\$14,187.79
				Totals by Year:	2022	(\$5.21
					2021	\$13,534.15
					2020	\$245.40
					2019	\$159.32
					2018	\$235.37
					2017	\$8.70
					2016	\$2.56
					2015	\$1.60
					2014	\$1.07
					2013	\$0.04
					2012	\$0.50
					2011	\$0.53
					2010	\$0.06
					2009	\$0.62
					2008	\$0.33
					2007	\$0.32
					2006	\$0.18
					2005	\$0.37
					2004	\$0.18
					2003	\$0.19
					2002	\$0.22
					2001	\$0.25
					2000	(\$0.05
					1999	(\$0.38)
					1998	\$0.15
					1997	\$0.14
					1996	\$0.74
					1995	\$0.14
						Ψ3.1-

\$0.15

\$0.15

1994 1993



Fund Revenue Distribution For Period

District	Fund	Account	Description	Year	Period Revenue
MONROE	E RURAI	FIRE PROTECTION DISTRICT 5J			
	60-6046	MONROE RFPD			
		60-6046-27101	Revenue	2021	\$495.54
				2020	\$7.97
				2019	\$5.12
				2018	\$7.52
				2017	\$0.31
				2016	\$0.09
				2015	\$0.05
				2014	\$0.03
				2012	\$0.01
				2011	\$0.01
				2009	\$0.01
				2000	(\$0.01)
				1999	(\$0.03)
				1996	\$0.01
		60-6046-27102	Interest Revenue	2021	\$1.52
				2020	\$0.81
				2019	\$0.84
				2018	\$1.81
				2017	\$0.10
				2016	\$0.04
				2015	\$0.02
				2014	\$0.02
				2012	\$0.01
				2011	\$0.01
				2009	\$0.01
				2003	\$0.01
				2002	\$0.01
				2001	\$0.01
				2000	\$0.01
				1999	\$0.01
				1998	\$0.01
				1997	\$0.01
				1996	\$0.02
				1995	\$0.01
				1994	\$0.01
		60-6046-27103	Refund Interest Revenue	2022	(\$0.19)
				Fund Total:	\$521.74



LANE COUNTY

Fund Revenue Distribution For Period

From 05-01-2022 To 05-31-2022

District	Fund	Account	Description		Year	Period Revenue
				District 1	Total:	\$521.74
				Totals by Year: 2	2022	(\$0.19)
				2	2021	\$497.06
				2	2020	\$8.78
				2	2019	\$5.96
				2	2018	\$9.33
				2	2017	\$0.41
				2	2016	\$0.13
				2	2015	\$0.07
				2	2014	\$0.05
				2	2012	\$0.02
				2	2011	\$0.02
				2	2009	\$0.02
				2	2003	\$0.01
				2	2002	\$0.01
				2	2001	\$0.01
				2	2000	\$0.00
					1999	(\$0.02)
				•	1998	\$0.01
					1997	\$0.01

\$0.03

\$0.01

\$0.01

1996 1995

1994



LANE COUNTY

Fund Revenue Distribution For Period

District Fund	Account	Description	Year	Period Revenue
OREGON DEPT.	OF FORESTRY			
55-0000	O OREGON DEPT. OF FORESTRY			
	55-0000-27101	Revenue	2021	\$4,763.46
	55-0000-27101		2020	\$78.49
			2019	\$47.09
			2018	\$69.08
			2017	\$2.28
			2016	\$0.66
			2015	\$0.39
			2014	\$0.27
			2012	\$0.10
			2011	\$0.11
			2009	\$0.13
			2008	\$0.06
			2007	\$0.05
			2006	\$0.03
			2005	\$0.05
			2004	\$0.02
			2003	\$0.02
			2002	\$0.02
			2001	\$0.02
			2000	(\$0.04)
			1999	(\$0.14)
			1998	\$0.17
			1997	\$0.17
			1996	\$0.62
			1995	\$0.16
			1994	\$0.17
			1993	\$0.21
	55-0000-27102	Interest Revenue	2021	\$14.83
			2020	\$8.10
			2019	\$7.85
			2018	\$16.52
			2017	\$0.76
			2016	\$0.26
			2015	\$0.18
			2014	\$0.14
			2012	\$0.08
			2011	\$0.09
			2009	\$0.12
			2008	\$0.06
			2007	\$0.05
			2006	\$0.03
			2005	\$0.05
			2004	\$0.03
			2003	\$0.03
			2002	\$0.04
			2001	\$0.04
			2000	\$0.02
			1999	\$0.02
			1998	\$0.29
			1997	\$0.29
			1996	\$1.16
			1995	\$0.31



Fund Revenue Distribution For Period

District	Fund	Account	Description	Year	Period Revenue
		55-0000-27102	Interest Revenue	1994	\$0.34
				1993	\$0.44
		55-0000-27103	Refund Interest Revenue	2022	(\$1.85)
				Fund Total:	\$5,013.93
	55-0001		Dovenue	2024	\$5,400.66
		55-0001-27101	Revenue	2021	\$5,128.66
				2020	\$91.37
				2019	\$57.67
				2018	\$83.60
				2017	\$2.36
				2016	\$0.69
				2015	\$0.43
				2014	\$0.28
				2012	\$0.11
				2011	\$0.12
				2009	\$0.14
				2008	\$0.11
				2007	\$0.04
				2006	\$0.02
				2005	\$0.04
				2004	\$0.02
				2003	\$0.02
				2002	\$0.02
				2001	\$0.03
				1999	(\$0.15)
		55-0001-27102	Interest Revenue	2021	\$15.97
				2020	\$9.42
				2019	\$9.65
				2018	\$19.96
				2017	\$0.80
				2016	\$0.27
				2015	\$0.20
				2014	\$0.14
				2012	\$0.08
				2011	\$0.09
				2009	\$0.13
				2008	\$0.08
				2007	\$0.05
				2006	\$0.03
				2005	\$0.05
				2004	\$0.04
				2003	\$0.04
				2002	\$0.04
				2001	\$0.04
				1999	\$0.02
		55-0001-27103	Refund Interest Revenue	2022	(\$2.11)
				Fund Total:	\$5,420.57
	55-0002				
		55-0002-27101	Revenue	2021	\$8,146.40
				2020	\$128.85
				2019	\$80.16
				2018	\$100.97
				2017	\$4.75



Fund Revenue Distribution For Period

District Fun	d Account	Description	Year	Period Revenue
	55-0002-27101	Revenue	2016	\$1.34
			2015	\$0.80
			2014	\$0.54
			2013	\$0.03
			2012	\$0.23
			2011	\$0.22
			2010	\$0.02
			2009	\$0.27
			2008	\$0.13
			2007	\$0.11
			2006	\$0.06
			2005	\$0.10
			2004	\$0.06
			2003	\$0.06
			2002	\$0.06
			2001	\$0.06
			2000	(\$0.08)
			1999	(\$0.29)
	55-0002-27102	Interest Revenue	2021	\$25.37
			2020	\$13.29
			2019	\$13.38
			2018	\$24.11
			2017	\$1.61
			2016	\$0.51
			2015	\$0.37
			2014	\$0.28
			2012	\$0.12 \$0.15
			2011 2010	\$0.01
			2009	\$0.23
			2008	\$0.11
			2007	\$0.10
			2006	\$0.06
			2005	\$0.12
			2004	\$0.06
			2003	\$0.07
			2002	\$0.08
			2001	\$0.09
			2000	\$0.05
			1999	\$0.05
	55-0002-27103	Refund Interest Revenue	2022	(\$3.05)
			Fund Total:	\$8,542.02
55-0	0003 OREGON DEPT. OF FORES	STRY		
	55-0003-27101	Revenue	2021	\$9,769.36
			2020	\$166.30
			2019	\$104.35
			2018	\$133.94
			2017	\$5.83
			2016	\$1.73
			2015	\$1.01
			2014	\$0.65
			2013	\$0.04
			2012	\$0.29
			2011	\$0.30



Fund Revenue Distribution For Period

55-0003-27101 Revenue 2010 2009 2008 2007 2006 2007 2006 2005 2004 2003 2002 2001 1999 55-0003-27102 Interest Revenue 2021 2020 2019 2018 2017 2016 2015 2014 2012 2011 2010 2009 2008 2009 2008 2009 2008 2007 2006	\$0.04 \$0.34 \$0.22
2008 2007 2006 2006 2005 2004 2003 2002 2001 1999 55-0003-27102 Interest Revenue 2021 2020 2019 2019 2018 2017 2016 2016 2015 2014 2012 2011 2010 2009 2009 2008 2007 2008	
2007 2006 2005 2004 2003 2002 2001 1999 55-0003-27102 Interest Revenue 2021 2019 2018 2017 2016 2017 2016 2015 2014 2012 2011 2010 2009 2009 2008 2009 2008 2007 2006	¢n 22
2006 2005 2004 2003 2002 2001 1999 55-0003-27102 Interest Revenue 2021 2020 2019 2018 2017 2016 2015 2014 2012 2011 2010 2009 2018 2011 2010 2009 2019 2011 2010 2009	Ψ0.22
2005 2004 2003 2002 2001 1999 55-0003-27102 Interest Revenue 2021 2019 2018 2017 2016 2015 2014 2012 2011 2010 2010 2010 2010 2010	\$0.11
2004 2003 2002 2001 1999 55-0003-27102 Interest Revenue 2021 2020 2019 2018 2017 2016 2015 2014 2012 2011 2010 2009 2009 2009 2009 2009	\$0.06
2003 2002 2001 1999 55-0003-27102 Interest Revenue 2021 2019 2019 2018 2017 2016 2015 2014 2012 2012 2011 2010 2009 2008 2007 2006	\$0.12
2002 2001 1999 55-0003-27102 Interest Revenue 2021 2019 2018 2017 2016 2015 2014 2014 2010 2010 2010 2010 2010 2010	\$0.06
2001 1999 55-0003-27102 Interest Revenue 2021 2020 2019 2018 2017 2016 2015 2014 2012 2011 2010 2009 2009 2008 2007 2006	\$0.06
1999 55-0003-27102 Interest Revenue 2021 2020 2019 2018 2017 2016 2015 2014 2012 2011 2010 2009 2009 2008 2007 2006	\$0.06
55-0003-27102 Interest Revenue 2021 2020 2019 2018 2017 2016 2015 2014 2012 2011 2010 2009 2009 2008 2007 2006	\$0.07
2020 2019 2018 2017 2016 2015 2014 2012 2011 2010 2009 2008 2007 2006	(\$0.34
2019 2018 2017 2016 2015 2014 2012 2011 2010 2009 2009 2008 2007 2006	\$30.42
2018 2017 2016 2015 2014 2012 2011 2010 2009 2008 2007 2006	\$17.16
2017 2016 2015 2014 2012 2011 2010 2009 2008 2007 2006	\$17.44
2016 2015 2014 2012 2012 2011 2010 2009 2008 2008 2007 2006	\$31.98
2015 2014 2012 2011 2010 2009 2008 2007 2006	\$1.96
2014 2012 2011 2010 2009 2008 2007 2006	\$0.66
2012 2011 2010 2010 2009 2008 2007 2006	\$0.46
2011 2010 2009 2008 2007 2006	\$0.34
2010 2009 2008 2007 2006	\$0.20
2009 2008 2007 2006	\$0.23
2008 2007 2006	\$0.03
2007 2006	\$0.31
2006	\$0.17
	\$0.11
2005	\$0.07
	\$0.13
2004	\$0.07
2003	\$0.08
2002	\$0.09
2001	\$0.10
1999	\$0.05
55-0003-27103 Refund Interest Revenue 2022	(\$3.88
Fund Total:	\$10,282.78



Fund Revenue Distribution For Period

From 05-01-2022 To 05-31-2022

District Fund Account Description Year Period Revenue

Distric	t Total:	\$29,259.30
Totals by Year:	2022	(\$10.89)
	2021	\$27,894.47
	2020	\$512.98
	2019	\$337.59
	2018	\$480.16
	2017	\$20.35
	2016	\$6.12
	2015	\$3.84
	2014	\$2.64
	2013	\$0.07
	2012	\$1.21
	2011	\$1.31
	2010	\$0.10
	2009	\$1.67
	2008	\$0.94
	2007	\$0.62
	2006	\$0.36
	2005	\$0.66
	2004	\$0.36
	2003	\$0.38
	2002	\$0.41
	2001	\$0.45
	2000	(\$0.05)
	1999	(\$0.78)
	1998	\$0.46
	1997	\$0.46
	1996	\$1.78
	1995	\$0.47
	1994	\$0.51
	1993	\$0.65



LANE COUNTY

Fund Revenue Distribution For Period

District Fund	Account	Description	Year	Period Revenue
PLEASANT HILL	. RURAL FIRE PROTECTION DIST			
60-604	8 PLEASANT HILL RFPD			
	60-6048-27101	Revenue	2021	\$6,803.36
			2020	\$112.34
			2019	\$68.06
			2018	\$95.37
			2017	\$4.09
			2016	\$1.16
			2015	\$0.68
			2014	\$0.43
			2012	\$0.16
			2011	\$0.16
			2009	\$0.18
			2008	\$0.07
			2007	\$0.07
			2006	\$0.04
			2005	\$0.08
			2004	\$0.03
			2003	\$0.03
			2002	\$0.04
			2001	\$0.05
			2000	(\$0.06)
			1999	(\$0.20)
			1998	\$0.04
			1997	\$0.03
			1996	\$0.15
			1995	\$0.04
			1994	\$0.04
			1993	\$0.04
	60-6048-27102	Interest Revenue	2021	\$21.19
			2020	\$11.63
			2019	\$11.34
			2018	\$22.79
			2017	\$1.36
			2016	\$0.44
			2015	\$0.31
			2014	\$0.22
			2012	\$0.11
			2011	\$0.13
			2010	\$0.01
			2009	\$0.17
			2008	\$0.07
			2007	\$0.07
			2006	\$0.04
			2005	\$0.09
			2004	\$0.05
			2003	\$0.05
			2002	\$0.06
			2001	\$0.07
			2000	\$0.04
			1999	\$0.03
			1998	\$0.06
			1997	\$0.06
			1996	\$0.29



LANE COUNTY

Fund Revenue Distribution For Period

From 05-01-2022 To 05-31-2022					
District	Fund	Account	Description	Year	Period Revenue
		60-6048-27102	Interest Revenue	1995	\$0.07
				1994	\$0.08
				1993	\$0.08
		60-6048-27103	Refund Interest Revenue	2022	(\$2.64)
				Fund Total:	\$7,154.75
				District Total:	\$7,154.75
				Totals by Year: 2022	(\$2.64)
				2021	\$6,824.55
				2020	\$123.97
				2019	\$79.40
				2018	\$118.16
				2017	\$5.45
				2016	\$1.60
				2015	\$0.99
				2014	\$0.65
				2012	\$0.27
				2011	\$0.29
				2010	\$0.01
				2009	\$0.35
				2008	\$0.14
				2007	\$0.14
				2006	\$0.08
				2005	\$0.17
				2004	\$0.08
				2003	\$0.08
				2002	\$0.10
				2001	\$0.12
				2000	(\$0.02)
				1999	(\$0.17)
				1998	\$0.10
				1997	\$0.09
				1996	\$0.44

\$0.11

\$0.12

\$0.12

1995 1994

1993



LANE COUNTY

Fund Revenue Distribution For Period

District Fun	d Account	Description	Year	Period Revenue
SANTA CLAR	A RURAL FIRE PROTECTION DI	ST		
60-6	6052 SANTA CLARA RFPD			
	60-6052-27101	Revenue	2021	\$17,647.23
			2020	\$294.34
			2019	\$181.08
			2018	\$254.78
			2017	\$10.69
			2016	\$3.07
			2015	\$1.83
			2014	\$0.85
			2013	\$0.04
			2012	\$0.49
			2011	\$0.54
			2010	\$0.04
			2009	\$0.61
			2008	\$0.17
			2007	\$0.16
			2006	\$0.08
			2005	\$0.16
			2004	\$0.08
			2003	\$0.08
			2002	\$0.09
			2001	\$0.09
			2000	(\$0.14)
			1999	(\$0.45)
			1998	\$0.08
			1997	\$0.08
			1996	\$0.37
			1995	\$0.09
			1994	\$0.09
			1993	\$0.10
	60-6052-27102	Interest Revenue	2021	\$54.96
			2020	\$30.38
			2019	\$30.21
			2018	\$60.82
			2017	\$3.58
			2016	\$1.17
			2015	\$0.85
			2014	\$0.43
			2013	\$0.04
			2012	\$0.36
			2011	\$0.41
			2010	\$0.04
			2009	\$0.56
			2008	\$0.16
			2007	\$0.16
			2006	\$0.09
			2005	\$0.18
			2004	\$0.10
			2003	\$0.11
			2002	\$0.12
			2001	\$0.14
			2000	\$0.08
			1999	\$0.07



LANE COUNTY

Fund Revenue Distribution For Period

From 05-01-2022 To 05-31-2022

OKEGON		From 05-01-2022 10 05-31-2022		
District Fund	Account	Description	Year	Period Revenue
	60-6052-27102	Interest Revenue	1998	\$0.14
			1997	\$0.15
			1996	\$0.68
			1995	\$0.18
			1994	\$0.19
			1993	\$0.20
	60-6052-27103	Refund Interest Revenue	2022	(\$6.89)
			Fund Total:	\$18,576.39
			District Total:	\$18,576.39
			Totals by Year: 2022	(\$6.89)
			2021	\$17,702.19
			2020	\$324.72
			2019	\$211.29
			2018	\$315.60
			2017	\$14.27
			2016	\$4.24
			2015	\$2.68
			2014	\$1.28
			2013	\$0.08
			2012	\$0.85
			2011	\$0.95
			2010	\$0.08
			2009	\$1.17
			2008	\$0.33
			2007	\$0.32
			2006	\$0.17
			2005	\$0.34
			2004	\$0.18
			2003	\$0.19
			2002	\$0.21
			2001	\$0.23
			2000	(\$0.06)
			1999	(\$0.38)
			1998	\$0.22
			1997	\$0.23
			1996	\$1.05
			1995	\$0.27
			1994	\$0.28
			1007	Ψ0.20

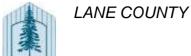
1993



LANE COUNTY

Fund Revenue Distribution For Period

District Fund	Account	Description	Year	Period Revenue
SIUSLAW VALL	EY FIRE & RESCUE			
60-60	56 SIUSLAW VALLEY FIRE & RESCUE			
	60-6056-27101	Revenue	2021	\$45,558.64
			2020	\$747.80
			2019	\$458.04
			2018	\$472.60
			2017	\$19.60
			2016	\$5.65
			2015	\$3.36
			2014	\$2.22
			2013	\$0.08
			2012	\$0.68
			2011	\$0.74
			2010	\$0.04
			2009	\$0.63
			2008	\$0.29
			2007	\$0.24
			2006	\$0.13
			2005	\$0.25
			2004	\$0.12
			2003	\$0.11
			2002	\$0.12
			2001	\$0.13
			2000	(\$0.18)
			1999	(\$0.60)
			1998	\$0.11
			1997	\$0.11
			1996	\$0.43
			1995	\$0.05
			1994	\$0.05
			1993	\$0.05
	60-6056-27102	Interest Revenue	2021	\$141.92
			2020	\$77.23
			2019	\$76.41
			2018	\$112.81
			2017	\$6.54
			2016	\$2.16
			2015	\$1.54
			2014	\$1.15
			2013	\$0.04
			2012	\$0.45
			2011	\$0.53
			2010	\$0.04
			2009	\$0.58
			2008	\$0.28
			2007	\$0.26 \$0.15
			2006	\$0.15 \$0.29
			2005	
			2004	\$0.16 \$0.16
			2003	\$0.16 \$0.18
			2002	\$0.18 \$0.19
			2001 2000	\$0.19 \$0.11
			1999	\$0.09



Fund Revenue Distribution For Period From 05-01-2022 To 05-31-2022

District	Fund	Account	Description	Year	Period Revenue
		60-6056-27102	Interest Revenue	1998	\$0.19
				1997	\$0.20
				1996	\$0.80
				1995	\$0.09
				1994	\$0.10
				1993	\$0.10
		60-6056-27103	Refund Interest Revenue	2022	(\$17.56)
				Fund Total:	\$47,678.68
				District Total:	\$47,678.68
				Totals by Year: 2022	(\$17.56)
				2021	\$45,700.56
				2020	\$825.03
				2019	\$534.45
				2018	\$585.41
				2017	\$26.14
				2016	\$7.81
				2015	\$4.90
				2014	\$3.37
				2013	\$0.12
				2012	\$1.13
				2011	\$1.27
				2010	\$0.08
				2009	\$1.21
				2008	\$0.57
				2007	\$0.50
				2006	\$0.28
				2005	\$0.54
				2004	\$0.28
				2003	\$0.27
				2002	\$0.30
				2001	\$0.32
				2000	(\$0.07)
				1999	(\$0.51)
				1998	\$0.30
				1997	\$0.31
				1996	\$1.23
				1995	\$0.14
				1000	Ψ0.1-

1993



Fund Revenue Distribution For Period

District	Fund	Account	Description	Year	Period Revenue
SOUTH	LANE CO	OUNTY FIRE & RESCUE			
	60-606	SOUTH LANE COUNTY	FIRE & RESCUE		
		60-6065-27101	Revenue	2021	\$51,888.91
			2020	\$1,008.91	
				2019	\$615.30
				2018	\$871.41
				2017	\$36.53
				2016	\$10.44
				2015	\$5.11
				2014	\$3.29
				2013	\$0.12
				2012	\$0.93
				2011	\$0.98
				2010	\$0.08
				2009	\$1.07
				2008	\$0.44
				2007	\$0.39
				2006	\$0.21
				2005	\$0.39
				2004	\$0.19
				2003	\$0.18
		60-6065-27102	Interest Revenue	2021	\$161.62
				2020	\$104.17
				2019	\$102.62
				2018	\$208.00
				2017	\$12.23
				2016	\$4.01
				2015	\$2.35
				2014	\$1.73
				2013	\$0.08
				2012	\$0.63
				2011	\$0.73
				2010	\$0.07
				2009	\$0.98
				2008	\$0.43
				2007	\$0.42
				2006	\$0.24
				2005	\$0.47
				2004	\$0.25
				2003	\$0.25
		60-6065-27103	Refund Interest Revenue	2022	(\$22.93)
				Fund Total:	\$55,023.23



Fund Revenue Distribution For Period

From 05-01-2022 To 05-31-2022

District Fund Description Year **Period Revenue** Account **District Total:** \$55,023.23 Totals by Year: 2022 (\$22.93)2021 \$52,050.53 \$1,113.08 2020 2019 \$717.92 2018 \$1,079.41 2017 \$48.76 2016 \$14.45 2015 \$7.46 2014 \$5.02 2013 \$0.20 2012 \$1.56 2011 \$1.71 2010 \$0.15 2009 \$2.05 2008 \$0.87 2007 \$0.81 2006 \$0.45

2005

2004

2003

\$0.86

\$0.44



LANE COUNTY

Fund Revenue Distribution For Period

From 05-01-2022 To 05-31-2022

District	Fund	Account	Description		Year	Period Revenue
SOUTHE	ERN LAN	E COUNTY FIRE PROTECTION DIS				
	60-6064	SOUTHERN LANE COUNTY FIRE PF	OTECTION DISTRICT			
		60-6064-27101	Revenue		2002	\$0.08
					2001	\$0.08
					2000	(\$0.11)
					1999	(\$0.37)
					1998	\$0.07
					1997	\$0.06
					1996	\$0.29
					1995	\$0.07
					1994	\$0.07
					1993	\$0.08
		60-6064-27102	Interest Revenue		2002	\$0.10
					2001	\$0.11
					2000	\$0.06
					1999	\$0.05
					1998	\$0.11
					1997	\$0.11
					1996	\$0.55
					1995	\$0.14
					1994	\$0.15
					1993	\$0.16
				Fund	d Total:	\$1.86
				Distric	t Total:	\$1.86
				Totals by Year:	2002	\$0.18
					2001	\$0.19
					2000	(\$0.05)
					1999	(\$0.32)
					1998	\$0.18
					1997	\$0.17
					1996	\$0.84
					1995	\$0.21
					1994	\$0.22
					.00.	Ψ3.22

\$0.24

1993



LANE COUNTY

Fund Revenue Distribution For Period

District Fund	d Account	Description	Year	Period Revenue
SWISSHOME	DEADWOOD RURAL FIRE PROTE	CTION		
60-6	068 SWISSHOME DEADWOOD	RFPD		
	60-6068-27101	Revenue	2021	\$1,286.42
			2020	\$21.27
			2019	\$13.07
			2018	\$14.33
			2017	\$0.59
			2016	\$0.17
			2015	\$0.10
			2014	\$0.06
			2012	\$0.03
			2011	\$0.02
			2009	\$0.04
			2008	\$0.02
			2007	\$0.01
			2006	\$0.01
			2005	\$0.01
			2004	\$0.01
			2003	\$0.01
			2002	\$0.01
			2001	\$0.01
			2000	(\$0.01)
			1999	(\$0.03)
			1998	\$0.01
			1997	\$0.01
			1996	\$0.03
			1995	\$0.03
			1995	\$0.01
	00 0000 07400	Laterrat Davis	1993	\$0.01
	60-6068-27102	Interest Revenue	2021	\$4.00
			2020	\$2.19
			2019	\$2.19
			2018	\$3.42
			2017	\$0.20
			2016	\$0.06
			2015	\$0.05
			2014	\$0.03
			2012	\$0.01
			2011	\$0.02
			2009	\$0.04
			2008	\$0.01
			2007	\$0.02
			2006	\$0.01
			2005	\$0.01
			2004	\$0.01
			2003	\$0.01
			2002	\$0.01
			2001	\$0.01
			2000	\$0.00
			1999	\$0.00
			1998	\$0.01
			1997	\$0.01
			1996	\$0.05



LANE COUNTY

Fund Revenue Distribution For Period

From 05-01-2022 To 05-31-2022

From 05-01-2022 To 05-31-2022					
District	Fund	Account	Description	Year	Period Revenue
		60-6068-27102	Interest Revenue	1994	\$0.01
				1993	\$0.01
		60-6068-27103	Refund Interest Revenue	2022	(\$0.50)
				Fund Total:	\$1,348.13
				District Total:	\$1,348.13
				Totals by Year: 2022	(\$0.50)
				2021	\$1,290.42
				2020	\$23.46
				2019	\$15.26
				2018	\$17.75
				2017	\$0.79
				2016	\$0.23
				2015	\$0.15
				2014	\$0.09
				2012	\$0.04
				2011	\$0.04
				2009	\$0.08
				2008	\$0.03
				2007	\$0.03
				2006	\$0.02
				2005	\$0.02
				2004	\$0.02
				2003	\$0.02
				2002	\$0.02
				2001	\$0.02
				2000	(\$0.01)
				1999	(\$0.03)
				1998	\$0.02
				1997	\$0.02
				1996	\$0.08
					*

1995

1994

1993

\$0.02

\$0.02



LANE COUNTY

Fund Revenue Distribution For Period

District Fund	Account	Description	Year	Period Revenue
UPPER MCKEN	ZIE RURAL FIRE PROTECTION	ON DIS		
60-607	75 UPPER MCKENZIE RFP	D		
	60-6075-27101	Revenue	2021	\$3,535.72
			2020	\$68.46
			2019	\$40.80
			2018	\$57.11
			2017	\$2.44
			2016	\$0.69
			2015	\$0.42
			2014	\$0.27
			2012	\$0.07
			2011	\$0.08
			2009	\$0.07
			2008	\$0.02
			2007	\$0.02
			2006	\$0.01
			2005	\$0.03
			2004	\$0.01
			2003	\$0.01
			2002	\$0.01
			2001	\$0.01
			2000	(\$0.03)
			1999	(\$0.07)
			1998	\$0.01
			1997	\$0.01
			1996	\$0.06
			1995	\$0.02
			1994	\$0.02
			1993	\$0.02
	60-6075-27102	Interest Revenue	2021	\$11.00
			2020	\$7.07
			2019	\$6.80
			2018	\$13.60
			2017	\$0.82
			2016	\$0.27
			2015	\$0.19
			2014	\$0.14
			2012	\$0.04
			2011	\$0.05
			2009	\$0.07
			2008	\$0.03
			2007	\$0.03
			2006	\$0.01
			2005	\$0.04
			2004	\$0.02
			2003	\$0.02
			2002	\$0.02
			2001	\$0.02
			2000	\$0.01
			1999	\$0.01
			1998	\$0.02
			1997	\$0.02
			1996	\$0.11
			1995	\$0.03



LANE COUNTY

Fund Revenue Distribution For Period

From 05-01-2022 To 05-31-2022

District Fund	Account	Description	Year	Period Revenue
District Fund	Account	Description	Teal	
	60-6075-27102	Interest Revenue	1994	\$0.03
			1993	\$0.03
	60-6075-27103	Refund Interest Revenue	2022	(\$1.56)
			Fund Total:	\$3,745.23
			District Total:	\$3,745.23
			Totals by Year: 2022	(\$1.56)
			2021	\$3,546.72
			2020	\$75.53
			2019	\$47.60
			2018	\$70.71
			2017	\$3.26
			2016	\$0.96
			2015	\$0.61
			2014	\$0.41
			2012	\$0.11
			2011	\$0.13
			2009	\$0.14
			2008	\$0.05
			2007	\$0.05
			2006	\$0.02
			2005	\$0.07
			2004	\$0.03
			2003	\$0.03
			2002	\$0.03
			2001	\$0.03
			2000	(\$0.02)
			1999	(\$0.06)
			1998	\$0.03
			1997	\$0.03
			1996	\$0.17
			1995	\$0.05

1994

1993

\$0.05



LANE COUNTY

Fund Revenue Distribution For Period

District Fund	Account	Description	Year	Period Revenue
WILLAKENZIE R	URAL FIRE PROTECTION DIST			
60-6086	0 WILLAKENZIE RFPD			
	60-6080-27101	Revenue	2021	\$9,401.66
			2020	\$160.70
			2019	\$98.75
			2018	\$138.74
			2017	\$5.80
			2016	\$1.66
			2015	\$1.00
			2014	\$0.66
			2013	\$0.04
			2012	\$0.29
			2011	\$0.30
			2010	\$0.03
			2009	\$0.34
			2008	\$0.13
			2007	\$0.13
			2006	\$0.07 \$0.13
			2005 2004	\$0.13 \$0.07
			2004	\$0.07 \$0.07
			2002	\$0.07
			2001	\$0.07
			2000	(\$0.06)
			1999	(\$0.24)
			1998	\$0.07
			1997	\$0.07
			1996	\$0.25
			1995	\$0.05
			1994	\$0.06
			1993	\$0.05
	60-6080-27102	Interest Revenue	2021	\$29.26
			2020	\$16.59
			2019	\$16.48
			2018	\$33.14
			2017	\$1.95
			2016	\$0.65
			2015	\$0.46
			2014	\$0.34
			2012	\$0.21
			2011	\$0.22
			2010	\$0.03
			2009	\$0.30
			2008	\$0.13
			2007	\$0.12
			2006	\$0.08
			2005	\$0.16
			2004	\$0.09
			2003	\$0.09
			2002	\$0.09
			2001	\$0.10
			2000	\$0.04
			1999	\$0.04 \$0.13
			1998	\$0.12



Fund Revenue Distribution For Period

From 05-01-2022 To 05-31-2022

District	Fund	Account	Description	<u> </u>	′ ear	Period Revenue
		60-6080-27102	Interest Revenue	1	1997	\$0.12
				1	1996	\$0.47
				1	1995	\$0.10
				1	1994	\$0.12
					1993	\$0.11
		60-6080-27103	Refund Interest Revenue	2	2022	(\$3.74
				Fund T	Γotal:	\$9,908.83
				District T	Total:	\$9,908.83
				Totals by Year: 2	2022	(\$3.74
				2	2021	\$9,430.92
				2	2020	\$177.29
				2	2019	\$115.23
				2	2018	\$171.88
				2	2017	\$7.75
				2	2016	\$2.31
				2	2015	\$1.46
				2	2014	\$1.00
				2	2013	\$0.04
				2	2012	\$0.5
				2	2011	\$0.5
				2	2010	\$0.0
					2009	\$0.6
					2008	\$0.2
					2007	\$0.2
					2006	\$0.1
					2005	\$0.2
					2004	\$0.1
					2003	\$0.1
					2002	\$0.1
					2001	\$0.1
					2000	(\$0.0
					1999	(\$0.2
					1998	\$0.1
					1997	\$0.1
					1996	\$0.7
					1995	\$0.72 \$0.15
					1994	\$0.18
				'	100 -1	Ψ0.1

1993



LANE COUNTY

Fund Revenue Distribution For Period

District Fund Account	Description	Year	Period Revenue
ZUMWALT RURAL FIRE PROTECTION	DISTRICT		
60-6084 ZUMWALT RFPD			
60-6084-27101	Revenue	2021	\$5,398.87
		2020	\$87.82
		2019	\$54.10
		2018	\$77.91
		2017	\$3.23
		2016	\$0.96
		2015	\$0.53
		2014	\$0.34
		2012	\$0.11
		2011	\$0.13
		2009	\$0.15
		2008	\$0.06
		2007	\$0.05
		2006	\$0.03
		2005	\$0.07
		2004	\$0.03
		2003	\$0.03
		2002	\$0.03
		2001	\$0.03
		2000	(\$0.05
		1999	(\$0.13
		1998	\$0.03
		1997	\$0.03
		1996	\$0.10
		1995	\$0.04
		1994	\$0.04
00.0004.07400	1	1993	\$0.04
60-6084-27102	Interest Revenue	2021	\$16.82
		2020	\$9.05
		2019	\$9.03
		2018	\$18.59
		2017	\$1.09
		2016	\$0.38
		2015	\$0.25
		2014	\$0.17
		2012 2011	\$0.08 \$0.10
		2011	\$0.10 \$0.01
		2009	\$0.01 \$0.15
		2009	\$0.13 \$0.06
		2007	\$0.00 \$0.07
		2007	\$0.07 \$0.04
		2005	\$0.08
		2003	\$0.08
		2003	\$0.04
		2002	\$0.04
		2002	\$0.06
		2000	\$0.02
		1999	\$0.02
		1998	\$0.06
		1997	\$0.05



LANE COUNTY

Fund Revenue Distribution For Period

From 05-01-2022 To 05-31-2022

District Fu	ind Account	Description	Year	Period Revenue
	60-6084-27102	Interest Revenue	1995	\$0.07
	00 0004 E7 10E	interest revenue	1994	\$0.08
			1993	\$0.08
	60-6084-27103	Refund Interest Revenue	2022	(\$2.07)
			Fund Total:	\$5,679.24
			District Total:	\$5,679.24
			Totals by Year: 2022	(\$2.07)
			2021	\$5,415.69
			2020	\$96.87
			2019	\$63.13
			2018	\$96.50
			2017	\$4.32
			2016	\$1.34
			2015	\$0.78
			2014	\$0.51
			2012	\$0.19
			2011	\$0.23
			2010	\$0.01
			2009	\$0.30
			2008	\$0.12
			2007	\$0.12
			2006	\$0.07
			2005	\$0.15
			2004	\$0.07
			2003	\$0.07
			2002	\$0.08
			2001	\$0.09
			2000	(\$0.03
			1999	(\$0.10
			1998	\$0.09
			1997	\$0.08
			1996	\$0.28
			1995	\$0.11

1994

1993

\$0.12



LANE COUNTY

Fund Revenue Distribution For Period

District Fund	Account	Description	Year	Period Revenue
FERN RIDGE LI	BRARY DISTRICT			
69-692	25 FERN RIDGE LIBRARY DISTRICT			
	69-6925-27101	Revenue	2021	\$11,829.74
			2020	\$193.47
			2019	\$117.79
			2018	\$164.44
			2017	\$6.90
			2016	\$1.68
			2015	\$0.99
			2014	\$0.63
			2013	\$0.04
			2012	\$0.25
			2011	\$0.28
			2010	\$0.03
			2009	\$0.31
			2008	\$0.13
			2007	\$0.12
			2006	\$0.06
			2005	\$0.12
			2004	\$0.03
			2003	\$0.03
			2002	\$0.05
			2001	\$0.05
			2000	(\$0.07)
			1999	(\$0.23)
			1998	\$0.03
			1997	\$0.03
			1996	\$0.12
			1995	\$0.03
	60 6025 27402	Interest Revenue	1994	\$0.03
	69-6925-27102	interest Revenue	2021 2020	\$36.88
				\$19.99
			2019	\$19.64
			2018 2017	\$39.27 \$2.31
			2017	\$0.65
			2015	\$0.45
			2014	
			2012	\$0.33 \$0.15
			2012	\$0.13
			2010	\$0.03
			2009	\$0.27
			2008	\$0.12
			2007	\$0.12
			2006	\$0.07
			2005	\$0.13
			2004	\$0.04
			2003	\$0.04
			2002	\$0.07
			2001	\$0.08
			2000	\$0.04
			1999	\$0.03
			1998	\$0.05
				\$0.05
			1997	



LANE COUNTY

Fund Revenue Distribution For Period

From 05-01-2022 To 05-31-2022

COUNTY	From 05-01-2022 To 05-31-2022					
District	Fund	Account	Description	Year	Period Revenue	
		69-6925-27102	Interest Revenue	1996	\$0.22	
				1995	\$0.05	
				1994	\$0.07	
		69-6925-27103	Refund Interest Revenue	2022	(\$4.54)	
				Fund Total:	\$12,433.90	
				District Total:	\$12,433.90	
				Totals by Year: 2022	(\$4.54)	
				2021	\$11,866.62	
				2020	\$213.46	
				2019	\$137.43	
				2018	\$203.71	
				2017	\$9.21	
				2016	\$2.33	
				2015	\$1.44	
				2014	\$0.96	
				2013	\$0.04	
				2012	\$0.40	
				2011	\$0.49	
				2010	\$0.06	
				2009	\$0.58	
				2008	\$0.25	
				2007	\$0.24	
				2006	\$0.13	
				2005	\$0.25	
				2004	\$0.07	
				2003	\$0.07	
				2002	\$0.12	
				2001	\$0.13	
				2000	(\$0.03)	
				1999	(\$0.20)	
				1998	\$0.08	
				1997	\$0.08	

1996

1995

1994

\$0.34

\$0.08



Fund Revenue Distribution For Period

District	Fund	Account	Description	Year	Period Revenue
LANE L	IBRARY I	DISTRICT			
	69-695	LANE LIBRARY DISTRICT			
		69-6950-27101	Revenue	2021	\$7,223.47
				2020	\$119.57
				2019	\$73.41
				2018	\$102.45
				2017	\$4.22
				2016	\$1.21
				2015	\$0.70
				2014	\$0.45
				2012	\$0.20
				2011	\$0.18
				2009	\$0.19
				2008	\$0.07
				2007	\$0.07
				2006	\$0.04
				2005	\$0.07
		69-6950-27102	Interest Revenue	2021	\$22.50
				2020	\$12.37
				2019	\$12.23
				2018	\$24.46
				2017	\$1.42
				2016	\$0.45
				2015	\$0.32
				2014	\$0.24
				2012	\$0.11
				2011	\$0.13
				2010	\$0.01
				2009	\$0.18
				2008	\$0.08
				2007	\$0.07
				2006	\$0.05
				2005	\$0.09
		69-6950-27103	Refund Interest Revenue	2022	(\$2.80)
				Fund Total:	\$7,598.21



LANE COUNTY

Fund Revenue Distribution For Period

From 05-01-2022 To 05-31-2022

District	Fund	Account	Description	Year	Period Revenue
			District	Total:	\$7,598.21
			Totals by Year:	2022	(\$2.80)
				2021	\$7,245.97
				2020	\$131.94
				2019	\$85.64
				2018	\$126.91
				2017	\$5.64
				2016	\$1.66
				2015	\$1.02
				2014	\$0.69
				2012	\$0.31
				2011	\$0.31
				2010	\$0.01
				2009	\$0.37
				2008	\$0.15
				2007	\$0.14

2006

2005


\$0.09



LANE COUNTY

Fund Revenue Distribution For Period

District Fund	Account	Description	Year	Period Revenue
SIUSLAW PUBL	IC LIBRARY DISTRICT			
69-697	5 SIUSLAW PUBLIC LIBRA	ARY DISTRICT		
	69-6975-27101	Revenue	2021	\$16,867.73
			2020	\$276.94
			2019	\$169.93
			2018	\$236.60
			2017	\$9.89
			2016	\$2.84
			2015	\$1.69
			2014	\$1.11
			2013	\$0.04
			2012	\$0.43
			2011	\$0.48
			2010	\$0.04
			2009	\$0.53
			2008	\$0.25
			2007	\$0.21
			2006	\$0.12
			2005	\$0.22
			2004	\$0.11
			2003	\$0.11
			2002	\$0.12
			2001	\$0.12
			2000	(\$0.18)
			1999	(\$0.60)
			1998	\$0.11
			1997	\$0.10
			1996	\$0.40
			1995	\$0.11
			1994	\$0.11
			1993	\$0.07
	69-6975-27102	Interest Revenue	2021	\$52.55
			2020	\$28.60
			2019	\$28.34
			2018	\$56.50
			2017	\$3.30
			2016	\$1.09
			2015	\$0.78
			2014	\$0.58
			2013	\$0.04
			2012	\$0.32
			2011	\$0.36
			2010	\$0.04
			2009	\$0.48
			2008	\$0.25
			2007	\$0.23
			2006	\$0.14
			2005	\$0.26
			2004	\$0.14
			2003	\$0.15
			2002	\$0.17
			2001	\$0.19
			2000	\$0.10
			1999	\$0.09



Fund Revenue Distribution For Period

From 05-01-2022 To 05-31-2022

COUNTY			From 05-01-2022 To 05-31-2022		
District	Fund	Account	Description	Year	Period Revenue
		69-6975-27102	Interest Revenue	1998	\$0.19
				1997	\$0.18
				1996	\$0.75
				1995	\$0.21
				1994	\$0.22
				1993	\$0.15
		69-6975-27103	Refund Interest Revenue	2022	(\$6.50)
				Fund Total:	\$17,739.53
				District Total:	\$17,739.53
				Totals by Year: 2022	(\$6.50)
				2021	\$16,920.28
				2020	\$305.54
				2019	\$198.27
				2018	\$293.10
				2017	\$13.19
				2016	\$3.93
				2015	\$2.47
				2014	\$1.69
				2013	\$0.08
				2012	\$0.75
				2011	\$0.84
				2010	\$0.08
				2009	\$1.01
				2008	\$0.50
				2007	\$0.44
				2006	\$0.26
				2005	\$0.48
				2004	\$0.25
				2003	\$0.26
				2002	\$0.29
				2002	\$0.31
				2001	(\$0.08)
				1999	(\$0.51)
				1999	\$0.30
				1997	\$0.28
				1996	\$1.15
				1995	\$0.32
				1994	\$0.33

1993



Fund Revenue Distribution For Period

District	Fund	Account	Description	Year	Period Revenue
DO NOT	USE - S	EE PARRPRD			_
	70-7011	RIVER ROAD PARK & REC - GAP BC	ND		
		70-7011-27101	Revenue	1998	\$0.01
		70-7011-27102	Interest Revenue	1998	\$0.01
				Fund Total:	\$0.02
				District Total:	\$0.02
				Totals by Year: 1998	\$0.02



Fund Revenue Distribution For Period

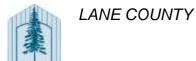
District	Fund	Account	Description	Year	Period Revenue
DO NOT	USE - S	EE PAWPRD			
	70-702	1 WILLAMALANE PAR	K & RECREATION DIST - GAP BONDS		
		70-7021-27101	Revenue	1998	\$0.02
		70-7021-27102	Interest Revenue	1998	\$0.03
				Fund Total:	\$0.05
				District Total:	\$0.05
				Totals by Year: 1998	\$0.05



LANE COUNTY

Fund Revenue Distribution For Period

District Fund	Account	Description	Year	Period Revenue
RIVER ROAD PA	ARK & RECREATION DISTRIC	т		
70-701	0 RIVER ROAD PARK & RE	CREATION DISTRICT		
	70-7010-27101	Revenue	2021	\$32,189.46
			2020	\$536.21
			2019	\$329.37
			2018	\$465.59
			2017	\$19.40
			2016	\$5.62
			2015	\$3.34
			2014	\$2.39
			2013	\$0.11
			2012	\$0.97
			2011	\$1.02
			2010	\$0.10
			2009	\$1.11
			2008	\$0.42
			2007	\$0.37
			2006	\$0.21
			2005	\$0.41
			2004	\$0.22
			2003	\$0.21
			2002	\$0.24
			2001	\$0.25
			2000	(\$0.35)
			1999	(\$1.22)
			1998	\$0.22
			1997	\$0.22
			1996	\$1.03
			1995	\$0.21
			1994	\$0.22
	70 7040 07400		1993	\$0.23
	70-7010-27102	Interest Revenue	2021	\$100.23
			2020	\$55.38
			2019	\$54.94
			2018	\$111.14
			2017	\$6.48
			2016	\$2.15
			2015	\$1.53
			2014 2013	\$1.25
			2013	\$0.07 \$0.67
			2012	\$0.76
			2010	\$0.78
			2009	\$1.00
			2009	\$0.42
			2008	\$0.42 \$0.40
			2007	\$0.40 \$0.24
			2005	\$0.24 \$0.50
			2003	\$0.30 \$0.27
			2004	\$0.27 \$0.28
			2003	\$0.28
			2002	\$0.36
			2000	\$0.30
			1999	\$0.20
			1333	φυ.19



Fund Revenue Distribution For Period

From 05-01-2022 To 05-31-2022

CASSON		From 05-01-2022 10 05-31-2022		
District Fund	Account	Description	Year	Period Revenue
	70-7010-27102	Interest Revenue	1998	\$0.38
			1997	\$0.40
			1996	\$1.92
			1995	\$0.41
			1994	\$0.43
	70 7040 07400	B (11 (15	1993	\$0.47
	70-7010-27103	Refund Interest Revenue	2022	(\$12.56)
			Fund Total:	\$33,887.90
			District Total:	\$33,887.90
			Totals by Year: 2022	(\$12.56)
			2021	\$32,289.69
			2020	\$591.59
			2019	\$384.31
			2018	\$576.73
			2017	\$25.88
			2016	\$7.77
			2015	\$4.87
			2014	\$3.64
			2013	\$0.18
			2012	\$1.64
			2011	\$1.78
			2010	\$0.18
			2009	\$2.11
			2008	\$0.84
			2007	\$0.77
			2006	\$0.45
			2005	\$0.91
			2004	\$0.49
			2003	\$0.49
			2002	\$0.57
			2001	\$0.61
			2000	(\$0.15
			1999	(\$1.03
			1998	\$0.60
			1997	\$0.62
			1996	\$2.95
			1995	\$0.62
			1994	\$0.62 \$0.65
			1994	φυ.ο:

1993

\$0.70



LANE COUNTY

Fund Revenue Distribution For Period

District Fund	Account	Description	Year	Period Revenue
WILLAMALANE	PARK & RECREATION DISTR	ICT		
70-70		RECREATION DISTRICT		
	70-7020-27101	Revenue	2021	\$185,075.18
			2020	\$3,097.05
			2019	\$1,942.57
			2018	\$2,752.62
			2017	\$115.71
			2016	\$33.58
			2015	\$19.89
			2014	\$13.63
			2013	\$0.55
			2012	\$4.56
			2011	\$4.79
			2010	\$0.42
			2009	\$5.36
			2008	\$2.34
			2007	\$2.12
			2006	\$1.16
			2005	\$2.28
			2004	\$1.15
			2003	\$1.14
			2002	\$1.24
			2001	\$1.29
			2000	(\$1.77
			1999	(\$5.90
			1998	\$0.95
			1997	\$0.95 \$4.12
			1996 1995	\$4.12 \$1.06
				\$1.10
			1994 1993	\$1.10 \$1.08
	70-7020-27102	Interest Revenue	2021	\$576.46
	70-7020-27102	interest Nevenue	2020	\$370.40 \$319.78
			2019	\$319.70 \$324.05
			2019	\$657.11
			2017	\$38.74
			2016	\$12.87
			2015	\$9.12
			2014	\$7.13
			2013	\$0.35
			2012	\$3.07
			2011	\$3.57
			2010	\$0.35
			2009	\$4.81
			2008	\$2.29
			2007	\$2.21
			2006	\$1.29
			2005	\$2.71
			2004	\$1.45
			2003	\$1.53
			2002	\$1.76
			2001	\$1.90
			2000	\$1.01
			1999	\$0.91



Fund Revenue Distribution For Period

From 05-01-2022 To 05-31-2022

OKEGON		From 05-01-2022 To 05-31-2022		
District Fund	Account	Description	Year	Period Revenue
	70-7020-27102	Interest Revenue	1998	\$1.63
			1997	\$1.68
			1996	\$7.69
			1995	\$2.04
			1994	\$2.20
			1993	\$2.24
	70-7020-27103	Refund Interest Revenue	2022	(\$72.44)
			Fund Total:	\$194,999.73
			District Total:	\$194,999.73
			Totals by Year: 2022	(\$72.44)
			2021	\$185,651.64
			2020	\$3,416.83
			2019	\$2,266.62
			2018	\$3,409.73
			2017	\$154.45
			2016	\$46.45
			2015	\$29.01
			2014	\$20.76
			2013	\$0.90
			2012	\$7.63
			2011	\$8.36
			2010	\$0.77
			2009	\$10.17
			2008	\$4.63
			2007	\$4.33
			2006	\$2.45
			2005	\$4.99
			2004	\$2.60
			2003	\$2.67
			2002	\$3.00
			2001	\$3.19
			2000	(\$0.76)
			1999	(\$4.99)
			1998	\$2.58
			1997	\$2.63
			1996	\$11.81
			1995	\$3.10
			1994	\$3.30

1993

\$3.32



Fund Revenue Distribution For Period

District		Account	Description		Year	Period Revenue
ALSEA S		DISTRICT 7J				
	45-4114	ALSEA SCHOOL DISTRICT 7J				
		45-4114-27101	Revenue		2021	\$219.59
					2020	\$2.68
					2019	\$1.66
					2018	\$2.32
					2017	\$0.10
					2016	\$0.03
					2015	\$0.02
					2014	\$0.01
					1999	(\$0.01)
		45-4114-27102	Interest Revenue		2021	\$1.03
					2020	\$0.42
					2019	\$0.42
					2018	\$0.85
					2017	\$0.03
					2016	\$0.01
					2015	\$0.01
					2014	\$0.01 \$0.01
					1996 1994	\$0.01 \$0.01
					1994	\$0.01 \$0.01
		45-4114-27103	Refund Interest Revenue		2022	(\$0.07)
		45-4114-27105	iteraria interest itevenae	_		
				Fund	d Total:	\$229.14
				Distric	t Total:	\$229.14
				Totals by Year:	2022	(\$0.07)
					2021	\$220.62
					2020	\$3.10
					2019	\$2.08
					2018	\$3.17
					2017	\$0.13
					2016	\$0.04
					2015	\$0.03
					2014	\$0.02
					1999	(\$0.01)
					1996	\$0.01
					1994	\$0.01
					1994	\$0.01
					1993	\$0.01



LANE COUNTY

Fund Revenue Distribution For Period

District Fund	Account	Description	Year	Period Revenue
BETHEL SCHO	OL DISTRICT 52			
45-405	52 BETHEL SCHOOL DISTRICT 52			
	45-4052-27101	Revenue	2021	\$272,805.52
			2020	\$4,531.39
			2019	\$2,781.85
			2018	\$3,881.70
			2017	\$159.46
			2016	\$44.55
			2015	\$35.41
			2014	\$23.03
			2013	\$0.90
			2012	\$9.09
			2011	\$9.62
			2010	\$0.86
			2009	\$12.40
			2008	\$5.23
			2007	\$4.42
			2006	\$2.43
			2005	\$4.50
			2004	\$2.31
			2003	\$2.26
			2002	\$2.49
			2001	\$2.54
			2000	(\$3.59)
			1999	(\$12.26)
			1998	\$2.18
			1997	\$2.07
			1996	\$7.86
			1995	\$1.83
			1994	\$2.04
			1993	\$2.44
	45-4052-27102	Interest Revenue	2021	\$1,313.52
			2020	\$718.99
			2019	\$712.67
			2018	\$1,427.34
			2017	\$77.82
			2016	\$26.39
			2015	\$25.11
			2014	\$18.60
			2013	\$0.85
			2012	\$9.60
			2011	\$11.10
			2010	\$1.09
			2009	\$17.22
			2008	\$7.75
			2007	\$7.13
			2006	\$4.19
			2005	\$8.27
			2004	\$4.52
			2003	\$4.67
			2002	\$5.43
			2001	\$5.83
			2000	\$3.16
			1999	\$2.93



Fund Revenue Distribution For Period

District	Fund	Account	Description	Year	Period Revenue
		45-4052-27102	Interest Revenue	1998	\$5.75
				1997	\$5.69
				1996	\$22.66
				1995	\$5.44
				1994	\$6.29
				1993	\$7.79
		45-4052-27103	Refund Interest Revenue	2022	(\$106.15)
				Fund Total:	\$288,686.18
	47-452	1 BETHEL SCHOOL DISTR	ICT 52 BOND		
		47-4521-27101	Revenue	2021	\$97,230.78
				2020	\$1,661.15
				2019	\$868.99
				2018	\$1,201.33
				2017	\$50.95
				2016	\$14.40
		47-4521-27102	Interest Revenue	2021	\$468.13
				2020	\$263.60
				2019	\$222.63
				2018	\$441.75
				2017	\$24.87
				2016	\$8.51
		47-4521-27103	Refund Interest Revenue	2022	(\$38.69)
				Fund Total:	\$102,418.40



Fund Revenue Distribution For Period

From 05-01-2022 To 05-31-2022

District Fund **Period Revenue** Account Description Year **District Total:** \$391,104.58 Totals by Year: 2022 (\$144.84)2021 \$371,817.95 2020 \$7,175.13 2019 \$4,586.14 2018 \$6,952.12 2017 \$313.10 2016 \$93.85 2015 \$60.52 2014 \$41.63 2013 \$1.75 2012 \$18.69 2011 \$20.72 2010 \$1.95 2009 \$29.62 2008 \$12.98 2007 \$11.55 2006 \$6.62 2005 \$12.77 2004 \$6.83 2003 \$6.93 2002 \$7.92 2001 \$8.37 2000 (\$0.43)1999 (\$9.33)

1998

1997

1996

1995

1994

1993

\$7.93

\$7.76

\$30.52

\$7.27

\$8.33

\$10.23



LANE COUNTY

Fund Revenue Distribution For Period

District Fund	Account	Description	Year	Period Revenue
BLACHLY SCHO	OL DISTRICT 90			
45-4090	BLACHLY SCHOOL DISTRICT			
	45-4090-27101	Revenue	2021	\$5,289.79
			2020	\$85.29
			2019	\$52.51
			2018	\$72.18
			2017	\$3.03
			2016	\$0.87
			2015	\$0.51
			2014	\$0.33
			2012	\$0.11
			2011	\$0.12
			2009	\$0.15
			2008	\$0.06
			2007	\$0.05
			2006	\$0.03
			2005	\$0.05
			2004	\$0.03
			2003	\$0.03
			2002	\$0.03
			2001	\$0.03
			2000	(\$0.06)
			1999	(\$0.15)
			1998	\$0.03
			1997	\$0.03
			1996	\$0.11
			1995	\$0.03
			1994	\$0.05
			1993	\$0.07
	45-4090-27102	Interest Revenue	2021	\$25.48
			2020	\$13.52
			2019	\$13.44
			2018	\$26.56
			2017	\$1.47
			2016	\$0.51
			2015	\$0.37
			2014	\$0.27
			2012	\$0.12
			2011	\$0.15
			2010	\$0.01
			2009	\$0.22
			2008	\$0.11 \$0.10
			2007	\$0.10
			2006	\$0.06 \$0.13
			2005	\$0.12 \$0.06
			2004	\$0.06 \$0.06
			2003 2002	\$0.06 \$0.07
			2002	\$0.07 \$0.08
			2000 1999	\$0.05 \$0.04
			1999	\$0.04 \$0.07
			1997	\$0.07 \$0.33
			1996	\$0.32



LANE COUNTY

Fund Revenue Distribution For Period

From 05-01-2022 To 05-31-2022					
District	Fund	Account	Description	Year	Period Revenue
		45-4090-27102	Interest Revenue	1995	\$0.09
				1994	\$0.17
				1993	\$0.21
		45-4090-27103	Refund Interest Revenue	2022	(\$2.01)
				Fund Total:	\$5,587.10
				District Total:	\$5,587.10
				Totals by Year: 2022	(\$2.01)
				2021	\$5,315.27
				2020	\$98.81
				2019	\$65.95
				2018	\$98.74
				2017	\$4.50
				2016	\$1.38
				2015	\$0.88
				2014	\$0.60
				2012	\$0.23
				2011	\$0.27
				2010	\$0.01
				2009	\$0.37
				2008	\$0.17
				2007	\$0.15
				2006	\$0.09
				2005	\$0.17
				2004	\$0.09
				2003	\$0.09
				2002	\$0.10
				2001	\$0.11
				2000	(\$0.01)
				1999	(\$0.11)
				1998	\$0.10
				1997	\$0.10
				1996	\$0.43

1995

1994

1993

\$0.12

\$0.22

\$0.28



LANE COUNTY

Fund Revenue Distribution For Period

District Fund	Account	Description	Year	Period Revenue
CRESWELL SO	CHOOL DISTRICT 40			
45-40	40 CRESWELL SCHOOL DISTRICT 4	0		
	45-4040-27101	Revenue	2021	\$79,530.78
			2020	\$1,323.03
			2019	\$841.12
			2018	\$1,215.37
			2017	\$50.69
			2016	\$16.14
			2015	\$9.59
			2014	\$6.41
			2013	\$0.27
			2012	\$2.52
			2011	\$2.71
			2010	\$0.24
			2009	\$2.99
			2008	\$1.28
			2007	\$1.09
			2006	\$0.48
			2005	\$0.89
			2004	\$0.50
			2003	\$0.49
			2002	\$0.49
			2001	\$0.52
			2000	(\$0.73)
			1999	(\$1.49)
			1998	\$0.27
			1997	\$0.25
			1996	\$1.05
			1995	\$0.26
			1994	\$0.35
			1993	\$0.43
	45-4040-27102	Interest Revenue	2021	\$382.91
			2020	\$209.92
			2019	\$215.46
			2018	\$446.88
			2017	\$24.74
			2016	\$9.56
			2015	\$6.81
			2014	\$5.18
			2013	\$0.23
			2012	\$2.66
			2011	\$3.12
			2010	\$0.31
			2009	\$4.13
			2008	\$1.90
			2007	\$1.76
			2006	\$0.84
			2005	\$1.66
			2004	\$0.98
			2003	\$1.01
			2002	\$1.07
			2001	\$1.18
			2000	\$0.65
			1999	\$0.35



LANE COUNTY

Fund Revenue Distribution For Period

From 05-01-2022 To 05-31-2022

CHESCH		From 05-01-2022 To 05-31-2022		
District Fund	Account	Description	Year	Period Revenue
	45-4040-27102	Interest Revenue	1998	\$0.71
			1997	\$0.69
			1996	\$3.04
			1995	\$0.77
			1994	\$1.09
			1993	\$1.38
	45-4040-27103	Refund Interest Revenue	2022	(\$30.98)
			Fund Total:	\$84,308.00
			District Total:	\$84,308.00
			Totals by Year: 2022	(\$30.98)
			2021	\$79,913.69
			2020	\$1,532.95
			2019	\$1,056.58
			2018	\$1,662.25
			2017	\$75.43
			2016	\$25.70
			2015	\$16.40
			2014	\$11.59
			2013	\$0.50
			2012	\$5.18
			2011	\$5.83
			2010	\$0.55
			2009	\$7.12
			2008	\$3.18
			2007	\$2.85
			2006	\$1.32
			2005	\$2.55
			2004	\$1.48
			2003	\$1.50
			2002	\$1.56
			2002	\$1.70
			2000	(\$0.08)
			1999	(\$1.14)
			1998	\$0.98
			1997	\$0.94
			1996	\$4.09
			1995	\$1.03
			1994	\$1.44

1993

\$1.81



LANE COUNTY

Fund Revenue Distribution For Period

District Fun	nd Account	Description	Year	Period Revenue
CROW-APPL	EGATE-LORANE SCHOOL DIST	RICT 66		
45-4	4066 CROW-APPLEGATE-LOF	RANE SCHOOL DISTRICT 66		
	45-4066-27101	Revenue	2021	\$30,357.15
			2020	\$490.67
			2019	\$293.91
			2018	\$409.42
			2017	\$16.43
			2016	\$4.03
			2015	\$2.31
			2014	\$1.49
			2013	\$0.07
			2012	\$0.58
			2011	\$0.68
			2010	\$0.07
			2009	\$0.82
			2008	\$0.35
			2007	\$0.32
			2006	\$0.17
			2005	\$0.30
			2004	\$0.15
			2003	\$0.14
			2002	\$0.19
			2001	\$0.20
			2000	(\$0.28)
			1999	(\$0.84)
			1998	\$0.15
			1997	\$0.15
			1996	\$0.56
			1995	\$0.11
			1994	\$0.19
	45 4000 07400	Interest Daving	1993	\$0.25
	45-4066-27102	Interest Revenue	2021	\$146.17
			2020	\$77.86
			2019	\$75.29 \$150.54
			2018	\$150.54
			2017	\$8.04 \$2.39
			2016	
			2015 2014	\$1.64 \$1.19
			2013	\$0.04
			2013	\$0.62
			2011	\$0.78
			2010	\$0.08
			2009	\$1.11
			2008	\$0.52
			2007	\$0.50
			2006	\$0.29
			2005	\$0.55
			2004	\$0.29
			2003	\$0.29
			2002	\$0.42
			2001	\$0.47
			2000	\$0.24
			1999	\$0.20
			1000	ψ0.20



Fund Revenue Distribution For Period From 05-01-2022 To 05-31-2022

Account		Vaar	Paried Payers
			Period Revenue
45-4066-27102	Interest Revenue		\$0.40
			\$0.40
			\$1.63
			\$0.33
			\$0.58
45 4000 07400	Defeed Helenard December		\$0.8
45-4000-27103	Refund Interest Revenue	_	(\$11.5
		Fund Total:	\$32,041.80
		District Total:	\$32,041.86
		Totals by Year: 2022	(\$11.5
		2021	\$30,503.3
		2020	\$568.5
		2019	\$369.2
		2018	\$559.9
			\$24.4
		2016	\$6.4
			\$3.9
			\$2.6
			\$0.1
			\$1.2
			\$1. ⁴
			\$0.1
			\$1.9
			\$0.8
			\$0.8
			\$0.4
			\$0.8
			\$0.4
			\$0. ²
			\$0.6
			\$0.6
			(\$0.0
			(\$0.6
			\$0.5
			\$0.5
			\$2.1
			\$0.4
		1994	\$0.7
	Account 45-4066-27102 45-4066-27103	Account Description 45-4066-27102 Interest Revenue	45-4066-27102 Interest Revenue 1998 1997 1996 1995 1994 1993 45-4066-27103 Refund Interest Revenue 2022 Fund Total: District Total: Totals by Year: 2022 2021 2020

1993

\$1.06



LANE COUNTY

Fund Revenue Distribution For Period

District Fund	Account	Description	Year	Period Revenue
EUGENE SCHO	OL DISTRICT 4J			
45-400	04 EUGENE SCHOOL DISTRICT 4J			
	45-4004-27101	Revenue	2021	\$1,946,372.19
			2020	\$34,730.30
			2019	\$21,149.23
			2018	\$27,176.35
			2017	\$1,109.53
			2016	\$312.32
			2015	\$184.27
			2014	\$118.90
			2013	\$4.62
			2012	\$42.55
			2011	\$47.69
			2010	\$4.33
			2009	\$59.15
			2008	\$24.21
			2007	\$21.50
			2006	\$12.04
			2005	\$21.66
			2004	\$10.06
			2003	\$9.55
			2002	\$10.78
			2001	\$10.14
			2000	(\$14.68)
			1999	(\$43.45)
			1998	\$7.75
			1997	\$7.85
			1996	\$32.27
			1995	\$8.17
			1994	\$10.22
	45 4004 07400		1993	\$12.54
	45-4004-27102	Interest Revenue	2021	\$9,371.51
			2020	\$5,510.85
			2019	\$5,418.08
			2018	\$9,992.92
			2017	\$541.56
			2016	\$184.98
			2015	\$130.62
			2014	\$96.13
			2013 2012	\$4.31 \$44.94
			2012	\$44.94 \$54.97
			2010	\$5.50
			2009	\$82.11
			2009	\$36.48
			2007	\$34.68
			2006	\$20.79
			2005	\$39.77
			2004	\$19.67
			2003	\$19.75
			2002	\$23.51
			2001	\$23.27
			2000	\$12.92
			1999	\$10.36
			1999	ψ10.30



Fund Revenue Distribution For Period

From 05-01-2022 To 05-31-2022

District	Fund	Account	Description	Year	Period Revenue
		45-4004-27102	Interest Revenue	1998	\$20.43
		.0 .00 . 202		1997	\$21.56
				1996	\$92.99
				1995	\$24.29
				1994	\$31.57
				1993	\$40.14
		45-4004-27103	Refund Interest Revenue	2022	(\$802.16)
				Fund Total:	\$2,062,560.54
				District Total:	\$2,062,560.54
				Totals by Year: 2022	(\$802.16)
				2021	\$1,955,743.70
				2020	\$40,241.15
				2019	\$26,567.31
				2018	\$37,169.27
				2017	\$1,651.09
				2016	\$497.30
				2015	\$314.89
				2014	\$215.03
				2013	\$8.93
				2012	\$87.49
				2011	\$102.66
				2010	\$9.83
				2009	\$141.26
				2008	\$60.69
				2007	\$56.18
				2006	\$32.83
				2005	\$61.43
				2004	\$29.73
				2003	\$29.30
				2002	\$34.29
				2001	\$33.41
				2000	(\$1.76)
				1999	(\$33.09)
				1998	\$28.18
				1997	\$29.41
				1996	\$125.26
				1995	\$32.46
				1994	\$41.79

1993

\$52.68



LANE COUNTY

Fund Revenue Distribution For Period

District Fund	Account	Description	Year	Period Revenue
FERN RIDGE SC	HOOL DISTRICT 28J			
45-402	8 FERN RIDGE SCHOOL DIS	TRICT 28J		
	45-4028-27101	Revenue	2021	\$105,523.07
			2020	\$1,771.45
			2019	\$1,108.22
			2018	\$1,539.45
			2017	\$64.02
			2016	\$18.15
			2015	\$10.79
			2014	\$6.98
			2013	\$0.27
			2012	\$2.76
			2011	\$2.98
			2010	\$0.25
			2009	\$3.23
			2008	\$1.34
			2007	\$1.14
			2006	\$0.65
			2005	\$1.22
			2004 2003	\$0.62 \$0.60
			2003	\$0.60 \$0.62
			2002	\$0.65
			2000	(\$0.91)
			1999	(\$2.98)
			1998	\$0.54
			1997	\$0.35
			1996	\$1.50
			1995	\$0.37
			1994	\$0.52
			1993	\$0.67
	45-4028-27102	Interest Revenue	2021	\$508.09
			2020	\$281.10
			2019	\$283.88
			2018	\$566.06
			2017	\$31.26
			2016	\$10.75
			2015	\$7.65
			2014	\$5.65
			2013	\$0.27
			2012	\$2.89
			2011	\$3.42
			2010	\$0.32
			2009	\$4.48
			2008	\$2.01
			2007	\$1.85
			2006	\$1.13
			2005	\$2.25
			2004	\$1.21
			2003	\$1.25
			2002	\$1.37
			2001	\$1.49
			2000	\$0.81
			1999	\$0.71



Fund Revenue Distribution For Period

From 05-01-2022 To 05-31-2022

COUNTY	From 05-01-2022 To 05-31-2022				
District F	Fund	Account	Description	Year	Period Revenue
		45-4028-27102	Interest Revenue	1998	\$1.41
				1997	\$0.97
				1996	\$4.32
				1995	\$1.10
				1994	\$1.61
				1993	\$2.13
		45-4028-27103	Refund Interest Revenue	2022	(\$41.40)
				Fund Total:	\$111,748.56
				District Total:	\$111,748.56
				Totals by Year: 2022	(\$41.40)
				2021	\$106,031.16
				2020	\$2,052.55
				2019	\$1,392.10
				2018	\$2,105.51
				2017	\$95.28
				2016	\$28.90
				2015	\$18.44
				2014	\$12.63
				2013	\$0.54
				2012	\$5.65
				2011	\$6.40
				2010	\$0.57
				2009	\$7.71
				2008	\$3.35
				2007	\$2.99
				2006	\$1.78
				2005	\$3.47
				2004	\$1.83
				2003	\$1.85
				2002	\$1.99
				2001	\$2.14
				2000	(\$0.10)
				1999	(\$2.27)
				1998	\$1.95
				1997	\$1.32
				1996	\$5.82
				1995	\$1.47
				1994	\$2.13
				1994	Ψ2.13

1993

\$2.80



LANE COUNTY

Fund Revenue Distribution For Period

District	Fund	Account	Description	Year	Period Revenue
HARRIS		CHOOL DISTRICT 7			
	45-4055		YATT		
		45-4055-27101	Revenue	1999	(\$0.02)
				1996	\$0.01
				1995	\$0.01
				1994	\$0.01
				1993	\$0.02
		45-4055-27102	Interest Revenue	2001	\$0.01
				1999	\$0.01
				1998	\$0.01
				1997	\$0.01
				1996	\$0.02
				1995	\$0.03
				1994	\$0.04
				1993	\$0.06
				Fund Total:	\$0.22
	45-4155	HARRISBURG SCHOOL DISTRICT			
		45-4155-27101	Revenue	2021	\$3,046.03
				2020	\$50.40
				2019	\$30.85
				2018	\$55.71
				2017	\$2.22
				2016	\$0.63
				2015	\$0.39
				2014	\$0.25
				2012	\$0.09
				2011	\$0.10
				2009	\$0.11
				2009	\$0.04
				2007	\$0.04
					\$0.02
				2006	
				2005	\$0.04
				2004	\$0.02
				2003	\$0.02
				2002	\$0.02
				2001	\$0.03
				2000	(\$0.04)
				1999	(\$0.10)
				1998	\$0.02
				1997	\$0.02
				1996	\$0.07
				1995	\$0.01
				1994	\$0.02
				1993	\$0.02
		45-4155-27102	Interest Revenue	2021	\$14.70
				2020	\$7.99
				2019	\$7.92
				2018	\$20.48
				2017	\$1.10
				2016	\$0.38
				2015	\$0.28
				2014	\$0.20
				2012	\$0.09



Fund Revenue Distribution For Period

District	Fund	Account	Description	Year	Period Revenue
		45-4155-27102	Interest Revenue	2011	\$0.12
				2010	\$0.01
				2009	\$0.17
				2008	\$0.07
				2007	\$0.07
				2006	\$0.04
				2005	\$0.08
				2004	\$0.05
				2003	\$0.05
				2002	\$0.06
				2001	\$0.07
				2000	\$0.03
				1999	\$0.02
				1998	\$0.05
				1997	\$0.05
				1996	\$0.20
				1995	\$0.03
				1994	\$0.05
				1993	\$0.06
		45-4155-27103	Refund Interest Revenue	2022	(\$1.18)
				Fund Total:	\$3,240.27
	47-411	1 HARRISBURG SCHOOL DISTRICT			
		47-4111-27101	Revenue	2021	\$1,038.29
				2020	\$17.29
				2019	\$11.48
		47-4111-27102	Interest Revenue	2021	\$4.98
				2020	\$2.75
				2019	\$2.96
		47-4111-27103	Refund Interest Revenue	2022	(\$0.40)
				Fund Total:	\$1,077.35



Fund Revenue Distribution For Period

From 05-01-2022 To 05-31-2022

District Fund **Period Revenue** Account Description Year **District Total:** \$4,317.84 Totals by Year: 2022 (\$1.58)2021 \$4,104.00 \$78.43 2020 2019 \$53.21 2018 \$76.19 \$3.32 2017 2016 \$1.01 2015 \$0.67 2014 \$0.45 2012 \$0.18 2011 \$0.22 2010 \$0.01 2009 \$0.28 2008 \$0.11 2007 \$0.11

2006

2005

2004

2003

2002

2001

2000

1999

1998

1997

1996

1995

1994

1993

\$0.06

\$0.12

\$0.07

\$0.07

\$0.08

\$0.11

(\$0.01)

(\$0.09)

\$0.08

\$0.08

\$0.30

\$0.08

\$0.12

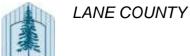
\$0.16



LANE COUNTY

Fund Revenue Distribution For Period

District Fund	l Account	Description	Year	Period Revenue
JUNCTION CIT	Y SCHOOL DISTRICT 69			
45-40	169 JUNCTION CITY SCHOO	L DISTRICT 69		
	45-4069-27101	Revenue	2021	\$121,320.46
			2020	\$1,967.90
			2019	\$1,212.35
			2018	\$1,681.56
			2017	\$69.70
			2016	\$19.87
			2015	\$8.70
			2014	\$5.67
			2013	\$0.23
			2012	\$2.14
			2011	\$2.29
			2010	\$0.20
			2009	\$2.61
			2008	\$1.09
			2007	\$0.94
			2006	\$0.52
			2005	\$0.94
			2004	\$0.48
			2003	\$0.63
			2002	\$0.66
			2001	\$0.69
			2000	(\$0.97)
			1999	(\$3.18)
			1998	\$0.58
			1997	\$0.56
			1996	\$2.32
			1995	\$0.58
			1994	\$0.83
			1993	\$0.87
	45-4069-27102	Interest Revenue	2021	\$584.15
			2020	\$312.27
			2019	\$310.57
			2018	\$618.34
			2017	\$34.03
			2016	\$11.77
			2015	\$6.16
			2014	\$4.58
			2013	\$0.20
			2012	\$2.27
			2011	\$2.64
			2010	\$0.26
			2009	\$3.62
			2008	\$1.61
			2007	\$1.51
			2006	\$0.88 \$1.74
			2005	\$1.74
			2004	\$0.93
			2003	\$1.29 \$1.44
			2002	\$1.44 \$1.57
			2001	\$1.57
			2000	\$0.86 \$0.76
			1999	\$0.76



Fund Revenue Distribution For Period

From 05-01-2022 To 05-31-2022

CHESCH		From 05-01-2022 To 05-31-2022		
District Fund	Account	Description	Year	Period Revenue
	45-4069-27102	Interest Revenue	1998	\$1.52
			1997	\$1.54
			1996	\$6.67
			1995	\$1.73
			1994	\$2.56
			1993	\$2.79
	45-4069-27103	Refund Interest Revenue	2022	(\$46.32)
			Fund Total:	\$128,175.16
			District Total:	\$128,175.16
			Totals by Year: 2022	(\$46.32)
			2021	\$121,904.61
			2020	\$2,280.17
			2019	\$1,522.92
			2018	\$2,299.90
			2017	\$103.73
			2016	\$31.64
			2015	\$14.86
			2014	\$10.25
			2013	\$0.43
			2012	\$4.41
			2011	\$4.93
			2010	\$0.46
			2009	\$6.23
			2008	\$2.70
			2007	\$2.45
			2007	\$1.40
			2005	\$2.68
			2003	\$1.41
			2004	
				\$1.92
			2002	\$2.10
			2001	\$2.26
			2000	(\$0.11)
			1999	(\$2.42)
			1998	\$2.10
			1997	\$2.10
			1996	\$8.99
			1995	\$2.31
			1994	\$3.39

1993

\$3.66



LANE COUNTY

Fund Revenue Distribution For Period

District Fund	Account	Description	Year	Period Revenue
LANE COMMUNI	TY COLLEGE			
48-4180	LANE COMMUNITY COLLEGE			
	48-4180-27101	Revenue	2021	\$534,826.22
			2020	\$8,894.24
			2019	\$4,744.16
			2018	\$6,668.52
			2017	\$277.44
			2016	\$78.57
			2015	\$45.47
			2014	\$31.13
			2013	\$1.24
			2012	\$12.21
			2011	\$13.27
			2010	\$1.15
			2009	\$14.69
			2008	\$6.13
			2007	\$5.20
			2006	\$2.91
			2005	\$5.62
			2004	\$2.84
			2003	\$2.73
			2002	\$2.96
			2001	\$3.00
			2000	(\$4.19)
			1999	(\$13.86)
			1998	\$2.57
			1997	\$2.35
			1996	\$9.97
			1995	\$2.51
			1994	\$2.62
	40,4400,07400		1993	\$3.31
	48-4180-27102	Interest Revenue	2021	\$2,575.11
			2020	\$1,411.29
			2019	\$1,215.38
			2018	\$2,452.04
			2017	\$135.42
			2016	\$46.53
			2015	\$32.22
			2014	\$25.15 \$1.16
			2013 2012	\$1.16 \$12.89
			2012	\$12.69 \$15.31
			2010	\$1.45
			2009	\$20.38
			2009	\$9.09
			2007	\$8.39
			2006	\$5.02
			2005	\$10.31
			2004	\$5.55
			2004	\$5.65
			2002	\$5.03 \$6.47
			2002	\$6.90
			2000	\$3.68
			1999	\$3.31
			1333	φ3.31



Fund Revenue Distribution For Period

From 05-01-2022 To 05-31-2022

ONEGON			F10111 05-01-2022 10 05-31-2022		
District	Fund	Account	Description	Year	Period Revenue
		48-4180-27102	Interest Revenue	1998	\$6.77
				1997	\$6.45
				1996	\$28.74
				1995	\$7.46
				1994	\$8.10
			B () 11	1993	\$10.61
		48-4180-27103	Refund Interest Revenue	2022	(\$208.30)
				Fund Total:	\$563,513.51
				District Total:	\$563,513.51
				Totals by Year: 2022	(\$208.30)
				2021	\$537,401.33
				2020	\$10,305.53
				2019	\$5,959.54
				2018	\$9,120.56
				2017	\$412.86
				2016	\$125.10
				2015	\$77.69
				2014	\$56.28
				2013	\$2.40
				2012	\$25.10
				2011	\$28.58
				2010	\$2.60
				2009	\$35.07
				2008	\$15.22
				2007	\$13.59
				2006	\$7.93
				2005	\$15.93
				2004	\$8.39
				2003	\$8.38
				2002	\$9.43
				2001	\$9.90
				2000	(\$0.51)
				1999	(\$10.55)
				1998	\$9.34
				1997	\$8.80
				1996	\$38.71
				1995	\$9.97
				1994	\$10.72

1993

\$13.92



LANE COUNTY

Fund Revenue Distribution For Period

District Fund	d Account	Description	Year	Period Revenue
LANE EDUCA	TION SERVICE DISTRICT			
05-0	000 LANE EDUCATION SERV	ICE DISTRICT		
	05-0000-27101	Revenue	2021	\$123,700.95
			2020	\$2,043.54
			2019	\$1,250.50
			2018	\$1,749.13
			2017	\$72.62
			2016	\$20.67
			2015	\$12.27
			2014	\$7.99
			2013	\$0.31
			2012	\$3.14
			2011	\$3.35
			2010	\$0.29
			2009	\$3.80
			2008	\$1.55
			2007	\$1.40
			2006	\$0.76
			2005	\$1.42
			2004	\$0.71
			2003	\$0.69
			2002	\$0.75
			2001	\$0.78
			2000	(\$1.06)
			1999	(\$3.47)
			1998	\$0.63
			1997	\$0.61
			1996	\$2.58
			1995	\$0.63
			1994	\$0.94
			1993	\$1.19
	05-0000-27102	Interest Revenue	2021	\$595.63
			2020	\$324.27
			2019	\$320.35
			2018	\$643.17
			2017	\$35.46
			2016	\$12.24
			2015	\$8.71
			2014	\$6.46
			2013	\$0.31
			2012	\$3.30
			2011	\$3.86
			2010	\$0.38
			2009	\$5.30
			2008	\$2.36
			2007	\$2.24
			2006	\$1.31
			2005	\$2.59
			2004	\$1.39
			2003	\$1.43
			2002	\$1.62
			2001	\$1.78
			2000	\$0.94
			1999	\$0.83



Fund Revenue Distribution For Period

From 05-01-2022 To 05-31-2022

1998 \$1.67 1997 \$1.66 1996 \$7.43 1995 \$1.86 1995 \$1.86 1995 \$1.86 1995 \$1.86 1995 \$1.86 1995 \$1.86 1994 \$2.20 1993 \$3.80 1993 \$3.80 1995 \$1.86 1995 \$1.86 1995 \$1.86 1995 \$1.86 1995 \$1.86 1995 \$1.86 1995 \$1.86 1995 \$1.80 1993 \$3.80 \$1.80 1995 \$1.80 1995 \$1.80 1995 \$1.80 1995 \$1.80 1995 \$1.80 1995 \$1.570 \$1.80 1995 \$1.570 \$1.5	District F	Fund	Account	Description	Year	Period Revenue
1996 \$7.43 1995 \$1.86 1995 \$1.86 1995 \$1.86 1995 \$1.86 1995 \$1.86 1995 \$1.86 1995 \$1.86 1995 \$1.80 1993 \$3.80 1993 \$3.80 1993 \$3.80 1995 \$1.80 \$			05-0000-27102	Interest Revenue	1998	\$1.67
1995 \$1.86 1994 \$2.90 1993 \$3.80 1995 \$1.86 1994 \$2.90 1993 \$3.80 1995 \$1.86 1995 \$1.00 \$1.86 1995 \$1.00 \$1.9					1997	\$1.66
1994 \$2.20 \$3.80						
Section Sect						
New Content						
Fund Total: \$130,825,99 District Total: \$130,825,99 Totals by Year: 2022 (\$47,93) 2021 \$124,296,58 2020 \$2,367,81 2019 \$1,570,85 2018 \$2,392,30 2017 \$108,08 2016 \$32,91 2015 \$20,98 2014 \$14,45 2013 \$0,62 2012 \$6,44 2011 \$7,21 2010 \$0,67 2009 \$3,10 2008 \$3,91 2007 \$3,84 2006 \$2,07 2006 \$2,07 2007 \$3,64 2007 \$3,64 2007 \$3,64 2007 \$3,64 2008 \$2,07 2009 \$3,10 2007 \$3,64 2007 \$3,64 2007 \$3,64 2007 \$3,64 2008 \$2,07 2009 \$3,04 2009 \$3,04 2000 \$2,07 2001 \$2,56 2000 \$3,21 2001 \$2,56 2000 \$3,20 1999 \$3,20 1999 \$3,20 1999 \$3,20 1999 \$3,20 1999 \$3,20 1999 \$3,20 1999 \$3,20 1999 \$3,20 1997 \$2,27 1996 \$3,00 1997 \$2,27 1996 \$3,00 1997 \$2,27 1996 \$3,00 1997 \$2,27 1996 \$3,00 1997 \$2,27 1996 \$3,00 1997 \$2,27 1996 \$3,00 1997 \$2,27 1996 \$3,00 1997 \$2,27 1996 \$3,00 1997 \$2,27 1996 \$3,00 1997 \$2,27 1996 \$3,00 1997 \$2,27 1996 \$3,00 1997 \$2,27 1996 \$3,00 1997 \$2,27 1998 \$2,30 1997 \$2,27 1998 \$2,30 1997 \$2,27 1998 \$2,30 1997 \$2,27 1998 \$2,30 1997 \$2,27 1998 \$2,30 1997 \$2,27 1998 \$2,30 1997 \$2,27 1998 \$2,30 1997 \$2,27 1998 \$2,30 1997 \$2,27 1998 \$2,30 1997 \$2,27 1998 \$2,30 1997 \$2,27 1998 \$2,30 1997 \$2,27 1998 \$2,30 1997 \$2,27 1998 \$2,30 1997 \$2,27 1998 \$2,30 1997 \$2,27 1998 \$2,30 1997 \$2,27 1998 \$2,30 1997 \$2,27 1998 \$2,30 1997 \$2,27 1998 \$2,30 1998 \$2,30 1998 \$2,30 1997 \$2,27 1998 \$2,20 2008 \$2,30 2008 \$						
District Total: \$130,825,99 Totals by Year: 2022 (\$47,93) 2021 \$124,296,58 2020 \$2,367,81 2019 \$1,570,85 2018 \$2,392,30 2017 \$108,08 2016 \$32,91 2015 \$20,98 2014 \$14,45 2013 \$0,62 2012 \$6,44 2011 \$7,21 2010 \$0,67 2009 \$9,10 2008 \$3,91 2007 \$3,64 2007 \$3,64 2008 \$3,91 2007 \$3,24 2006 \$2,07 2006 \$2,07 2007 \$3,24 2008 \$3,21 2009 \$4,01 2000 \$2,27 2001 \$2,56 2000 (\$0,12) 1999 \$2,27 1998 \$2,30 1997 \$2,27 1996 \$10,01 1997 \$2,27 1996 \$10,01 1997 \$2,27 1996 \$10,01 1997 \$2,27 1996 \$10,01 1997 \$2,27 1996 \$10,01 1997 \$2,27 1996 \$10,01 1997 \$2,27 1996 \$10,01 1997 \$2,27 1996 \$10,01 1997 \$2,27 1996 \$10,01 1997 \$2,27 1996 \$10,01 1997 \$2,27 1996 \$10,01 1997 \$2,27 1996 \$10,01 1997 \$2,27 1996 \$10,01 1997 \$2,27 1996 \$10,01 1997 \$2,27 1996 \$10,01 1997 \$2,27 1996 \$10,01 1997 \$2,27 1997 \$2,27 1998 \$2,30 1997 \$2,27 1998 \$2,30 1997 \$2,27 1998 \$2,30 1997 \$2,27 1998 \$2,30 1997 \$2,27 1998 \$2,30 1997 \$2,27 1998 \$2,30 1997 \$2,27 1998 \$2,30 1997 \$2,27 1998 \$2,30 1997 \$2,27 1998 \$2,30 1997 \$2,27 1998 \$2,30 1997 \$2,27 1998 \$2,30 1997 \$2,27 1998 \$2,30 1997 \$2,27 1998 \$2,20 1998 \$2,30 1997 \$2,27 1998 \$2,20 1998 \$2,30 1997 \$2,27 1998 \$2,20 1998 \$2,20 1998 \$2,20 1998 \$2,20 1998 \$2,20 1998 \$2,20 1998 \$2,20 1998 \$2,20 1999 \$2,20 1990 \$2,20 1990 \$2,20 1990 \$2,20 1990 \$2,20 1990 \$2,20 1990 \$2,20 1990 \$2,20 1990 \$2,20 1990 \$2,20 1990 \$2,20 1990 \$2,20 2000 \$2,20 2000 \$2,20 2000 \$2,20 2000 \$2,20 2000 \$2,20 2000 \$2,20 2000 \$2,20 2000 \$2,20 2000 \$2,20 2000 \$2,20 2000 \$2,20 2000 \$2,20 2000 \$2,20 2000 \$2,20 2000 \$2,20 2000 \$2,20 2000 \$2,20 20			05-0000-27103	Refund Interest Revenue	2022	(\$47.93)
Totals by Year: 2022 (\$47.93) 2020 \$124,296.58 2020 \$2,367.81 2019 \$1,570.85 2018 \$2,392.30 2017 \$108.08 2016 \$32.91 2015 \$20.98 2014 \$14.45 2013 \$0.62 2012 \$6.44 2011 \$7.21 2009 \$9.10 2009 \$9.91 2007 \$3.64 2007 \$3.64 2007 \$3.64 2007 \$3.44 2008 \$3.91 2009 \$9.10 2000 \$2.07 2001 \$2.00 \$2.00 \$2.07 2001 \$2.00 \$2.00 \$2.12 2001 \$2.56 2002 \$2.37 2001 \$2.56 2002 \$2.37 2003 \$2.12 1999 \$2.27					Fund Total:	\$130,825.99
2021 \$124,296.58					District Total:	\$130,825.99
2021 \$124,296.58					Totals by Year: 2022	(\$47.93)
2020 \$2,367.81 2019 \$1,570.85 2018 \$2,392.30 2017 \$108.08 2016 \$32.91 2015 \$20.98 2014 \$11.45 2013 \$0.62 2012 \$6.44 2011 \$7.21 2010 \$0.67 2009 \$9.10 2008 \$3.91 2007 \$3.64 2007 \$3.64 2006 \$2.07 2005 \$4.01 2004 \$2.10 2004 \$2.10 2005 \$4.01 2006 \$2.27 2007 \$2.56 2000 \$2.37 2001 \$2.56 2000 \$0.10 1999 \$2.64 1998 \$2.30 1997 \$2.27 1996 \$1.001 1996 \$1.001 1996 \$1.001 1996 \$1.001 1996 \$1.001 1996 \$1.001 1996 \$1.001 1996 \$1.001 1996 \$1.001 1996 \$1.001 1996 \$1.001 1996 \$1.001 1996 \$1.001 1996 \$1.001 1996 \$1.001 1996 \$1.001 1996 \$1.001 1996 \$1.001 1996 \$1.001 1997 \$2.24 1998 \$1.001 1996 \$1.001 1997 \$2.24 1998 \$1.001 1908 \$1.001 1908						
2019 \$1,570.85 2018 \$2,392.30 2017 \$108.08 2016 \$32.91 2015 \$20.98 2014 \$14.45 2013 \$0.62 2012 \$6.44 2011 \$7.21 2010 \$0.67 2009 \$9.10 2008 \$3.91 2007 \$3.64 2006 \$2.07 2005 \$4.01 2006 \$2.27 2007 \$3.64 2008 \$3.91 2007 \$3.64 2008 \$2.27 2009 \$2.27 2001 \$2.56 2002 \$2.37 2001 \$2.56 2000 \$0.12 1999 \$2.64 1998 \$2.30 1997 \$2.27 1996 \$10.01 1996 \$10.01 1996 \$10.01 1996 \$10.01 1996 \$10.01 1996 \$10.01 1996 \$10.01 1996 \$10.01 1996 \$10.01 1996 \$10.01 1996 \$10.01 1996 \$10.01 1995 \$2.49						
2018 \$2,392.30 2017 \$108.08 2016 \$32.91 2015 \$20.98 2014 \$14.45 2013 \$0.62 2012 \$6.44 2011 \$7.21 2010 \$0.67 2009 \$9.10 2008 \$3.91 2007 \$3.64 2007 \$3.64 2007 \$3.64 2007 \$3.64 2006 \$2.07 2009 \$9.10 2008 \$3.91 2007 \$3.64 2006 \$2.07 2005 \$4.01 2004 \$2.10 2003 \$2.12 2002 \$2.37 2001 \$2.56 2002 \$2.37 2001 \$2.56 2000 \$0.12 1999 \$2.27 1998 \$2.20 1997 \$2.27 1996 \$10.01 1995 \$2.49 1996 \$10.01 199						
2017 \$108.08						
2016 \$32.91 2015 \$20.98 2014 \$14.45 2013 \$0.62 2012 \$6.44 2011 \$7.21 2010 \$0.67 2009 \$9.10 2008 \$3.91 2007 \$3.64 2006 \$2.07 2005 \$4.01 2004 \$2.10 2004 \$2.10 2003 \$2.12 2002 \$2.37 2001 \$2.56 2000 \$(\$0.12) 1999 \$(\$2.64) 1999 \$2.27 1996 \$10.01 1995 \$2.49						
2015 \$20.98 2014 \$14.45 2013 \$0.62 2012 \$6.44 2011 \$7.21 2010 \$0.67 2009 \$9.10 2008 \$3.91 2007 \$3.64 2006 \$2.07 2005 \$4.01 2004 \$2.10 2004 \$2.10 2004 \$2.10 2004 \$2.10 2004 \$2.10 2005 \$4.01 2003 \$2.12 2002 \$2.37 2001 \$2.56 2000 \$(\$0.12) 1999 \$(\$2.64) 1999 \$2.27 1996 \$10.01 1995 \$2.49						
2014 \$14.45 2013 \$0.62 2012 \$6.44 2011 \$7.21 2010 \$0.67 2009 \$9.10 2008 \$3.91 2007 \$3.64 2006 \$2.07 2005 \$4.01 2004 \$2.10 2003 \$2.12 2002 \$2.37 2001 \$2.56 2000 \$(\$0.12) 1999 \$(\$2.64) 1998 \$2.30 1997 \$2.27 1996 \$10.01 1995 \$2.49						
2013 \$0.62 2012 \$6.44 2011 \$7.21 2010 \$0.67 2009 \$9.10 2008 \$3.91 2007 \$3.64 2006 \$2.07 2005 \$4.01 2004 \$2.10 2003 \$2.12 2002 \$2.37 2001 \$2.56 2000 (\$0.12) 1999 (\$2.64) 1998 \$2.30 1997 \$2.27 1996 \$10.01 1995 \$2.49						
2012 \$6.44 2011 \$7.21 2010 \$0.67 2009 \$9.10 2008 \$3.91 2007 \$3.64 2006 \$2.07 2005 \$4.01 2004 \$2.10 2003 \$2.12 2002 \$2.37 2001 \$2.56 2000 \$(\$0.12) 1999 \$2.30 1997 \$2.27 1996 \$10.01 1995 \$2.49						
2011 \$7.21 2010 \$0.67 2009 \$9.10 2008 \$3.91 2007 \$3.64 2006 \$2.07 2005 \$4.01 2004 \$2.10 2003 \$2.12 2002 \$2.37 2001 \$2.56 2000 (\$0.12) 1999 (\$2.64) 1998 \$2.30 1997 \$2.27 1996 \$10.01 1995 \$2.49					2012	
2010 \$0.67 2009 \$9.10 2008 \$3.91 2007 \$3.64 2006 \$2.07 2005 \$4.01 2004 \$2.10 2003 \$2.12 2002 \$2.37 2001 \$2.56 2000 (\$0.12) 1999 (\$2.64) 1998 \$2.30 1997 \$2.27 1996 \$10.01						
2009 \$9.10 2008 \$3.91 2007 \$3.64 2006 \$2.07 2006 \$2.07 2005 \$4.01 2004 \$2.10 2003 \$2.12 2002 \$2.37 2001 \$2.56 2000 \$0.12 1999 \$2.64 1998 \$2.30 1997 \$2.27 1996 \$10.01 1995 \$2.49						
2008 \$3.91 2007 \$3.64 2006 \$2.07 2005 \$4.01 2004 \$2.10 2003 \$2.12 2002 \$2.37 2001 \$2.56 2000 (\$0.12) 1999 (\$2.64) 1998 \$2.30 1997 \$2.27 1996 \$10.01 1995 \$2.49						
2007 \$3.64 2006 \$2.07 2005 \$4.01 2004 \$2.10 2003 \$2.12 2002 \$2.37 2001 \$2.56 2000 (\$0.12) 1999 (\$2.64) 1998 \$2.30 1997 \$2.27 1996 \$10.01 1995 \$2.49						
2006 \$2.07 2005 \$4.01 2004 \$2.10 2003 \$2.12 2002 \$2.37 2001 \$2.56 2000 (\$0.12) 1999 (\$2.64) 1998 \$2.30 1997 \$2.27 1996 \$10.01 1995 \$2.49						
2005 \$4.01 2004 \$2.10 2003 \$2.12 2002 \$2.37 2001 \$2.56 2000 (\$0.12) 1999 (\$2.64) 1998 \$2.30 1997 \$2.27 1996 \$10.01 1995 \$2.49						
2004 \$2.10 2003 \$2.12 2002 \$2.37 2001 \$2.56 2000 (\$0.12) 1999 (\$2.64) 1998 \$2.30 1997 \$2.27 1996 \$10.01 1995 \$2.49						
2003 \$2.12 2002 \$2.37 2001 \$2.56 2000 (\$0.12) 1999 (\$2.64) 1998 \$2.30 1997 \$2.27 1996 \$10.01 1995 \$2.49						
2002 \$2.37 2001 \$2.56 2000 (\$0.12) 1999 (\$2.64) 1998 \$2.30 1997 \$2.27 1996 \$10.01 1995 \$2.49						
2001 \$2.56 2000 (\$0.12) 1999 (\$2.64) 1998 \$2.30 1997 \$2.27 1996 \$10.01 1995 \$2.49						
2000 (\$0.12) 1999 (\$2.64) 1998 \$2.30 1997 \$2.27 1996 \$10.01 1995 \$2.49						
1999 (\$2.64) 1998 \$2.30 1997 \$2.27 1996 \$10.01 1995 \$2.49						
1998 \$2.30 1997 \$2.27 1996 \$10.01 1995 \$2.49						(\$2.64)
1997 \$2.27 1996 \$10.01 1995 \$2.49						
1996 \$10.01 1995 \$2.49						
1995 \$2.49						

1993

\$4.99



LANE COUNTY

Fund Revenue Distribution For Period

District F	und Account	Description	Year	Period Revenue
	COUNTY SCHOOL DISTRICT 143			
4	5-4143 LINCOLN COUNTY SCH	IOOL DISTRICT		
	45-4143-27101	Revenue	2021	\$4,123.45
			2020	\$69.28
			2019	\$41.06
			2018	\$59.30
			2017	\$2.45
			2016	\$0.69
			2015	\$0.42
			2014	\$0.27
			2012	\$0.09
			2011	\$0.11
			2009	\$0.13
			2008	\$0.05
			2007	\$0.04
			2006	\$0.02
			2005	\$0.04
			2004	\$0.02
			2003	\$0.02
			2002	\$0.02
			2001	\$0.02
			2000	(\$0.04)
			1999	(\$0.12)
			1998	\$0.02
			1997	\$0.02
			1996	\$0.09
			1995	\$0.02
			1994	\$0.03
			1993	\$0.03
	45-4143-27102	Interest Revenue	2021	\$19.85
			2020	\$11.02
			2019	\$10.53
			2018	\$21.81
			2017	\$1.20
			2016	\$0.42
			2015	\$0.30
			2014	\$0.21
			2012	\$0.09
			2011	\$0.13
			2010	\$0.01
			2009	\$0.20
			2008	\$0.08
			2007	\$0.07
			2006	\$0.05
			2005	\$0.09
			2004	\$0.04
			2003	\$0.04
			2002	\$0.05
			2001	\$0.06
			2000	\$0.03
			1999	\$0.03
			1998	\$0.06
			1997	\$0.06
			1996	\$0.27



Fund Revenue Distribution For Period

Note of Name Quartication Year Period Revenue 1995 0.007 1994 50.00 1994 50.00 1994 50.00 1994 50.00 1994 50.00 1994 50.00 1998 50.01 10.00	COUNTY			From 05-01-2022 To 05-31-2022		
1994 \$0.09 1993 \$0.11	District	Fund	Account	Description	Year	Period Revenue
45-4143-27103 Refund Interest Revenue 1993 \$0.162 Fund Total: \$4,362.88 A5-4165 LINCOLN COUNTY SCHOOL DISTRICT 165 1999 \$4,362.88 A5-4165-27101 Revenue 2000 1999 \$0.001 A5-4165-27102 Interest Revenue 2001 2000 \$0.001 A5-4165-27102 Interest Revenue 2001 2000 \$0.001 A5-4165-27102 Interest Revenue 2001 2000 \$0.001 A5-4165-27102 Interest Revenue 2002 \$0.001 A5-4165-27102 Interest Revenue 2001 2000 \$0.001 A5-4165-27102 Interest Revenue 2001 2001 2001 A5-4165-27102 Interest Revenue 2002 \$0.001 A5-4165-27102 Interest Revenue 2001 2001 A5-4165-27102 Interest Revenue 2002 \$0.001 A5-4165-27102 A5-4165-27102 \$0.001 A5-4165-27102 Interest Revenue 2002 \$0.001 A5-4165-27102			45-4143-27102	Interest Revenue	1995	\$0.07
1-1					1994	
Fund Total						
45-4165 LINCOLN COUNTY SCHOOL DISTRICT 165 45-4165-27101 Revenue 2000 (\$0.01) 45-4165-27102 Interest Revenue 2000 \$0.01 45-4165-27102 Interest Revenue 2001 \$0.01 1996 \$0.02 2001 \$0.01 1996 \$0.02 1995 \$0.01 1996 \$0.02 1995 \$0.01 1996 \$0.02 1995 \$0.01 1996 \$0.02 1995 \$0.01 1998 \$0.01 1998 \$0.01 1998 \$0.01 1998 \$0.01 1998 \$0.01 1998 \$0.01 1998 \$0.01 1998 \$0.01 1998 \$0.01 1998 \$0.01 1998 \$0.01 1998 \$0.01 1998 \$0.01 1998 \$0.01 1998 \$0.01 1998 \$0.01 1999 \$0.00 1999 \$0.0			45-4143-27103	Refund Interest Revenue	2022	(\$1.62)
45-4165-27101 Revenue 2000 (\$0.01) 45-4165-27102 Interest Revenue 2002 \$0.01 45-4165-27102 Interest Revenue 2002 \$0.01 2000 \$0.01 1996 \$0.02 1995 \$0.02 1995 \$0.01 1993 \$0.02 1995 \$0.01 1993 \$0.01 1993 \$0.00 Totals by Year: 2022 \$(\$1.62) 2021 \$4,143.30 2020 \$80.30 2019 \$51.59 2018 \$81.11 2017 \$3.65 2016 \$1.11 2017 \$3.65 2016 \$1.11 2017 \$3.65 2016 \$1.11 30.24 2019 \$0.33 20					Fund Total:	\$4,362.88
1996 \$0.02 1996 \$0.01 1996 \$0.01 1996 \$0.01 \$0.01 \$0.01 \$0.01 \$0.01 \$0.01 \$0.02 \$0.05 1996 \$0.02 \$0.05 1996 \$0.02 \$0.05 1996 \$0.02 \$0.05 1995 \$0.01 \$0.05 \$0.0		45-4165				
1996 \$0.01 \$0.00 \$0.01 \$0.00 \$0.01 \$0.00 \$0.01 \$0.00 \$0.01 \$0.00 \$0.01 \$0.00 \$0.01 \$0.00 \$0.01 \$0.00 \$0.01 \$0.00 \$0.01 \$0.00 \$0.01 \$0.00 \$0.01 \$0.00 \$0.01 \$0.00 \$0.01 \$0.00 \$0.01 \$0.00 \$0.01 \$0.00 \$0.01 \$0.00 \$0.01 \$0.00 \$0.01 \$0.00			45-4165-27101	Revenue		
A5-4165-27102 Interest Revenue 2002 \$0.01 \$0.01 \$0.01 \$0.01 \$0.01 \$1996 \$0.02 \$0.01 \$1996 \$0.02 \$1995 \$0.01 \$1994 \$0.01 \$1994 \$0.01 \$1994 \$0.01 \$1994 \$0.06 \$1995 \$0.08 \$1995 \$0.08 \$1995 \$0.08 \$1995 \$0.08 \$1995 \$0.08 \$1995 \$0.08 \$1995 \$0.08 \$1995 \$0.08 \$1995 \$0.08 \$1997 \$0.08 \$1						
2001 \$0.01 2000 \$0.01 1996 \$0.02 1995 \$0.01 1994 \$0.01 1993 \$0.01 1993 \$0.01 1993 \$0.01 1993 \$0.01 1993 \$0.06 \$0.02						
2000 \$0.01 1996 \$0.02 1995 \$0.01 1994 \$0.01 1993 \$0.01 1993 \$0.01 1993 \$0.01 1993 \$0.01 1993 \$0.01 1994 \$0.06 1995 \$0.02 1995 \$0.02 \$1.02 100 \$0.02 100 \$0.03 100 \$0.04 100 \$0.04 100 \$0.04 100 \$0.05 100 \$0			45-4165-27102	Interest Revenue		
1996 \$0.02 1997 \$0.01 1994 \$0.01 1993 \$0.01 Fund Total:						
1995 \$0.01 1994 \$0.01 1993 \$0.01 1993 \$0.01 1993 \$0.01 1993 \$0.01 1995 \$0.06 10 10 10 10 10 10 10						
1994 \$0.01 1993 \$0.01 Fund Total: \$0.06 District Total: \$4,362.94 Totals by Year: 2022 \$1,62) 2021 \$4,143.03 2020 \$80.30 2019 \$51.59 2018 \$81.11 2017 \$3.65 2016 \$1.11 2015 \$0.72 2014 \$0.48 2012 \$0.18 2015 \$0.72 2014 \$0.48 2012 \$0.18 2011 \$0.24 2010 \$0.01 2009 \$0.33 2008 \$0.13 2007 \$0.11 2006 \$0.07 2005 \$0.13 2004 \$0.06 2003 \$0.06 2004 \$0.06 2005 \$0.13 2006 \$0.07 2007 \$0.11 2006 \$0.07 2007 \$0.11 2006 \$0.07 2007 \$0.11 2008 \$0.03 2009 \$0.03 30.06 2000 \$0.09 2000 \$0.001 1999 \$0.011 1998 \$0.08 1997 \$0.08 1996 \$0.03 1997 \$0.08 1996 \$0.03 1997 \$0.08 1996 \$0.03 1997 \$0.08 1996 \$0.03 1997 \$0.08 1998 \$0.08 1997 \$0.08 1997 \$0.08 1996 \$0.03 1997 \$0.08 1997 \$0.08 1997 \$0.08 1997 \$0.08 1997 \$0.08 1998 \$0.08 1997 \$0.08						
Totals by Year: 2022 \$4,143,30 Totals by Year: 2022 \$4,143,30 2021 \$4,143,30 2020 \$80,30 2019 \$51,59 2018 \$81,11 2017 \$3,65 2016 \$1,11 2015 \$0,72 2014 \$0,48 2012 \$0,18 2011 \$0,24 2010 \$0,01 2009 \$0,33 2008 \$0,13 2007 \$0,11 2006 \$0,07 2006 \$0,07 2006 \$0,07 2007 \$0,11 2008 \$0,13 2009 \$0,33 2000 \$0,00 2000						
Fund Total: \$0.06						
District Total: \$4,362.94 Totals by Year: 2022 (\$1.62) 2021 \$4,143.30 2020 \$80.30 2019 \$51.59 2018 \$81.11 2017 \$3.65 2016 \$1.11 2015 \$0.72 2014 \$0.48 2012 \$0.18 2011 \$0.24 2010 \$0.01 2009 \$0.33 2008 \$0.13 2007 \$0.11 2006 \$0.07 2005 \$0.13 2004 \$0.06 2003 \$0.06 2003 \$0.06 2004 \$0.06 2005 \$0.13 2006 \$0.07 2007 \$0.11 1998 \$0.08 1997 \$0.08 1997 \$0.08 1997 \$0.08 1997 \$0.08 1997 \$0.08 1997 \$0.08 1997 \$0.08 1997 \$0.08 1996 \$0.39 1996 \$0.39 1996 \$0.39 1996 \$0.39 1996 \$0.39 1996 \$0.39 1997 \$0.08 1997 \$0.08 1997 \$0.08 1997 \$0.08 1997 \$0.08 1997 \$0.08 1996 \$0.39 1996 \$0.39 1997 \$0.08					_	
Totals by Year: 2022 (\$1.62) 2021 \$4,143.30 2020 \$80.30 2019 \$51.59 2018 \$81.11 2017 \$3.65 2016 \$1.11 2015 \$0.72 2014 \$0.48 2012 \$0.18 2011 \$0.24 2010 \$0.01 2009 \$0.33 2008 \$0.13 2007 \$0.11 2006 \$0.07 2005 \$0.13 2007 \$0.11 2006 \$0.07 2005 \$0.13 2004 \$0.06 2002 \$0.08 2004 \$0.06 2003 \$0.06 2002 \$0.08 2001 \$0.09 2000 (\$0.01) 1999 (\$0.11) 1999 (\$0.11) 1999 (\$0.11) 1998 \$0.08 1997 \$0.08						
2021 \$4,143.30					District Total:	\$4,362.94
2020					-	(\$1.62)
2019 \$51.59						
2018 \$81.11 2017 \$3.65 2016 \$1.11 2015 \$0.72 2014 \$0.48 2012 \$0.18 2011 \$0.24 2010 \$0.01 2009 \$0.33 2008 \$0.13 2007 \$0.11 2006 \$0.07 2005 \$0.13 2004 \$0.06 2003 \$0.06 2002 \$0.08 2001 \$0.09 2000 \$0.010 1999 \$0.11 2006 \$0.07 2005 \$0.13 2004 \$0.06 2003 \$0.06 2002 \$0.08 2002 \$0.08 2001 \$0.09 2000 \$0.011 1999 \$0.011 1999 \$0.011 1999 \$0.011 1999 \$0.011 1999 \$0.011 1999 \$0.011 1999 \$0.011 1999 \$0.011 1999 \$0.011 1999 \$0.011 1999 \$0.011 1999 \$0.011 1999 \$0.011 1999 \$0.011 1999 \$0.011 1999 \$0.011 1999 \$0.011 1996 \$0.039 1995 \$0.010 1995						
2017 \$3.65						
2016 \$1.11 2015 \$0.72 2014 \$0.48 2012 \$0.18 2011 \$0.24 2010 \$0.01 2009 \$0.33 2008 \$0.13 2007 \$0.11 2006 \$0.07 2005 \$0.13 2004 \$0.06 2003 \$0.06 2003 \$0.06 2002 \$0.08 2001 \$0.09 2001 \$0.09 2000 (\$0.01) 1999 (\$0.11) 1998 \$0.08 1997 \$0.08 1996 \$0.39 1996 \$0.39					2018	\$81.11
2015 \$0.72 2014 \$0.48 2012 \$0.18 2011 \$0.24 2010 \$0.01 2009 \$0.33 2008 \$0.13 2007 \$0.11 2006 \$0.07 2005 \$0.13 2004 \$0.06 2003 \$0.06 2003 \$0.06 2002 \$0.08 2001 \$0.09 2000 \$(\$0.01) 1999 \$(\$0.11) 1998 \$0.08 1997 \$0.08 1996 \$0.39 1996 \$0.39					2017	\$3.65
2014 \$0.48 2012 \$0.18 2011 \$0.24 2010 \$0.01 \$0.01 2009 \$0.33 2008 \$0.13 2007 \$0.11 \$0.26 \$0.07 \$0.11 \$0.06 \$0.07 \$0.15 \$0.06 \$0.07 \$0.15 \$0.06 \$0.07 \$0.16 \$0.06 \$0.07 \$0.06 \$0.06 \$0.07 \$0.06 \$0.07 \$0.08 \$0.08 \$0.08 \$0.08 \$0.08 \$0.09 \$0.09 \$0.01 \$0.09 \$0.01 \$0.09 \$0.01 \$0.09 \$0.01 \$0.09 \$0.01 \$0.09 \$0.01 \$0.09 \$0.08 \$0.					2016	\$1.11
2012 \$0.18 2011 \$0.24 2010 \$0.01 2009 \$0.33 2008 \$0.13 2007 \$0.11 2006 \$0.07 2005 \$0.13 2004 \$0.06 2003 \$0.06 2003 \$0.06 2002 \$0.08 2001 \$0.09 2000 (\$0.01) 1999 (\$0.11) 1998 \$0.08 1997 \$0.08 1997 \$0.08 1996 \$0.39 1996 \$0.39					2015	\$0.72
2011 \$0.24 2010 \$0.01 2009 \$0.33 2008 \$0.13 2007 \$0.11 2006 \$0.07 2005 \$0.13 2004 \$0.06 2003 \$0.06 2002 \$0.08 2001 \$0.09 2000 \$(\$0.01) 1999 \$(\$0.11) 1998 \$0.08 1997 \$0.08 1996 \$0.39 1995 \$0.10					2014	\$0.48
2010 \$0.01					2012	\$0.18
2009 \$0.33 2008 \$0.13 2007 \$0.11 2006 \$0.07 2005 \$0.13 2004 \$0.06 2003 \$0.06 2002 \$0.08 2001 \$0.09 2000 (\$0.01) 1999 (\$0.11) 1998 \$0.08 1997 \$0.08 1996 \$0.39 1995 \$0.10					2011	\$0.24
2008 \$0.13 2007 \$0.11 2006 \$0.07 2005 \$0.13 2004 \$0.06 2003 \$0.06 2002 \$0.08 2001 \$0.09 2000 (\$0.01) 1999 (\$0.11) 1998 \$0.08 1997 \$0.08 1996 \$0.39 1995 \$0.10					2010	\$0.01
2007 \$0.11 2006 \$0.07 2005 \$0.13 2004 \$0.06 2003 \$0.06 2002 \$0.08 2001 \$0.09 2000 (\$0.01) 1999 (\$0.11) 1998 \$0.08 1997 \$0.08 1996 \$0.39 1995 \$0.10					2009	\$0.33
2006 \$0.07 2005 \$0.13 2004 \$0.06 2003 \$0.06 2002 \$0.08 2001 \$0.09 2000 (\$0.01) 1999 (\$0.11) 1998 \$0.08 1997 \$0.08 1996 \$0.39 1995 \$0.10					2008	\$0.13
2005 \$0.13 2004 \$0.06 2003 \$0.06 2002 \$0.08 2001 \$0.09 2000 (\$0.01) 1999 (\$0.11) 1998 \$0.08 1997 \$0.08 1996 \$0.39 1995 \$0.10					2007	\$0.11
2004 \$0.06 2003 \$0.06 2002 \$0.08 2001 \$0.09 2000 (\$0.01) 1999 (\$0.11) 1998 \$0.08 1997 \$0.08 1996 \$0.39 1995 \$0.10					2006	\$0.07
2003 \$0.06 2002 \$0.08 2001 \$0.09 2000 (\$0.01) 1999 (\$0.11) 1998 \$0.08 1997 \$0.08 1996 \$0.39 1995 \$0.10					2005	\$0.13
2002 \$0.08 2001 \$0.09 2000 (\$0.01) 1999 (\$0.11) 1998 \$0.08 1997 \$0.08 1996 \$0.39 1995 \$0.10					2004	\$0.06
2002 \$0.08 2001 \$0.09 2000 (\$0.01) 1999 (\$0.11) 1998 \$0.08 1997 \$0.08 1996 \$0.39 1995 \$0.10					2003	\$0.06
2001 \$0.09 2000 (\$0.01) 1999 (\$0.11) 1998 \$0.08 1997 \$0.08 1996 \$0.39 1995 \$0.10						
2000 (\$0.01) 1999 (\$0.11) 1998 \$0.08 1997 \$0.08 1996 \$0.39 1995 \$0.10						
1999 (\$0.11) 1998 \$0.08 1997 \$0.08 1996 \$0.39 1995 \$0.10						
1998 \$0.08 1997 \$0.08 1996 \$0.39 1995 \$0.10						
1997 \$0.08 1996 \$0.39 1995 \$0.10						
1996 \$0.39 1995 \$0.10						
1995 \$0.10						

1993

\$0.15



Fund Revenue Distribution For Period

District	Fund	Account	Description	Year	Period Revenue
LINN-BE	ENTON-L	INCOLN ESD			
	45-4170	LINN-BENTON-LINCOLN ESD			
		45-4170-27101	Revenue	2021	\$501.73
				2020	\$8.20
				2019	\$4.99
				2018	\$7.08
				2017	\$0.29
				2016	\$0.09
				2015	\$0.05
				2014	\$0.03
				2012	\$0.01
				2011	\$0.01
				2009	\$0.01
				2000	(\$0.01)
				1999	(\$0.02)
				1996	\$0.01
		45-4170-27102	Interest Revenue	2021	\$2.40
				2020	\$1.30
				2019	\$1.31
				2018	\$2.63
				2017	\$0.13
				2016	\$0.05
				2015	\$0.03
				2014	\$0.03
				2012	\$0.01
				2011	\$0.01
				2009	\$0.02
				2007	\$0.01
				2006	\$0.01
				2005	\$0.01
				2004	\$0.01
				2003	\$0.01
				2002	\$0.01
				2001	\$0.01
				2000	\$0.01
				1999	\$0.01
				1998	\$0.01
				1997	\$0.01
				1996	\$0.03
				1995	\$0.01
				1994	\$0.01
		45-4170-27103	Refund Interest Revenue	2022	(\$0.19)
				Fund Total:	\$530.36



Fund Revenue Distribution For Period

From 05-01-2022 To 05-31-2022

District	Fund	Account	Description	Year	Period Revenue
			District	Total:	\$530.36
			Totals by Year:	2022	(\$0.19)
				2021	\$504.13
				2020	\$9.50
				2019	\$6.30
				2018	\$9.71
				2017	\$0.42
				2016	\$0.14
				2015	\$0.08
				2014	\$0.06
				2012	\$0.02
				2011	\$0.02
				2009	\$0.03
				2007	\$0.01
				2006	\$0.01

2005

2004

2003

2002

2001

2000

1999

1998

1997

1996

1995

1994

\$0.01

\$0.01

\$0.01

\$0.01

\$0.01

\$0.00

(\$0.01)

\$0.01

\$0.01

\$0.04

\$0.01

\$0.01



LANE COUNTY

Fund Revenue Distribution For Period

District Fund	Account	Description	Year	Period Revenue
LOWELL SCHOO	OL DISTRICT 71			
45-407	1 LOWELL SCHOOL DISTRICT 71			
	45-4071-27101	Revenue	2021	\$25,382.41
			2020	\$402.66
			2019	\$246.63
			2018	\$341.96
			2017	\$11.72
			2016	\$3.17
			2015	\$1.85
			2014	\$1.17
			2013	\$0.04
			2012	\$0.46
			2011	\$0.51
			2010	\$0.04
			2009	\$0.57
			2008	\$0.24
			2007	\$0.21
			2006	\$0.11
			2005	\$0.21
			2004	\$0.11
			2003	\$0.11
			2002	\$0.12
			2001	\$0.13
			2000	(\$0.17)
			1999	(\$0.55)
			1998	\$0.10
			1997	\$0.10
			1996	\$0.39
			1995	\$0.10
			1994	\$0.13
	4F 4071 27102	Interest Revenue	1993	\$0.16 \$133.31
	45-4071-27102	Interest Revenue	2021	\$122.21
			2020	\$63.91 \$63.48
			2019 2018	\$63.18 \$125.74
			2017	\$5.73
			2016	\$1.88
			2015	\$1.32
			2014	\$0.96
			2013	\$0.04
			2012	\$0.51
			2011	\$0.61
			2010	\$0.06
			2009	\$0.82
			2008	\$0.36
			2007	\$0.35
			2006	\$0.20
			2005	\$0.39
			2004	\$0.23
			2003	\$0.23
			2002	\$0.28
			2001	\$0.30
			2000	\$0.17
			1999	\$0.13



LANE COUNTY

Fund Revenue Distribution For Period

From 05-01-2022 To 05-31-2022

ONESCH			F10111 05-01-2022 10 05-31-2022		
District	Fund	Account	Description	Year	Period Revenue
		45-4071-27102	Interest Revenue	1998	\$0.28
				1997	\$0.28
				1996	\$1.13
				1995	\$0.30
				1994	\$0.41
				1993	\$0.50
		45-4071-27103	Refund Interest Revenue	2022	(\$9.52)
				Fund Total:	\$26,777.68
				District Total:	\$26,777.68
				Totals by Year: 2022	(\$9.52)
				2021	\$25,504.62
				2020	\$466.57
				2019	\$309.81
				2018	\$467.70
				2017	\$17.45
				2016	\$5.05
				2015	\$3.17
				2014	\$2.13
				2013	\$0.08
				2012	\$0.97
				2011	\$1.12
				2010	\$0.10
				2009	\$1.39
				2008	\$0.60
				2007	\$0.56
				2006	\$0.31
				2005	\$0.60
				2004	\$0.34
				2003	\$0.34
				2002	\$0.40
				2001	\$0.43
				2000	\$0.00
				1999	(\$0.42)
				1998	\$0.38
				1997	\$0.38
				1996	\$0.36 \$1.52
				1995	
					\$0.40 \$0.54
				1994	\$0.54

1993

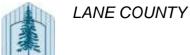
\$0.66



LANE COUNTY

Fund Revenue Distribution For Period

District Fund	I Account	Description	Year	Period Revenue
MAPLETON SO	CHOOL DISTRICT 32			
45-40	32 MAPLETON SCHOOL DISTR	ICT 32		
	45-4032-27101	Revenue	2021	\$14,403.47
			2020	\$237.02
			2019	\$147.36
			2018	\$204.53
			2017	\$8.58
			2016	\$2.45
			2015	\$1.14
			2014	\$0.72
			2013	\$0.04
			2012	\$0.31
			2011	\$0.33
			2010	\$0.04
			2009	\$0.39
			2008	\$0.16
			2007	\$0.14
			2006	\$0.08
			2005	\$0.14
			2004	\$0.07
			2003	\$0.07
			2002	\$0.08
			2001	\$0.09
			2000	(\$0.12)
			1999	(\$0.37)
			1998	\$0.07
			1997	\$0.07
			1996	\$0.29
			1995	\$0.07
			1994	\$0.13
	45 4000 07400	1	1993	\$0.16
	45-4032-27102	Interest Revenue	2021	\$69.36
			2020	\$37.62
			2019	\$37.72
			2018	\$75.21
			2017	\$4.16
			2016	\$1.44
			2015	\$0.80
			2014	\$0.58
			2013	\$0.04
			2012	\$0.33
			2011	\$0.37
			2010	\$0.04
			2009	\$0.53
			2008	\$0.25 \$0.23
			2007	\$0.23 \$0.13
			2006 2005	\$0.13 \$0.26
			2005 2004	\$0.26 \$0.14
			2003 2002	\$0.15 \$0.17
			2002	\$0.17 \$0.19
			2001	\$0.19 \$0.11
			1999	\$0.09
			1999	φυ.09



Fund Revenue Distribution For Period From 05-01-2022 To 05-31-2022

COUNTY			From 05-01-2022 To 05-31-2022		
District	Fund	Account	Description	Year	Period Revenue
		45-4032-27102	Interest Revenue	1998	\$0.18
				1997	\$0.18
				1996	\$0.83
				1995	\$0.22
				1994	\$0.39
				1993	\$0.51
		45-4032-27103	Refund Interest Revenue	2022	(\$5.57)
				Fund Total:	\$15,234.17
				District Total:	\$15,234.17
				Totals by Year: 2022	(\$5.57)
				2021	\$14,472.83
				2020	\$274.64
				2019	\$185.08
				2018	\$279.74
				2017	\$12.74
				2016	\$3.89
				2015	\$1.94
				2014	\$1.30
				2013	\$0.08
				2012	\$0.64
				2011	\$0.70
				2010	\$0.08
				2009	\$0.92
				2008	\$0.41
				2007	\$0.37
				2006	\$0.21
				2005	\$0.40
				2004	\$0.21
				2003	\$0.22
				2002	\$0.25
				2002	\$0.28
				2001	(\$0.01)
				1999	
					(\$0.28)
				1998	\$0.25
				1997	\$0.25
				1996	\$1.12
				1995	\$0.29
				1994	\$0.52

1993

\$0.67



LANE COUNTY

Fund Revenue Distribution For Period

District Fun	nd Account	Description	Year	Period Revenue
MARCOLA SO	CHOOL DISTRICT 79J			
45-4	4079 MARCOLA SCHOOL DIST	RICT 79J		
	45-4079-27101	Revenue	2021	\$21,431.25
			2020	\$354.73
			2019	\$217.61
			2018	\$302.46
			2017	\$12.50
			2016	\$3.58
			2015	\$2.11
			2014	\$0.95
			2013	\$0.04
			2012	\$0.36
			2011	\$0.39
			2010	\$0.04
			2009	\$0.43
			2008	\$0.17
			2007	\$0.16
			2006	\$0.09
			2005	\$0.17
			2004	\$0.08
			2003	\$0.08
			2002	\$0.09
			2001	\$0.11
			2000	(\$0.17)
			1999	(\$0.55)
			1998	\$0.10
			1997	\$0.10
			1996	\$0.36
			1995	\$0.07
			1994	\$0.10
			1993	\$0.13
	45-4079-27102	Interest Revenue	2021	\$103.19
			2020	\$56.28
			2019	\$55.75
			2018	\$111.21
			2017	\$6.09
			2016	\$2.14
			2015	\$1.50
			2014	\$0.77
			2013	\$0.04
			2012	\$0.39
			2011	\$0.45
			2010	\$0.04
			2009	\$0.59
			2008	\$0.27
			2007	\$0.26
			2006	\$0.15
			2005	\$0.30 \$0.46
			2004	\$0.16
			2003	\$0.17
			2002	\$0.20
			2001	\$0.27
			2000	\$0.15
			1999	\$0.13



Fund Revenue Distribution For Period

From 05-01-2022 To 05-31-2022

istrict Fund	Account	Description	Year	Period Revenue
	45-4079-27102	Interest Revenue	1998	\$0.2
	10 10/0 2/102	microst revenue	1997	\$0.2
			1996	\$1.0
			1995	\$0.2
			1994	\$0.3
			1993	\$0.4
	45-4079-27103	Refund Interest Revenue	2022	(\$8.3
			Fund Total:	\$22,662.2
			District Total:	\$22,662.2
			Totals by Year: 2022	(\$8.3
			2021	\$21,534.4
			2020	\$411.0
			2019	\$273.3
			2018	\$413.0
			2017	\$18.
			2016	\$5.
			2015	\$3.
			2014	\$1.
			2013	\$0.
			2012	\$0.
			2011	\$0.
			2010	\$0.
			2009	\$1.
			2008	\$0.
			2007	\$0.
			2006	\$0.
			2005	\$0.
			2004	\$0.
			2003	\$0.:
			2002	\$0. \$0.
			2002	\$0.: \$0.:
			2001	\$0 (\$0.
			1999	
				(\$0.4
			1998	\$0.3
			1997	\$0.
			1996	\$1.4
			1995	\$0.2
			1994	\$0.4

1993

\$0.54



LANE COUNTY

Fund Revenue Distribution For Period

District Fund	Account	Description	Year	Period Revenue
MCKENZIE SCH	IOOL DISTRICT 68			
45-406	88 MCKENZIE SCHOOL DISTRIC	T 68		
	45-4068-27101	Revenue	2021	\$26,438.44
			2020	\$506.31
			2019	\$309.80
			2018	\$436.89
			2017	\$18.13
			2016	\$7.47
			2015	\$4.44
			2014	\$2.92
			2013	\$0.12
			2012	\$1.17
			2011	\$1.21
			2010	\$0.11
			2009	\$1.37
			2008	\$0.56
			2007	\$0.51
			2006	\$0.28
			2005	\$0.51
			2004	\$0.26
			2003	\$0.25
			2002	\$0.29
			2001	\$0.30
			2000	(\$0.42)
			1999	(\$1.33)
			1998 1997	\$0.26 \$0.16
			1997	\$0.16
			1995	\$0.05
			1994	\$0.16
			1993	\$0.32
	45-4068-27102	Interest Revenue	2021	\$127.28
	45-4000-27102	interest ivevenue	2020	\$80.30
			2019	\$79.36
			2018	\$160.65
			2017	\$8.87
			2016	\$4.41
			2015	\$3.15
			2014	\$2.35
			2013	\$0.11
			2012	\$1.23
			2011	\$1.40
			2010	\$0.14
			2009	\$1.88
			2008	\$0.86
			2007	\$0.83
			2006	\$0.48
			2005	\$0.94
			2004	\$0.52
			2003	\$0.51
			2002	\$0.63
			2001	\$0.70
			2000	\$0.37
			1999	\$0.32



Fund Revenue Distribution For Period

From 05-01-2022 To 05-31-2022

District	Fund	Account	Description	Year	Period Revenue
		45-4068-27102	Interest Revenue	1998	\$0.67
				1997	\$0.43
				1996	\$1.87
				1995	\$0.47
				1994	\$0.78
				1993	\$1.04
		45-4068-27103	Refund Interest Revenue	2022	(\$11.55)
				Fund Total:	\$28,202.39
				District Total:	\$28,202.39
				Totals by Year: 2022	(\$11.55)
				2021	\$26,565.72
				2020	\$586.61
				2019	\$389.16
				2018	\$597.54
				2017	\$27.00
				2016	\$11.88
				2015	\$7.59
				2014	\$5.27
				2013	\$0.23
				2012	\$2.40
				2011	\$2.61
				2010	\$0.25
				2009	\$3.25
				2008	\$1.42
				2007	\$1.34
				2006	\$0.76
				2005	\$1.45
				2004	\$0.78
				2003	\$0.76
				2002	\$0.92
				2001	\$1.00
				2000	(\$0.05)
				1999	(\$1.01)
				1998	\$0.93
				1997	\$0.59
				1996	\$2.52
				1995	\$0.63
				1994	\$1.03
					<u>.</u>

1993

\$1.36



LANE COUNTY

Fund Revenue Distribution For Period

District Fun	d Account	Description	Year	Period Revenue
MONROE SC	HOOL DISTRICT 1J			
45-4	102 MONROE SCHOOL DISTRI	CT 1J		
	45-4102-27101	Revenue	2021	\$1,287.85
			2020	\$21.26
			2019	\$13.25
			2018	\$22.93
			2017	\$0.60
			2016	\$0.17
			2015	\$0.10
			2014	\$0.07
			2012	\$0.02
			2011	\$0.02
			2009	\$0.04
			2008	\$0.02
			2007	\$0.01
			2006	\$0.01
			2005	\$0.01
			2004	\$0.01
			2003	\$0.01
			2002	\$0.01
			2001	\$0.01
			2000	(\$0.01)
			1999	(\$0.05)
			1998	\$0.01
			1997	\$0.01
			1996	\$0.02
			1995	\$0.01
			1994	\$0.01
			1993	\$0.01
	45-4102-27102	Interest Revenue	2021	\$6.19
			2020	\$3.39
			2019	\$3.41
			2018	\$8.42
			2017	\$0.30
			2016	\$0.11
			2015	\$0.07
			2014	\$0.05
			2012	\$0.03
			2011	\$0.03
			2009	\$0.05
			2008	\$0.02
			2007	\$0.02
			2006	\$0.01
			2005	\$0.03
			2004	\$0.01
			2003	\$0.02
			2002	\$0.02
			2001	\$0.02
			2000	\$0.01
			1999	\$0.01
			1998	\$0.02
			1997	\$0.02
			1996	\$0.07
			1995	\$0.02



LANE COUNTY

Fund Revenue Distribution For Period

	From 05-01-2022 To 05-31-2022		
Account	Description	Year	Period Revenue
45-4102-27102	Interest Revenue	1994	\$0.03
		1993	\$0.03
45-4102-27103	Refund Interest Revenue	2022	(\$0.50)
		Fund Total:	\$1,368.32
		District Total:	\$1,368.32
		Totals by Year: 2022	(\$0.50)
		2021	\$1,294.04
		2020	\$24.65
		2019	\$16.66
		2018	\$31.35
		2017	\$0.90
		2016	\$0.28
		2015	\$0.17
		2014	\$0.12
		2012	\$0.05
		2011	\$0.05
		2009	\$0.09
		2008	\$0.04
		2007	\$0.03
		2006	\$0.02
		2005	\$0.04
		2004	\$0.02
		2003	\$0.03
		2002	\$0.03
		2001	\$0.03
		2000	\$0.00
		1999	(\$0.04)
		1998	\$0.03
		1997	\$0.03
		1996	\$0.09
	45-4102-27102	Account Description 45-4102-27102 Interest Revenue	Account Description Year 45-4102-27102 Interest Revenue 1994 45-4102-27103 Refund Interest Revenue 2022 Fund Total: District Total: District Total: Totals by Year: 2022 2021 2020 2019 2018 2017 2016 2015 2014 2012 2011 2009 2008 2009 2008 2007 2006 2005 2004 2003 2002 2001 2000 1999 1998 1998

1995

1994

1993

\$0.03

\$0.04

\$0.04



LANE COUNTY

Fund Revenue Distribution For Period

District Fund	Account	Description	Year	Period Revenue
OAKRIDGE SCH	100L DISTRICT 76			
45-407	6 OAKRIDGE SCHOOL DISTRICT 76			
	45-4076-27101	Revenue	2021	\$26,817.04
			2020	\$444.53
			2019	\$273.06
			2018	\$370.95
			2017	\$15.68
			2016	\$4.53
			2015	\$2.66
			2014	\$1.69
			2013	\$0.08
			2012	\$0.69
			2011	\$0.70
			2010	\$0.07
			2009	\$0.92
			2008	\$0.39
			2007	\$0.33
			2006	\$0.18
			2005	\$0.31
			2004	\$0.17
			2003	\$0.17
			2002	\$0.19
			2001	\$0.20
			2000	(\$0.27)
			1999	(\$0.92)
			1998	\$0.13
			1997	\$0.12
			1996	\$0.53
			1995	\$0.13
			1994	\$0.20
	45 4070 07400	Laterant Davis	1993	\$0.27
	45-4076-27102	Interest Revenue	2021	\$129.12
			2020	\$70.53
			2019	\$69.98
			2018	\$136.40
			2017	\$7.67
			2016	\$2.69
			2015	\$1.88 \$1.36
			2014	
			2013 2012	\$0.07 \$0.74
			2012	\$0.74 \$0.79
			2011	\$0.79 \$0.08
			2009	\$1.27
			2009	\$0.58
			2007	\$0.53
			2007	\$0.31
			2005	\$0.59
			2003	\$0.34
			2004	\$0.34
			2002	\$0.41
			2002	\$0.45
			2000	\$0.24
			1999	\$0.22
			1000	ψυ.ΖΖ



Fund Revenue Distribution For Period

From 05-01-2022 To 05-31-2022

OKESON		From 05-01-2022 10 05-31-2022		
District Fund	Account	Description	Year	Period Revenue
	45-4076-27102	Interest Revenue	1998	\$0.34
			1997	\$0.34
			1996	\$1.54
			1995	\$0.40
			1994	\$0.63
			1993	\$0.88
	45-4076-27103	Refund Interest Revenue	2022	(\$10.42)
			Fund Total:	\$28,355.03
			District Total:	\$28,355.03
			Totals by Year: 2022	(\$10.42)
			2021	\$26,946.16
			2020	\$515.06
			2019	\$343.04
			2018	\$507.35
			2017	\$23.35
			2016	\$7.22
			2015	\$4.54
			2014	\$3.05
			2013	\$0.15
			2012	\$1.43
			2011	\$1.49
			2010	\$0.15
			2009	\$2.19
			2008	\$0.97
			2007	\$0.86
			2006	\$0.49
			2005	\$0.90
			2004	\$0.51
			2003	\$0.51
			2002	\$0.60
			2001	\$0.65
			2000	(\$0.03)
			1999	(\$0.70)
			1998	\$0.47
			1997	\$0.46
			1997	\$2.07
			1995	\$0.53
			1995	\$0.83
			1994	φ0.63

1993

\$1.15



LANE COUNTY

Fund Revenue Distribution For Period

District Fund	Account	Description	Year	Period Revenue
PLEASANT HIL	L SCHOOL DISTRICT 1			
45-40	01 PLEASANT HILL SCHOOL	_ DISTRICT 1		
	45-4001-27101	Revenue	2021	\$74,233.60
			2020	\$1,199.58
			2019	\$709.82
			2018	\$1,044.20
			2017	\$42.65
			2016	\$12.08
			2015	\$7.07
			2014	\$4.46
			2013	\$0.19
			2012	\$1.72
			2011	\$1.86
			2010	\$0.16
			2009	\$2.29
			2008	\$0.93
			2007	\$0.83
			2006	\$0.48
			2005	\$0.90
			2004	\$0.44
			2003	\$0.41
			2002	\$0.44
			2001	\$0.47
			2000	(\$0.66)
			1999	(\$2.08)
			1998	\$0.37
			1997	\$0.41
			1996	\$1.11
			1995	\$0.29
			1994	\$0.43
	45 4004 07400	1	1993	\$0.52
	45-4001-27102	Interest Revenue	2021	\$357.44
			2020	\$190.37
			2019	\$181.84
			2018	\$383.97
			2017	\$20.82
			2016	\$7.15
			2015	\$5.00
			2014 2013	\$3.60 \$0.16
			2013	\$0.16 \$1.81
			2012	\$2.14
			2010	\$2.14 \$0.22
			2009	\$3.19
			2009	\$1.40
			2007	\$1.35
			2007	\$0.83
			2005	\$1.66
			2004	\$0.87
			2004	\$0.84
			2002	\$0.96
			2002	\$1.09
			2000	\$0.58
			1999	\$0.50
			1999	φυ.30



LANE COUNTY

Fund Revenue Distribution For Period

From 05-01-2022 To 05-31-2022

COUNTY			From 05-01-2022 To 05-31-2022		
District	Fund	Account	Description	Year	Period Revenue
		45-4001-27102	Interest Revenue	1998	\$0.97
				1997	\$1.12
				1996	\$3.21
				1995	\$0.85
				1994	\$1.33
				1993	\$1.67
		45-4001-27103	Refund Interest Revenue	2022	(\$28.26)
				Fund Total:	\$78,413.65
				District Total:	\$78,413.65
				Totals by Year: 2022	(\$28.26)
				2021	\$74,591.04
				2020	\$1,389.95
				2019	\$891.66
				2018	\$1,428.17
				2017	\$63.47
				2016	\$19.23
				2015	\$12.07
				2014	\$8.06
				2013	\$0.35
				2012	\$3.53
				2012	\$4.00
				2010	\$0.38
				2009	\$5.48
				2009	\$2.33
				2007	\$2.18
				2006	\$1.31
				2005	\$2.56
				2004	\$1.31
				2003	\$1.25
				2002	\$1.40
				2001	\$1.56
				2000	(\$0.08)
				1999	(\$1.58)
				1998	\$1.34
				1997	\$1.53
				1996	\$4.32
				1995	\$1.14
				1994	\$1.76

1993

\$2.19



LANE COUNTY

Fund Revenue Distribution For Period

District Fund	Account	Description	Year	Period Revenue
SIUSLAW SCHO	OOL DISTRICT 97J			
45-409	7 SIUSLAW SCHOOL DISTRICT 97J			
	45-4097-27101	Revenue	2021	\$146,955.33
			2020	\$2,403.71
			2019	\$1,471.68
			2018	\$2,433.17
			2017	\$102.41
			2016	\$29.16
			2015	\$17.22
			2014	\$11.34
			2013	\$0.46
			2012	\$4.55
			2011	\$4.93
			2010	\$0.46
			2009	\$5.78
			2008	\$2.14
			2007	\$1.84
			2006	\$1.02
			2005	\$1.90
			2004	\$0.98
			2003	\$0.93
			2002	\$1.01
			2001	\$1.05
			2000	(\$1.51)
			1999	(\$4.99)
			1998	\$0.71
			1997	\$0.68
			1996	\$3.00
			1995	\$0.77
			1994	\$1.13
	45 4007 07400		1993	\$1.43
	45-4097-27102	Interest Revenue	2021	\$707.57
			2020	\$381.43
			2019	\$377.01
			2018	\$894.71
			2017	\$49.99
			2016	\$17.28
			2015	\$12.19
			2014	\$9.18
			2013	\$0.43
			2012	\$4.77
			2011	\$5.69 \$0.50
			2010	\$0.59
			2009	\$8.02
			2008	\$3.19 \$2.00
			2007	\$2.99 \$1.77
			2006 2005	\$1.77 \$3.48
				\$3.48 \$1.90
			2004 2003	\$1.90 \$1.94
			2003	\$1.94 \$2.20
			2002	\$2.20 \$2.42
			2001	
				\$1.32 \$1.48
			1999	\$1.18



Fund Revenue Distribution For Period

From 05-01-2022 To 05-31-2022

COUNTY			From 05-01-2022 To 05-31-2022		
District	Fund	Account	Description	Year	Period Revenue
		45-4097-27102	Interest Revenue	1998	\$1.86
				1997	\$1.87
				1996	\$8.64
				1995	\$2.29
				1994	\$3.49
				1993	\$4.56
		45-4097-27103	Refund Interest Revenue	2022	(\$56.48)
				Fund Total:	\$155,909.77
				District Total:	\$155,909.77
				Totals by Year: 2022	(\$56.48)
				2021	\$147,662.90
				2020	\$2,785.14
				2019	\$1,848.69
				2018	\$3,327.88
				2017	\$152.40
				2016	\$46.44
				2015	\$29.41
				2014	\$20.52
				2013	\$0.89
				2012	\$9.32
				2011	\$10.62
				2010	\$1.05
				2009	\$13.80
				2008	\$5.33
				2007	\$4.83
				2006	\$2.79
				2005	\$5.38
				2004	\$2.88
				2003	\$2.87
				2002	\$3.21
				2001	\$3.47
				2000	(\$0.19)
				1999	(\$3.81)
				1998	\$2.57
				1997	\$2.55
				1996	\$11.64
				1995	\$3.06
				1993	\$4.62
				1994	ψ4.02

1993

\$5.99



LANE COUNTY

Fund Revenue Distribution For Period

District Fund	Account	Description	Year	Period Revenue
SOUTH LANE	SCHOOL DISTRICT 45J			
45-40	45 SOUTH LANE SCHOOL D	ISTRICT 45J		
	45-4045-27101	Revenue	2021	\$168,749.87
			2020	\$2,784.07
			2019	\$1,608.00
			2018	\$2,377.25
			2017	\$99.80
			2016	\$29.70
			2015	\$15.77
			2014	\$10.28
			2013	\$0.43
			2012	\$4.07
			2011	\$4.46
			2010	\$0.41
			2009	\$5.12
			2008	\$2.10
			2007	\$1.87
			2006	\$1.02
			2005	\$1.91
			2004	\$0.96
			2003	\$0.91
			2002	\$1.04
			2001	\$1.07
			2000	(\$1.56)
			1999	(\$3.46)
			1998	\$0.64
			1997	\$0.62
			1996	\$2.64
			1995	\$0.65
			1994	\$0.99
			1993	\$1.29
	45-4045-27102	Interest Revenue	2021	\$812.49
			2020	\$441.75
			2019	\$411.99
			2018	\$874.14
			2017	\$48.70
			2016	\$17.59
			2015	\$11.17
			2014	\$8.31
			2013	\$0.39
			2012	\$4.30
			2011	\$5.15
			2010	\$0.51
			2009	\$7.11
			2008	\$3.17
			2007	\$3.02
			2006	\$1.77
			2005	\$3.53
			2004	\$1.89
			2003	\$1.89
			2002	\$2.26
			2001	\$2.47
			2000	\$1.38
			1999	\$0.82



LANE COUNTY

Fund Revenue Distribution For Period

From 05-01-2022 To 05-31-2022

OKEGON		From 05-01-2022 To 05-31-2022		
District Fund	Account	Description	Year	Period Revenue
	45-4045-27102	Interest Revenue	1998	\$1.67
			1997	\$1.69
			1996	\$7.60
			1995	\$1.93
			1994	\$3.05
			1993	\$4.12
	45-4045-27103	Refund Interest Revenue	2022	(\$65.30)
			Fund Total:	\$178,322.48
			District Total:	\$178,322.48
			Totals by Year: 2022	(\$65.30)
			2021	\$169,562.36
			2020	\$3,225.82
			2019	\$2,019.99
			2018	\$3,251.39
			2017	\$148.50
			2016	\$47.29
			2015	\$26.94
			2014	\$18.59
			2013	\$0.82
			2012	\$8.37
			2011	\$9.61
			2010	\$0.92
			2009	\$12.23
			2008	\$5.27
			2007	\$4.89
			2006	\$2.79
			2005	\$5.44
			2004	\$2.85
			2003	\$2.80
			2002	\$3.30
			2001	\$3.54
			2000	(\$0.18)
			1999	(\$2.64)
			1998	\$2.31
			1997	\$2.31
			1996	\$10.24
			1995	\$2.58
			1994	\$4.04
			1004	Ψ+.0+

1993

\$5.41



LANE COUNTY

Fund Revenue Distribution For Period

District Fund	Account	Description	Year	Period Revenue
SPRINGFIELD	SCHOOL DISTRICT 19			
45-40	19 SPRINGFIELD SCHOOL I	DISTRICT 19		
	45-4019-27101	Revenue	2021	\$559,619.52
			2020	\$9,338.02
			2019	\$5,725.78
			2018	\$7,979.36
			2017	\$336.32
			2016	\$96.27
			2015	\$56.32
			2014	\$36.48
			2013	\$1.40
			2012	\$14.14
			2011	\$15.24
			2010	\$1.33
			2009	\$16.82
			2008	\$6.99
			2007	\$6.20
			2006	\$3.37
			2005	\$6.25
			2004	\$3.20
			2003	\$3.05
			2002	\$3.30
			2001	\$3.53
			2000	(\$4.91)
			1999	(\$16.60)
			1998	\$3.17
			1997	\$3.05
			1996	\$13.00
			1995	\$3.29
			1994	\$4.32
			1993	\$4.60
	45-4019-27102	Interest Revenue	2021	\$2,694.49
			2020	\$1,481.70
			2019	\$1,466.84
			2018	\$2,934.05
			2017	\$164.16
			2016	\$57.02
			2015	\$39.93
			2014	\$29.50
			2013	\$1.32
			2012	\$14.92
			2011	\$17.57
			2010	\$1.68
			2009	\$23.34
			2008	\$10.53
			2007	\$10.01
			2006	\$5.83
			2005	\$11.47
			2004	\$6.25
			2003	\$6.32
			2002	\$7.21
			2001	\$8.10
			2000	\$4.33
			1999	\$3.96



Fund Revenue Distribution For Period

From 05-01-2022 To 05-31-2022

OKESON		From 05-01-2022 To 05-31-2022		
District Fund	Account	Description	Year	Period Revenue
	45-4019-27102	Interest Revenue	1998	\$8.34
			1997	\$8.38
			1996	\$37.45
			1995	\$9.77
			1994	\$13.34
			1993	\$14.71
	45-4019-27103	Refund Interest Revenue	2022	(\$218.55)
			Fund Total:	\$592,156.78
			District Total:	\$592,156.78
			Totals by Year: 2022	(\$218.55)
			2021	\$562,314.01
			2020	\$10,819.72
			2019	\$7,192.62
			2018	\$10,913.41
			2017	\$500.48
			2016	\$153.29
			2015	\$96.25
			2014	\$65.98
			2013	\$2.72
			2012	\$29.06
			2011	\$32.81
			2010	\$3.01
			2009	\$40.16
			2008	\$17.52
			2007	\$16.21
			2006	\$9.20
			2005	\$17.72
			2004	\$9.45
			2003	\$9.37
			2002	\$10.51
			2001	\$11.63
			2000	(\$0.58)
			1999	(\$12.64)
			1998	\$11.51
			1997	\$11.43
			1996	\$50.45
			1995	\$13.06
			1994	\$17.66
			1001	\$.1.00

1993

\$19.31



LANE COUNTY

Fund Revenue Distribution For Period

District	Fund	Account	Description	Year	Period Revenue
LANE CO	OUNTY M	IETROPOLITAN WW SER DI	STICT		
	81-8101	LC METROPOLITAN WW	SERVICE DISTRICT		
		81-8101-27101	Revenue	2001	\$0.10
				2000	(\$0.13)
				1999	(\$1.69)
				1998	\$0.36
				1997	\$0.41
				1996	\$1.65
				1995	\$0.46
				1994	\$0.42
				1993	\$0.45
		81-8101-27102	Interest Revenue	2001	\$0.15
				2000	\$0.07
				1999	\$0.26
				1998	\$0.62
				1997	\$0.74
				1996	\$3.07
				1995	\$0.89
				1994	\$0.83
				1993	\$0.92
				Fund Total:	\$9.58
				District Total:	\$9.58
				Totals by Year: 2001	\$0.25
				2000	(\$0.06)
				1999	(\$1.43)
				1998	\$0.98
				1997	\$1.15
				1996	\$4.72
				1995	\$1.35
				1994	\$1.25
				1993	\$1.37



Fund Revenue Distribution For Period

District	Fund	Account	Description		Year	Period Revenue
LANE C	OUNTY N	IWWSDIL				
	81-8102	LANE COUNT	TY METRO WASTEWATER IN LIEU OF			
		81-8102-27101	Revenue		2001	\$0.01
					2000	(\$0.01)
					1999	(\$0.13)
		81-8102-27102	Interest Revenue		2001	\$0.01
					2000	\$0.01
					1999	\$0.02
				Fund	l Total:	(\$0.09)
				District	t Total:	(\$0.09)
				Totals by Year:	2001	\$0.02
					2000	\$0.00
					1999	(\$0.11)



LANE COUNTY

Fund Revenue Distribution For Period

District Fund	I Account	Description	Year	Period Revenue
PORT OF SIUS	SLAW			
75-00	000 PORT OF SIUSLAW			
	75-0000-27101	Revenue	2021	\$5,474.05
			2020	\$89.98
			2019	\$55.22
			2018	\$76.97
			2017	\$3.21
			2016	\$0.93
			2015	\$0.55
			2014	\$0.35
			2012	\$0.12
			2011	\$0.14
			2009	\$0.17
			2008	\$0.06
			2007	\$0.05
			2006	\$0.03
			2005	\$0.05
			2004	\$0.03
			2003	\$0.03
			2002	\$0.03
			2001	\$0.03
			2000	(\$0.05)
			1999	(\$0.15)
			1998	\$0.03
			1997	\$0.03
			1996	\$0.11
			1995	\$0.03
			1994	\$0.03
			1993	\$0.03
	75-0000-27102	Interest Revenue	2021	\$17.07
			2020	\$9.26
			2019	\$9.23
			2018	\$18.40
			2017	\$1.09
			2016	\$0.35
			2015	\$0.25
			2014	\$0.18
			2012	\$0.09
			2011	\$0.11
			2010	\$0.01
			2009	\$0.16
			2008	\$0.06
			2007	\$0.07
			2006	\$0.04
			2005	\$0.08
			2004	\$0.04
			2003	\$0.04 \$0.05
			2002	\$0.05
			2001	\$0.05
			2000	\$0.02
			1999	\$0.02
			1998	\$0.05
			1997	\$0.05
			1996	\$0.21



LANE COUNTY

Fund Revenue Distribution For Period

From 05-01-2022 To 05-31-2022

District Fu	und	Account	Description	Year	Period Revenue
				1995	
		75-0000-27102	Interest Revenue	1995	\$0.05 \$0.05
				1993	\$0.06
		75-0000-27103	Refund Interest Revenue	2022	(\$2.11
				Fund Total:	\$5,757.09
				<u> </u>	
				District Total:	\$5,757.09
				Totals by Year: 2022	(\$2.11
				2021	\$5,491.12
				2020	\$99.24
				2019	\$64.45
				2018	\$95.37
				2017	\$4.30
				2016	\$1.28
				2015	\$0.80
				2014	\$0.53
				2012	\$0.21
				2011	\$0.25
				2010	\$0.01
				2009	\$0.33
				2008	\$0.12
				2007	\$0.12
				2006	\$0.07
				2005	\$0.13
				2004	\$0.07
				2003	\$0.07
				2002	\$0.08
				2001	\$0.08
				2000	(\$0.03
				1999	(\$0.13
				1998	\$0.08
				1997	\$0.08
				1996	\$0.32
				1995	\$0.08

1994

1993

\$0.08

\$0.09



LANE COUNTY

Fund Revenue Distribution For Period

District F	und Account	Description	Year	Period Revenue
WESTERN	LANE AMBULANCE DISTRICT			
6	5-0000 WESTERN LANE AMBU	JLANCE DISTRICT		
	65-0000-27101	Revenue	2021	\$26,451.90
			2020	\$434.34
			2019	\$266.47
			2018	\$371.01
			2017	\$15.49
			2016	\$4.46
			2015	\$2.65
			2014	\$1.75
			2013	\$0.08
			2012	\$0.69
			2011	\$0.54
			2010	\$0.04
			2009	\$0.61
			2008	\$0.25
			2007	\$0.16
			2006	\$0.09
			2005	\$0.17
			2004	\$0.07
			2003	\$0.06
			2002	\$0.07
			2001	\$0.07
			2000	(\$0.09)
			1999	(\$0.30)
			1998	\$0.06
			1997	\$0.05
			1996	\$0.23
			1995	\$0.06
			1994	\$0.06
			1993	\$0.06
	65-0000-27102	Interest Revenue	2021	\$82.40
			2020	\$44.85
			2019	\$44.46
			2018	\$88.55
			2017	\$5.19
			2016	\$1.70
			2015	\$1.21
			2014	\$0.92
			2013	\$0.04
			2012	\$0.46
			2011	\$0.41
			2010	\$0.04
			2009	\$0.56
			2008	\$0.23
			2007	\$0.17
			2006	\$0.10
			2005	\$0.20
			2004	\$0.08
			2003	\$0.08
			2002	\$0.09
			2001	\$0.10
			2000	\$0.05
			1999	\$0.05



LANE COUNTY

Fund Revenue Distribution For Period

From 05-01-2022 To 05-31-2022

District Fund	Account	Description	Yea	r Period Revenue
,	65-0000-27102	Interest Revenue	199	8 \$0.09
			199	7 \$0.09
			199	6 \$0.43
			199	
			199	
			199	
	65-0000-27103	Refund Interest Revenue	202	2 (\$10.20
			Fund Tota	al: \$27,813.79
			District Tota	\$27,813.79
			Totals by Year: 202	2 (\$10.20
			202	1 \$26,534.30
			202	0 \$479.19
			201	
			201	8 \$459.56
			201	7 \$20.68
			201	6 \$6.16
			201	5 \$3.86
			201	4 \$2.67
			201	3 \$0.12
			201	2 \$1.15
			201	1 \$0.95
			201	0 \$0.08
			200	
			200	8 \$0.48
			200	7 \$0.33
			200	
			200	
			200	
			200	
			200	
			200	
			200	
			199	
			199	
			199	
			199	
			199	
			199	

1993

\$0.18



Fund Revenue Distribution For Period

District	Fund	Account	Description		Year	Period Revenue
DEARBO	ORN ISLA	AND WATER CONTROL DISTRICT				
	68-9010	DEARBORN ISLAND WATER CONT	TROL DISTRICT			
		68-9010-27101	Revenue		2020	\$1.30
					2019	\$0.83
					2018	\$1.21
					2017	\$0.04
					2016	\$0.01
					2015	\$0.01
					2014	\$0.01
		68-9010-27102	Interest Revenue		2020	\$0.10
					2019	\$0.13
					2018	\$0.28
					2017	\$0.01
					2016	\$0.01
					2015	\$0.01
		68-9010-27103	Refund Interest Revenue		2022	(\$0.02)
				Fund	d Total:	\$3.93
				Distric	t Total:	\$3.93
				Totals by Year:	2022	(\$0.02)
					2020	\$1.40
					2019	\$0.96
					2018	\$1.49
					2017	\$0.05
					2016	\$0.02
					2015	\$0.02
					2014	\$0.01



Fund Revenue Distribution For Period

Fund	Account	Description		Year	Period Revenue
SANITA	RY DISTRICT				
74-0000	DEXTER SANITARY DISTRICT				
	74-0000-27101	Revenue		2021	\$217.59
				2020	\$3.44
				2019	\$2.30
				2018	\$2.75
				2015	\$0.02
				2014	\$0.02
				1999	(\$0.01)
	74-0000-27102	Interest Revenue		2021	\$0.65
				2020	\$0.37
				2019	\$0.39
				2018	\$0.68
					\$0.01
				2014	\$0.01
	74-0000-27103	Refund Interest Revenue		2022	(\$0.09)
			Fund	Total:	\$228.13
			District	Total:	\$228.13
			Totals by Year:	2022	(\$0.09)
				2021	\$218.24
				2020	\$3.81
				2019	\$2.69
				2018	\$3.43
					\$0.03
					\$0.03
					(\$0.01)
	SANITA	R SANITARY DISTRICT 74-0000 DEXTER SANITARY DISTRICT 74-0000-27101 74-0000-27102	R SANITARY DISTRICT 74-0000 DEXTER SANITARY DISTRICT 74-0000-27101 Revenue 74-0000-27102 Interest Revenue	P. SANITARY DISTRICT 74-0000 DEXTER SANITARY DISTRICT 74-0000-27101 Revenue 74-0000-27102 Interest Revenue 74-0000-27103 Refund Interest Revenue Fund District Totals by Year:	R SANITARY DISTRICT 74-0000 DEXTER SANITARY DISTRICT 74-0000-27101 Revenue 2021 2020 2019 2018 2015 2014 1999 74-0000-27102 Interest Revenue 2021 2020 2019 2019 2018 2010 2019 2018 2015 2014 74-0000-27103 Refund Interest Revenue 2022 Fund Total: District Total: Totals by Year: 2022 2021 2020



LANE COUNTY

Fund Revenue Distribution For Period

District	Fund	Account	Description		Year	Period Revenue
FERTILE	DISTRIC	CT IMPROVEMENT				
	68-6830	FERTILE DISTRICT IMPROVEMENT				
		68-6830-27101	Revenue		2021	\$24.57
					2020	\$0.39
					2019	\$0.25
					2018	\$0.40
					2017	\$0.01
		68-6830-27102	Interest Revenue		2021	\$0.04
					2020	\$0.01
					2018	\$0.08
		68-6830-27103	Refund Interest Revenue		2022	(\$0.01)
				Fund	Total:	\$25.74
				District	Total:	\$25.74
			To	tals by Year:	2022	(\$0.01)
					2021	\$24.61
					2020	\$0.40
					2019	\$0.25
					2018	\$0.48
					2017	\$0.01



LANE COUNTY

Fund Revenue Distribution For Period

District Fund	I Account	Description	Year	Period Revenue
	MMUNITY RELATIONS PROG			
57-00	000 M S PARK COMMUNIT	Y RELATIONS FEE		
	57-0000-27101	Revenue	2021	\$744.61
			2020	\$12.39
			2019	\$7.75
			2018	\$11.40
			2017	\$0.46
			2016	\$0.14
			2015	\$0.09
			2014	\$0.06
			2012	\$0.03
			2011	\$0.03
			2009	\$0.04
			2008	\$0.02
			2007	\$0.02
			2006	\$0.01
			2005	\$0.01
			2004	\$0.01
			2003	\$0.01
			2002	\$0.01
			2001	\$0.01
			2000	(\$0.02)
			1999	(\$0.03)
			1998	\$0.01
			1997	\$0.01
			1996	\$0.02
			1995	\$0.01
			1994	\$0.01
			1993	\$0.01
	57-0000-27102	Interest Revenue	2021	\$2.30
			2020	\$1.26
			2019	\$1.32
			2018	\$2.72
			2017	\$0.15
			2016	\$0.05
			2015	\$0.04
			2014	\$0.03
			2012	\$0.01
			2011	\$0.02
			2009	\$0.04
			2008	\$0.02
			2007	\$0.02
			2006	\$0.01
			2005	\$0.03
			2004	\$0.01
			2003	\$0.01
			2002	\$0.02
			2001	\$0.02 \$0.01
			2000	\$0.01
			1999	\$0.00 \$0.01
			1998	\$0.01 \$0.01
			1997	\$0.01 \$0.04
			1996	\$0.04 \$0.01
			1995	\$0.01



LANE COUNTY

Fund Revenue Distribution For Period

From 05-01-2022 To 05-31-2022

strict Fund	Account	Description	Year	Period Revenue
	57-0000-27102	Interest Revenue	1994	\$0.01
	37-0000-27 102	interest Nevenue	1993	\$0.01
	57-0000-27103	Refund Interest Revenue	2022	(\$0.29
	01 0000 21 100	regard interest revenue		
			Fund Total:	\$785.01
			District Total:	\$785.01
			Totals by Year: 2022	(\$0.29
			2021	\$746.91
			2020	\$13.65
			2019	\$9.07
			2018	\$14.12
			2017	\$0.61
			2016	\$0.19
			2015	\$0.13
			2014	\$0.09
			2012	\$0.0
			2011	\$0.0
			2009	\$0.0
			2008	\$0.0
			2007	\$0.0
			2006	\$0.0
			2005	\$0.0
			2004	\$0.0
			2003	\$0.0
			2002	\$0.0
			2001	\$0.0
			2000	(\$0.0
			1999	(\$0.0
			1998	\$0.0
			1997	\$0.0
			1996	\$0.06
			1995	\$0.02

1994

1993

\$0.02

\$0.02



Fund Revenue Distribution For Period

District	Fund	Account	Description	Year	Period Revenue
UPPER	WILLAM	ETTE SOIL & WATER			
	68-6885	UPPER WILLAMETTE SOIL & WATE	R		
		68-6885-27101	Revenue	2021	\$36,243.89
		68-6885-27102	Interest Revenue	2021	\$112.88
		68-6885-27103	Refund Interest Revenue	2022	(\$2.86)
				Fund Total:	\$36,353.91
				District Total:	\$36,353.91
				Totals by Year: 2022	(\$2.86)
				2021	\$36,356.77



Fund Revenue Distribution For Period

District	Fund	Account	Description	Year	Period Revenue
COBUR	G URBAN	N RENEWAL DISTRICT			
	50-5006	COBURG URBAN RENE	EWAL AGENCY		
		50-5006-27101	Revenue	2021	\$5,878.77
				2020	\$106.51
				2019	\$66.40
				2018	\$95.37
				2017	\$3.90
				2016	\$1.10
				2015	\$0.47
				2014	\$0.38
				2012	\$0.17
				2011	\$0.20
				2010	\$0.02
				2009	\$0.25
				2008	\$0.11
				2007	\$0.11
				2006	\$0.05
				2005	\$0.12
				2004	\$0.06
				2003	\$0.05
		50-5006-27102	Interest Revenue	2021	\$18.30
				2020	\$10.99
				2019	\$11.09
				2018	\$22.79
				2017	\$1.30
				2016	\$0.42
				2015	\$0.22
				2014	\$0.20
				2012	\$0.11
				2011	\$0.13
				2010	\$0.01
				2009	\$0.22
				2008	\$0.11
				2007	\$0.10
				2006	\$0.06
				2005	\$0.13
				2004	\$0.06
				2003	\$0.07
		50-5006-27103	Refund Interest Revenue	2022	(\$2.45)
				Fund Total:	\$6,217.90



Fund Revenue Distribution For Period

From 05-01-2022 To 05-31-2022

istrict	Fund	Account	Description	`	Year	Period Revenue
				District 1	Total:	\$6,217.90
				Totals by Year: 2	2022	(\$2.45)
				2	2021	\$5,897.07
				2	2020	\$117.50
				2	2019	\$77.49
				2	2018	\$118.16
				2	2017	\$5.20
				2	2016	\$1.52
				2	2015	\$0.69
				2	2014	\$0.58
				2	2012	\$0.28
				2	2011	\$0.33
				2	2010	\$0.03
				2	2009	\$0.47
				2	2008	\$0.22
				2	2007	\$0.21
					2006	\$0.11

2005

2004

2003

\$0.25

\$0.12

\$0.12



LANE COUNTY

Fund Revenue Distribution For Period

District	Fund	Account	Description		Year	Period Revenue
COTTAC	SE GROV	E URBAN RENEWAL				
	50-5011	COTTAGE GROVE URBAN RENEWA	AL .			
		50-5011-27101	Revenue		2003	\$0.09
					2002	\$0.10
					2001	\$0.11
					2000	(\$0.14)
					1999	(\$0.38)
		50-5011-27102	Interest Revenue		2003	\$0.13
					2002	\$0.14
					2001	\$0.16
					2000	\$0.08
					1999	\$0.06
				Fund	Total:	\$0.35
				District	Total:	\$0.35
			To	otals by Year:	2003	\$0.22
					2002	\$0.24
					2001	\$0.27
					2000	(\$0.06)
					1999	(\$0.32)



Fund Revenue Distribution For Period

District	Fund	Account	Description		Year	Period Revenue
CRESWE	LL URB	AN RENEWAL DISTRICT				
	50-5160	CRESWELL URBAN RENEWAL				
		50-5160-27101	Revenue		2021	\$500.80
					2020	\$4.87
		50-5160-27102	Interest Revenue		2021	\$1.52
					2020	\$0.54
		50-5160-27103	Refund Interest Revenue		2022	(\$0.13)
				Fund	Total:	\$507.60
				District	Total:	\$507.60
			T	Totals by Year:	2022	(\$0.13)
					2021	\$502.32
					2020	\$5.41



LANE COUNTY

Fund Revenue Distribution For Period

District Fu	nd Account	Description	Year	Period Revenue
EUGENE UR	RBAN RENEWAL DOWNTOWN			
50-	-5031 EUGENE URBAN RENE	WAL DOWNTOWN		
	50-5031-27101	Revenue	2021	\$40,436.88
			2020	\$682.12
			2019	\$414.09
			2018	\$613.19
			2017	\$23.07
			2016	\$6.80
			2015	\$3.96
			2014	\$2.54
			2013	\$0.11
			2012	\$1.00
			2011	\$1.14
			2010	\$0.11
			2009	\$1.23
			2008	\$0.55
			2007	\$0.53
			2006	\$0.28
			2005	\$0.55
			2004	\$0.37
			2003	\$0.33
			2002	\$0.44
			2001	\$0.39
			2000	(\$0.54)
			1999	(\$1.68)
			1998	\$0.30
			1997	\$0.32
			1996	\$1.90
			1995	\$0.45
			1994	\$0.41
			1993	\$0.43
	50-5031-27102	Interest Revenue	2021	\$125.96
			2020	\$70.45
			2019	\$69.09
			2018	\$146.37
			2017	\$7.72
			2016	\$2.60
			2015	\$1.82
			2014	\$1.32
			2013	\$0.07
			2012	\$0.69
			2011	\$0.85
			2010	\$0.08
			2009	\$1.10
			2008	\$0.56
			2007	\$0.54
			2006	\$0.32
			2005	\$0.67
			2004	\$0.47
			2003	\$0.44
			2002	\$0.63
			2001	\$0.58 \$0.31
			2000	\$0.31 \$0.36
			1999	\$0.26



Fund Revenue Distribution For Period

From 05-01-2022 To 05-31-2022

COUNTY	=		From 05-01-2022 To 05-31-2022		
District	Fund	Account	Description	Year	Period Revenue
		50-5031-27102	Interest Revenue	1998	\$0.51
				1997	\$0.57
				1996	\$3.54
				1995	\$0.86
				1994	\$0.82
				1993	\$0.89
		50-5031-27103	Refund Interest Revenue	2022	(\$15.93)
				Fund Total:	\$42,615.43
				District Total:	\$42,615.43
				Totals by Year: 2022	(\$15.93)
				2021	\$40,562.84
				2020	\$752.57
				2019	\$483.18
				2018	\$759.56
				2017	\$30.79
				2016	\$9.40
				2015	\$5.78
				2014	\$3.86
				2013	\$0.18
				2012	\$1.69
				2011	\$1.99
				2010	\$0.19
				2009	\$2.33
				2008	\$1.11
				2007	\$1.07
				2006	\$0.60
				2005	\$1.22
				2004	\$0.84
				2003	\$0.77
				2002	\$1.07
				2002	\$0.97
				2001	(\$0.23)
				1999	(\$1.42)
				1999	\$0.81
				1997	\$0.89
				1996	\$5.44
				1995	\$1.31
				1994	\$1.23

1993

\$1.32



LANE COUNTY

Fund Revenue Distribution For Period

District	Fund	Account	Description	Year	Period Revenue
EUGENE		I RENEWAL RIVERFRONT			
	50-5033				
		50-5033-27101	Revenue	2021	\$48,091.62
				2020	\$810.68
				2019	\$449.27
				2018	\$568.70
				2017	\$23.62
				2016	\$6.34
				2015	\$2.97
				2014	\$1.67
				2013	\$0.08
				2012	\$0.49
				2011	\$0.51
				2010	\$0.04
				2009	\$0.53
				2008	\$0.21
				2007	\$0.17
				2006	\$0.09
				2005	\$0.17
				2004	\$0.09
				2003	\$0.08
				2002	\$0.09
				2001	\$0.11
				2000	(\$0.18)
				1999	(\$0.50)
				1998	\$0.09
				1997	\$0.09
				1996	\$0.57
				1995	\$0.13
				1994	\$0.11
				1993	\$0.07
		50-5033-27102	Interest Revenue	2021	\$149.79
				2020	\$83.69
				2019	\$74.92
				2018	\$135.76
				2017	\$7.92
				2016	\$2.43
				2015	\$1.37
				2014	\$0.88
				2013	\$0.04
				2012	\$0.36
				2011	\$0.39
				2010	\$0.04
				2009	\$0.48
				2008	\$0.20
				2007	\$0.18
				2006	\$0.11
				2005	\$0.21
				2004	\$0.12
				2003	\$0.11
				2002	\$0.13
				2001	\$0.17
				2000	\$0.10
				1999	\$0.08



LANE COUNTY

Fund Revenue Distribution For Period

From 05-01-2022 To 05-31-2022

COUNTY	=		From 05-01-2022 To 05-31-2022		
District	Fund	Account	Description	Year	Period Revenue
		50-5033-27102	Interest Revenue	1998	\$0.15
				1997	\$0.15
				1996	\$1.06
				1995	\$0.25
				1994	\$0.21
				1993	\$0.15
		50-5033-27103	Refund Interest Revenue	2022	(\$18.93)
				Fund Total:	\$50,400.43
				District Total:	\$50,400.43
				Totals by Year: 2022	(\$18.93)
				2021	\$48,241.41
				2020	\$894.37
				2019	\$524.19
				2018	\$704.46
				2017	\$31.54
				2016	\$8.77
				2015	\$4.34
				2014	\$2.55
				2013	\$0.12
				2012	\$0.85
				2011	\$0.90
				2010	\$0.08
				2009	\$1.01
				2008	\$0.41
				2007	\$0.35
				2006	\$0.20
				2005	\$0.38
				2004	\$0.21
				2003	\$0.19
				2002	\$0.22
				2002	\$0.28
				2000	(\$0.08)
				1999	(\$0.42)
				1998	\$0.24
				1997	\$0.24
				1996	\$1.63
				1995	\$0.38
				1994	\$0.32

1993



Fund Revenue Distribution For Period

District	Fund	Account	Description	Year	Period Revenue					
EUGENE	EUGENE URBAN RENEWAL SL DOWNTOWN									
	50-5032	EUGENE URBAN RE	NEWAL SPECIAL LEVY - DOWNTOWN							
		50-5032-27101	Revenue	1998	\$0.29					
				1997	\$0.28					
		50-5032-27102	Interest Revenue	1998	\$0.49					
				1997	\$0.49					
				Fund Total:	\$1.55					
				District Total:	\$1.55					
				Totals by Year: 1998	\$0.78					
				1997	\$0.77					



Fund Revenue Distribution For Period

District Fund	Account	Description	Year	Period Revenue
EUGENE URBAN	I RENEWAL SL RIVERFRONT			
50-5034	4 EUGENE URBAN RENEWAL SPECIA	AL LEVY - RIVERFRONT		
	50-5034-27101	Revenue	1997	\$0.07
	50-5034-27102	Interest Revenue	1997	\$0.13
			Fund Total:	\$0.20
			District Total:	\$0.20
			Totals by Year: 1997	\$0.20



Fund Revenue Distribution For Period

From 05-01-2022 To 05-31-2022

District	Fund	Account	Description	Year	Period Revenue
SPRING	FIELD E	CONOMIC DEVELOPMENT AGENCY			
	50-5056	S SPRINGFIELD DOWNTOWN URB	AN RENEWAL		
		50-5056-27101	Revenue	2021	\$13,460.70
				2020	\$222.62
				2019	\$131.11
				2018	\$185.13
				2017	\$5.51
				2016	\$1.21
				2015	\$0.66
				2014	\$0.53
				2012	\$0.07
				2011	\$0.10
				2009	\$0.15
				2008	\$0.04
		50-5056-27102	Interest Revenue	2021	\$41.92
				2020	\$22.99
				2019	\$21.87
				2018	\$44.20
				2017	\$1.85
				2016	\$0.45
				2015	\$0.30
				2014	\$0.28
				2012	\$0.05
				2011	\$0.08
				2009	\$0.14
				2008	\$0.02
		50-5056-27103	Refund Interest Revenue	2022	(\$5.22)
				Fund Total:	\$14,136.76
	50-5057	GLENWOOD URBAN RENEWAL			
		50-5057-27101	Revenue	2021	\$18,576.89
				2020	\$281.97
				2019	\$167.35
				2018	\$248.10
				2017	\$9.44
				2016	\$2.83
				2015	\$1.63
				2014	\$1.07
				2013	\$0.04
				2012	\$0.38
				2011	\$0.15
				2009	\$0.19
				2008	\$0.11
				2007	\$0.11
				2006	\$0.03
				2005	\$0.03
		50-5057-27102	Interest Revenue	2021	\$57.85
				2020	\$29.11
				2019	\$27.95
				2018	\$59.20
				2017	\$3.16
				2016	\$1.09
				2015	\$0.76
				2014	\$0.56
					ψ3.00

Page 1



Fund Revenue Distribution For Period

District	Fund	Account	Description	Year	Period Revenue
-		50-5057-27102	Interest Revenue	2013	\$0.04
				2012	\$0.28
				2011	\$0.12
				2010	\$0.01
				2009	\$0.18
				2008	\$0.11
				2007	\$0.10
				2006	\$0.04
				2005	\$0.04
		50-5057-27103	Refund Interest Revenue	2022	(\$6.74)
				Fund Total:	\$19,464.18
				District Total:	\$33,600.94
				Totals by Year: 2022	(\$11.96)
				2021	\$32,137.36
				2020	\$556.69
				2019	\$348.28
				2018	\$536.63
				2017	\$19.96
				2016	\$5.58
				2015	\$3.35
				2014	\$2.44
				2013	\$0.08
				2012	\$0.78
				2011	\$0.45
				2010	\$0.01
				2009	\$0.66
				2008	\$0.28
				2007	\$0.21
				2006	\$0.07
				2005	\$0.07



District	Fund	Account	Description		Year	Period Revenue
URBAN	RENEWA	L AGENCY OF CITY OF FLORENCE				
	50-5043	FLORENCE URBAN RENEWAL				
		50-5043-27101	Revenue		2021	\$9,506.76
					2020	\$149.32
					2019	\$90.54
					2018	\$125.07
					2017	\$4.64
					2016	\$1.14
					2015	\$0.63
					2014	\$0.40
					2012	\$0.11
					2011	\$0.15
					2009	\$0.17
					2008	\$0.05
					2007	\$0.02
		50-5043-27102	Interest Revenue		2021	\$29.62
					2020	\$15.44
					2019	\$15.11
					2018	\$29.85
					2017	\$1.56
					2016	\$0.44
					2015	\$0.29
					2014	\$0.20
					2012	\$0.08
					2011	\$0.12
					2010	\$0.01
					2009	\$0.16
					2008	\$0.04
					2007	\$0.03
		50-5043-27103	Refund Interest Revenue		2022	(\$3.54)
				Fund	Total:	\$9,968.41
				District	Total:	\$9,968.41
				Totals by Year:	2022	(\$3.54)
					2021	\$9,536.38
					2020	\$164.76
					2019	\$105.65
					2018	\$154.92
					2017	\$6.20
					2016	\$1.58
					2015	\$0.92
					2014	\$0.60
					2012	\$0.19
					2011	\$0.27
					2010	\$0.27
						\$0.33
					2009	
					2008	\$0.09
					2007	\$0.05



LANE COUNTY

Fund Revenue Distribution For Period

District Fun	nd Account	Description	Year	Period Revenue
VENETA URE	BAN RENEWAL AGENCY			
50-5	5061 VENETA URBAN RENEV	VAL AGENCY		
	50-5061-27101	Revenue	2021	\$13,798.70
			2020	\$210.69
			2019	\$128.30
			2018	\$174.80
			2017	\$7.12
			2016	\$2.07
			2015	\$1.32
			2014	\$0.94
			2013	\$0.04
			2012	\$0.35
			2011	\$0.39
			2010	\$0.04
			2009	\$0.45
			2008	\$0.18
			2007	\$0.16
			2006	\$0.08
			2005	\$0.16
			2004	\$0.08
			2003	\$0.07
			2002	\$0.08
			2001	\$0.08
			2000	(\$0.11)
			1999	(\$0.34)
			1998	\$0.06
			1997	\$0.05
			1996	\$0.04
			1995	\$0.01
			1994	\$0.01
			1993	\$0.01
	50-5061-27102	Interest Revenue	2021	\$42.96
			2020	\$21.77
			2019	\$21.40
			2018	\$41.74
			2017	\$2.37
			2016	\$0.79
			2015	\$0.60
			2014	\$0.49
			2013	\$0.03
			2012	\$0.26
			2011	\$0.29
			2010	\$0.03
			2009	\$0.40
			2008	\$0.16
			2007	\$0.16
			2006	\$0.09 \$0.18
			2005	\$0.18 \$0.10
			2004	\$0.10
			2003	\$0.10
			2002	\$0.11
			2001	\$0.11
			2000	\$0.06
			1999	\$0.05



LANE COUNTY

Fund Revenue Distribution For Period

From 05-01-2022 To 05-31-2022

strict Fund	Account	Description	Year	Period Revenue
	50-5061-27102	Interest Revenue	1998	\$0.10
			1997	\$0.09
			1996	\$0.07
			1995	\$0.02
			1994	\$0.02
			1993	\$0.03
	50-5061-27103	Refund Interest Revenue	2022	(\$5.03
			Fund Total:	\$14,455.38
			District Total:	\$14,455.38
			Totals by Year: 2022	(\$5.03
			2021	\$13,841.66
			2020	\$232.4
			2019	\$149.7
			2018	\$216.5
			2017	\$9.4
			2016	\$2.8
			2015	\$1.9
			2014	\$1.4
			2013	\$0.0
			2012	\$0.6
			2011	\$0.6
			2010	\$0.0
			2009	\$0.8
			2008	\$0.3
			2007	\$0.3
			2006	\$0.1
			2005	\$0.3
			2004	\$0.1
			2003	\$0.1
			2002	\$0.1
			2001	\$0.1
			2000	(\$0.0
			1999	(\$0.2
			1998	\$0.1
			1997	\$0.1
			1996	\$0.1
			1995	\$0.0
			1993	3 0.0

1993



Fund Revenue Distribution For Period

District	Fund	Account	Description		Year	Period Revenue
CRESW	ELL WA	TER CONTROL DISTRICT				
	67-6707	CRESWELL WATER CONTROL DIS	TRICT			
		67-6707-27101	Revenue		2021	\$83.69
					2020	\$0.93
					2019	\$0.61
					2018	\$0.21
					2017	\$0.01
		67-6707-27102	Interest Revenue		2021	\$0.29
					2020	\$0.07
					2019	\$0.08
					2018	\$0.02
		67-6707-27103	Refund Interest Revenue		2022	(\$0.03)
				Fund	l Total:	\$85.88
				Distric	t Total:	\$85.88
				Totals by Year:	2022	(\$0.03)
					2021	\$83.98
					2020	\$1.00
					2019	\$0.69
					2018	\$0.23
					2017	\$0.01



Fund Revenue Distribution For Period

District	Fund	Account	Description	Year	Period Revenue
JUNCTI	ON CITY	WATER CONTROL-SPE	ECIAL		
	68-683	6 JUNCTION CITY WA	ATER CONTROL - SPECIAL DISTRICT		
		68-6836-27101	Revenue	2021	\$558.80
				2020	\$9.49
				2019	\$6.02
				2018	\$9.18
				2017	\$0.38
				2016	\$0.11
				2015	\$0.06
				2014	\$0.03
				2011	\$0.01
				2009	\$0.01
				2004	\$0.01
				2003	\$0.01
				2002	\$0.01
				2001	\$0.01
				2000	(\$0.01)
				1999	(\$0.03)
		68-6836-27102	Interest Revenue	2021	\$1.72
				2020	\$0.98
				2019	\$1.00
				2018	\$2.20
				2017	\$0.13
				2016	\$0.04
				2015	\$0.03
				2014	\$0.02
				2011	\$0.01
				2009	\$0.01
				2004	\$0.01
				2003	\$0.01
				2002	\$0.01
				2001	\$0.01
				2000	\$0.00
				1999	\$0.00
		68-6836-27103	Refund Interest Revenue	2022	(\$0.22)
				Fund Total:	\$590.05



Fund Revenue Distribution For Period

From 05-01-2022 To 05-31-2022

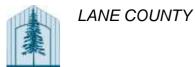
District	Fund	Account	Description	Year	Period Revenue
			District	Total:	\$590.05
			Totals by Year:	2022	(\$0.22)
				2021	\$560.52
				2020	\$10.47
				2019	\$7.02
				2018	\$11.38
				2017	\$0.51
				2016	\$0.15
				2015	\$0.09
				2014	\$0.05
				2011	\$0.02
				2009	\$0.02
				2004	\$0.02
				2003	\$0.02
				2002	\$0.02
				2001	\$0.02

2000

1999

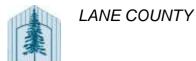
(\$0.01)

(\$0.03)



Fund Revenue Distribution For Period

District	Fund	Account	Description		Year	Period Revenue
RIVER R	ROAD WA	ATER CONTROL SUBDISTRICT 1				
	68-6845	RIVER ROAD WATER CONTROL SU	BDISTRICT 1			
		68-6845-27101	Revenue		2021	\$226.78
					2020	\$3.73
					2019	\$2.30
					2018	\$3.17
					2017	\$0.13
					2016	\$0.04
					2015	\$0.02
					2014	\$0.01
					2011	\$0.01
					1999	(\$0.01)
		68-6845-27102	Interest Revenue		2021	\$0.68
					2020	\$0.40
					2019	\$0.39
					2018	\$0.76
					2017	\$0.04
					2016	\$0.01
					2015	\$0.01
					2014	\$0.01
					1996	\$0.01
		68-6845-27103	Refund Interest Revenue		2022	(\$0.09)
				Fund	d Total:	\$238.40
				Distric	t Total:	\$238.40
				Totals by Year:	2022	(\$0.09)
					2021	\$227.46
					2020	\$4.13
					2019	\$2.69
					2018	\$3.93
					2017	\$0.17
					2016	\$0.05
					2015	\$0.03
					2014	\$0.02
					2014	\$0.02
					1999	(\$0.01)
					1996	\$0.01



District	Fund	Account	Description		Year	Period Revenue
BLUE RI	VER WA	TER DISTRICT				_
	67-6705	BLUE RIVER WATER DISTRICT				
		67-6705-27101	Revenue		2021	\$263.43
					2020	\$6.13
					2019	\$3.76
					2018	\$5.49
					2017	\$0.21
					2016	\$0.06
					2015	\$0.03
					2014	\$0.02
					2012	\$0.01
					2011	\$0.01
					2009	\$0.01
					2000	(\$0.01)
					1999	(\$0.02)
					1996	\$0.01
		67-6705-27102	Interest Revenue		2021	\$0.84
					2020	\$0.62
					2019	\$0.63
					2018	\$1.31
					2017	\$0.07
					2016	\$0.01
					2015	\$0.02
					2014	\$0.01
					2011	\$0.01
					2009	\$0.01
					1996	\$0.02
		67-6705-27103	Refund Interest Revenue		2022	(\$0.14)
				Fund	l Total:	\$282.55
				Distric	t Total:	\$282.55
				Totals by Year:	2022	(\$0.14)
					2021	\$264.27
					2020	\$6.75
					2019	\$4.39
					2018	\$6.80
					2017	\$0.28
					2016	\$0.07
					2015	\$0.05
					2014	\$0.03
					2014	\$0.03
					2012	\$0.02
					2009	\$0.02
					2000	(\$0.01)
					1999	(\$0.02)
					1996	\$0.03



LANE COUNTY

Fund Revenue Distribution For Period

District Fund	Account	Description	Year	Period Revenue
GLENWOOD WA	ATER DISTRICT			
67-671	0 GLENWOOD WATER DISTRICT			
	67-6710-27101	Revenue	2021	\$2,803.95
			2020	\$48.04
			2019	\$30.41
			2018	\$44.26
			2017	\$1.90
			2016	\$0.56
			2015	\$0.34
			2014	\$0.22
			2012	\$0.08
			2011	\$0.10
			2009	\$0.12
			2008	\$0.05
			2007	\$0.05
			2006	\$0.03
			2005	\$0.05
			2004	\$0.03
			2003	\$0.02
			2002	\$0.02
			2001	\$0.05
			2000	(\$0.05)
			1999	(\$0.22)
			1998	\$0.04
			1997	\$0.05
			1996	\$0.15
			1995	\$0.03
			1994	\$0.04
			1993	\$0.04
	67-6710-27102	Interest Revenue	2021	\$8.71
			2020	\$4.97
			2019	\$5.08
			2018	\$10.58
			2017	\$0.65
			2016	\$0.22
			2015	\$0.16
			2014	\$0.12
			2012	\$0.06
			2011	\$0.08
			2009	\$0.12
			2008	\$0.06
			2007	\$0.05
			2006	\$0.04
			2005	\$0.08
			2004	\$0.04
			2003	\$0.04
			2002	\$0.03
			2001	\$0.07
			2000	\$0.02
			1999	\$0.03
			1998	\$0.08
			1997	\$0.08
			1996	\$0.28
			1995	\$0.07



From 05-01-2022 To 05-31-2022						
District Fund	Account	Description	Year	Period Revenue		
	67-6710-27102	Interest Revenue	1994	\$0.07		
			1993	\$0.07		
	67-6710-27103	Refund Interest Revenue	2022	(\$1.12)		
			Fund Total:	\$2,961.10		
			District Total:	\$2,961.10		
			Totals by Year: 2022	(\$1.12)		
			2021	\$2,812.66		
			2020	\$53.01		
			2019	\$35.49		
			2018	\$54.84		
			2017	\$2.55		
			2016	\$0.78		
			2015	\$0.50		
			2014	\$0.34		
			2012	\$0.14		
			2011	\$0.18		
			2009	\$0.24		
			2008	\$0.11		
			2007	\$0.10		
			2006	\$0.07		
			2005	\$0.13		
			2004	\$0.07		
			2003	\$0.06		
			2002	\$0.05		
			2001	\$0.12		
			2000	(\$0.03)		
			1999	(\$0.19)		
			1998	\$0.12		
			1997	\$0.13		
			1996	\$0.43		

1995

1994

1993

\$0.10

\$0.11



Fund Revenue Distribution For Period

District	Fund	Account	Description	Year	Period Revenue
HECETA	A WATER	PUD			
	67-671	HECETA WATER PUD			
		67-6715-27101	Revenue	2015	\$0.16
				2014	\$0.11
				2012	\$0.04
				2011	\$0.05
				2009	\$0.06
				2008	\$0.02
				2007	\$0.02
				2006	\$0.01
				2005	\$0.03
				2004	\$0.01
				2003	\$0.01
				2002	\$0.01
				2001	\$0.02
				2000	(\$0.03)
				1999	(\$0.10)
				1998	\$0.02
				1997	\$0.02
				1996	\$0.02
				1994	\$0.02
				1993	\$0.02
		67-6715-27102	Interest Revenue	2015	\$0.07
				2014	\$0.06
				2012	\$0.03
				2011	\$0.03
				2009	\$0.05
				2008	\$0.02
				2007	\$0.02
				2006	\$0.01
				2005	\$0.04
				2004	\$0.02
				2003	\$0.02
				2002	\$0.01
				2001	\$0.03
				2000	\$0.02
				1999	\$0.01 \$0.03
				1998	\$0.03 \$0.03
				1997 1996	\$0.03 \$0.04
				1995	\$0.04 \$0.01
				1995	\$0.01 \$0.04
				1993	\$0.04 \$0.05
				Fund Total:	\$1.16



Fund Revenue Distribution For Period

From 05-01-2022 To 05-31-2022

District	Fund	Account	Description	Year	Period Revenue
			District	Total:	\$1.16
			Totals by Year:	2015	\$0.23
				2014	\$0.17
				2012	\$0.07
				2011	\$0.08
				2009	\$0.11
				2008	\$0.04
				2007	\$0.04
				2006	\$0.02
				2005	\$0.07
				2004	\$0.03
				2003	\$0.03
				2002	\$0.02
				2001	\$0.05
				2000	(\$0.01)
				1999	(\$0.09)
				1998	\$0.05
				1997	\$0.05
				1996	\$0.06

1995

1994

1993

\$0.01

\$0.06



LANE COUNTY

Fund Revenue Distribution For Period

District Fund	d Account	Description	Year	Period Revenue
JUNCTION CIT	TY WATER CONTROL DISTRI	ст		
68-68	835 JUNCTION CITY WATE	R CONTROL DISTRICT		
	68-6835-27101	Revenue	2021	\$4,759.92
			2020	\$78.16
			2019	\$48.92
			2018	\$66.39
			2017	\$2.77
			2016	\$0.73
			2015	\$0.44
			2014	\$0.26
			2012	\$0.09
			2011	\$0.11
			2009	\$0.13
			2008	\$0.05
			2007	\$0.05
			2006	\$0.03
			2005	\$0.04
			2004	\$0.02
			2003	\$0.03
			2002	\$0.03
			2001	\$0.03
			2000	(\$0.06)
			1999	(\$0.17)
			1998	\$0.04
			1997	\$0.04
			1996	\$0.15
			1995	\$0.03
			1994	\$0.03
			1993	\$0.04
	68-6835-27102	Interest Revenue	2021	\$14.82
			2020	\$8.07
			2019	\$8.17
			2018	\$15.86
			2017	\$0.93
			2016	\$0.28
			2015	\$0.20
			2014	\$0.13
			2012	\$0.06
			2011	\$0.08
			2009	\$0.12
			2008	\$0.06
			2007	\$0.05
			2006	\$0.03
			2005	\$0.05
			2004	\$0.04
			2003	\$0.04
			2002	\$0.05
			2001	\$0.05
			2000	\$0.03
			1999	\$0.02
			1998	\$0.06
			1997	\$0.07
			1996	\$0.27
			1995	\$0.06



LANE COUNTY

Fund Revenue Distribution For Period

From 05-01-2022 To 05-31-2022							
District	Fund	Account	Description	Year	Period Revenue		
		68-6835-27102	Interest Revenue	1994	\$0.07		
				1993	\$0.07		
		68-6835-27103	Refund Interest Revenue	2022	(\$1.84)		
				Fund Total:	\$5,006.20		
				District Total:	\$5,006.20		
				Totals by Year: 2022	(\$1.84)		
				2021	\$4,774.74		
				2020	\$86.23		
				2019	\$57.09		
				2018	\$82.25		
				2017	\$3.70		
				2016	\$1.01		
				2015	\$0.64		
				2014	\$0.39		
				2012	\$0.15		
				2011	\$0.19		
				2009	\$0.25		
				2008	\$0.11		
				2007	\$0.10		
				2006	\$0.06		
				2005	\$0.09		
				2004	\$0.06		
				2003	\$0.07		
				2002	\$0.08		
				2001	\$0.08		
				2000	(\$0.03)		
				1999	(\$0.15)		
				1998	\$0.10		
				1997	\$0.11		
				1996	\$0.42		
				1995	\$0.09		

1994

1993

\$0.10



LANE COUNTY

Fund Revenue Distribution For Period

District	Fund	Account	Description		Year	Period Revenue
MARCO	LA WATE	R DISTRICT				
	67-6725	MARCOLA WATER DISTRICT				
		67-6725-27101	Revenue		2021	\$211.67
					2020	\$3.44
					2019	\$2.12
					2018	\$2.89
					2017	\$0.12
					2016	\$0.03
					2015	\$0.02
					2014	\$0.01
		07.0705.07400	latered Barrens		1999	(\$0.01)
		67-6725-27102	Interest Revenue		2021	\$0.64
					2020 2019	\$0.37 \$0.35
					2019	\$0.35 \$0.69
					2017	\$0.09
					2016	\$0.04
					2015	\$0.01
					2014	\$0.01
					1996	\$0.01
		67-6725-27103	Refund Interest Revenue		2022	(\$0.09)
				Fund	l Total:	\$222.33
				District	Total:	\$222.33
				Totals by Year:	2022	(\$0.09)
					2021	\$212.31
					2020	\$3.81
					2019	\$2.47
					2018	\$3.58
					2017	\$0.16
					2016	\$0.04
					2015	\$0.03
					2014	\$0.02
					1999	(\$0.01)
					1996	\$0.01



Fund Revenue Distribution For Period

From 05-01-2022 To 05-31-2022

District	Fund	Account	Description	Y	′ ear	Period Revenue
MCKEN	ZIE PALIS	SADES WATER SUPPLY CO	ORP			
	67-6727	MCKENZIE PALISADES	WATER SUPPLY CORP			
		67-6727-27101	Revenue	2	2021	\$107.00
				2	2020	\$1.76
				2	2019	\$1.03
					2018	\$1.53
					2017	\$0.07
					2016	\$0.01
					2015	\$0.01
					1999	(\$0.01)
		67-6727-27102	Interest Revenue		2021	\$0.33
					2020	\$0.18
					2019	\$0.18
					2018	\$0.38
					2017	\$0.01
					1996	\$0.01
		67-6727-27103	Refund Interest Revenue	2	2022	(\$0.04)
				Fund T	Γotal:	\$112.45
				District T	Total:	\$112.45
				Totals by Year: 2	2022	(\$0.04)
				2	2021	\$107.33
				2	2020	\$1.94
				2	2019	\$1.21
				2	2018	\$1.91
				2	2017	\$0.08
					2016	\$0.01
					2015	\$0.01
					1999	(\$0.01)
					1996	\$0.01

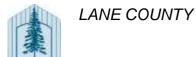
Page 1



LANE COUNTY

Fund Revenue Distribution For Period

District Fund	Account	Description	Year	Period Revenue
RAINBOW WAT	TER & FIRE DISTRICT			
67-67	35 RAINBOW WATER & FIRE	DISTRICT		
	67-6735-27101	Revenue	2021	\$25,175.96
			2020	\$417.30
			2019	\$256.55
			2018	\$353.49
			2017	\$15.09
			2016	\$4.41
			2015	\$2.66
			2014	\$1.65
			2013	\$0.08
			2012	\$0.68
			2011	\$0.72
			2010	\$0.07
			2009	\$0.76
			2008	\$0.33
			2007	\$0.30
			2006	\$0.14
			2005	\$0.27
			2004	\$0.14
			2003	\$0.14
			2002	\$0.15
			2001	\$0.16
			2000	(\$0.22)
			1999	(\$0.75)
			1998	\$0.10
			1997	\$0.09
			1996	\$0.42
			1995	\$0.11
			1994	\$0.11
			1993	\$0.09
	67-6735-27102	Interest Revenue	2021	\$78.39
			2020	\$43.08
			2019	\$42.82
			2018	\$84.38
			2017	\$5.03
			2016	\$1.69
			2015	\$1.22
			2014	\$0.87
			2013	\$0.04
			2012	\$0.45
			2011	\$0.52
			2010	\$0.04
			2009	\$0.69
			2008	\$0.33
			2007	\$0.31
			2006	\$0.16
			2005	\$0.31
			2004	\$0.18
			2003	\$0.19
			2002	\$0.20
			2001	\$0.23
			2000	\$0.13
			1999	\$0.11



From 05-01-2022 To 05-31-2022

COUNTY			From 05-01-2022 To 05-31-2022		
District	Fund	Account	Description	Year	Period Revenue
		67-6735-27102	Interest Revenue	1998	\$0.16
				1997	\$0.17
				1996	\$0.78
				1995	\$0.20
				1994	\$0.22
				1993	\$0.18
		67-6735-27103	Refund Interest Revenue	2022	(\$9.78)
				Fund Total:	\$26,484.30
				District Total:	\$26,484.30
				Totals by Year: 2022	(\$9.78)
				2021	\$25,254.35
				2020	\$460.38
				2019	\$299.37
				2018	\$437.87
				2017	\$20.12
				2016	\$6.10
				2015	\$3.88
				2014	\$2.52
				2013	\$0.12
				2012	\$1.13
				2011	\$1.24
				2010	\$0.11
				2009	\$1.45
				2008	\$0.66
				2007	\$0.61
				2006	\$0.30
				2005	\$0.58
				2004	\$0.32
				2003	\$0.33
				2002	\$0.35
				2002	\$0.39
				2000	(\$0.09)
				1999	(\$0.64)
				1999	\$0.26
				1997	\$0.26
				1996	\$1.20
				1995	\$0.31
				1994	\$0.33

1993



LANE COUNTY

Fund Revenue Distribution For Period

District Fund	Account	Description	Year	Period Revenue
RIVER ROAD W	ATER DISTRICT			
67-674	0 RIVER ROAD WATER DISTRICT			
	67-6740-27101	Revenue	2021	\$16,793.10
			2020	\$279.87
			2019	\$171.91
			2018	\$243.14
			2017	\$10.13
			2016	\$2.92
			2015	\$1.74
			2014	\$1.14
			2013	\$0.04
			2012	\$0.44
			2011	\$0.48
			2010	\$0.04
			2009	\$0.53
			2008	\$0.23
			2007	\$0.20
			2006	\$0.11
			2005	\$0.21
			2004	\$0.11
			2003	\$0.11
			2002	\$0.12
			2001	\$0.12
			2000	(\$0.18)
			1999	(\$0.61)
			1998	\$0.12
			1997	\$0.11
			1996	\$0.51
			1995	\$0.13
			1994	\$0.14
			1993	\$0.14
	67-6740-27102	Interest Revenue	2021	\$52.31
			2020	\$28.92
			2019	\$28.69
			2018	\$58.03
			2017	\$3.38
			2016	\$1.11
			2015	\$0.80
			2014	\$0.60
			2013	\$0.04
			2012	\$0.32
			2011	\$0.36
			2010	\$0.04
			2009	\$0.48
			2008	\$0.23
			2007	\$0.21
			2006	\$0.13
			2005	\$0.26
			2004	\$0.14
			2003	\$0.15
			2002	\$0.17
			2001	\$0.19
			2000	\$0.10
			1999	\$0.10



From 05-01-2022 To 05-31-2022

From 05-01-2022 To 05-31-2022									
District	Fund	Account	Description	Year	Period Revenue				
		67-6740-27102	Interest Revenue	1998	\$0.20				
				1997	\$0.20				
				1996	\$0.95				
				1995	\$0.25				
				1994	\$0.27				
				1993	\$0.29				
		67-6740-27103	Refund Interest Revenue	2022	(\$6.55)				
				Fund Total:	\$17,679.42				
				District Total:	\$17,679.42				
				Totals by Year: 2022	(\$6.55)				
				2021	\$16,845.41				
				2020	\$308.79				
				2019	\$200.60				
				2018	\$301.17				
				2017	\$13.51				
				2016	\$4.03				
				2015	\$2.54				
				2014	\$1.74				
				2013	\$0.08				
				2012	\$0.76				
				2011	\$0.84				
				2010	\$0.08				
				2009	\$1.01				
				2008	\$0.46				
				2007	\$0.41				
				2006	\$0.24				
				2005	\$0.47				
				2004	\$0.25				
				2003	\$0.26				
				2002	\$0.29				
				2002	\$0.29				
				2000	(\$0.08)				
				1999	(\$0.51)				
				1998	\$0.32				
				1997	\$0.31				
				1996	\$1.46				
				1995	\$0.38				
				1994	\$0.41				

1993



Fund Revenue Distribution For Period

District	Fund	Account	Description		Year	Period Revenue
SHANGE	RI LA WA	TER DISTRICT				
	67-6900	SHANGRI LA WATER DISTRICT				
		67-6900-27101	Revenue		2021	\$904.19
					2020	\$14.94
					2019	\$9.27
					2018	\$13.00
					2017	\$0.53
					2016	\$0.15
					2015	\$0.09
					2014	\$0.06
					2012	\$0.02
			_		2011	\$0.02
		67-6900-27102	Interest Revenue		2021	\$2.81
					2020	\$1.53
					2019	\$1.56
					2018	\$3.11
					2017	\$0.17
					2016	\$0.06
					2015	\$0.04
					2014	\$0.03
					2012	\$0.01
		07 0000 07400	Defend Heterard Davis		2011	\$0.02
		67-6900-27103	Refund Interest Revenue		2022	(\$0.35)
				Fund	d Total:	\$951.26
				Distric	t Total:	\$951.26
				Totals by Year:	2022	(\$0.35)
					2021	\$907.00
					2020	\$16.47
					2019	\$10.83
					2018	\$16.11
					2017	\$0.70
					2016	\$0.21
					2015	\$0.13
					2014	\$0.09
					2012	\$0.03
					2011	\$0.04
					-011	Ψ0.04



From 05-01-2022 To 05-31-2022

District Fund Account Description Year **Period Revenue** Report Total: \$10,162,568.18 Totals by Year: 2022 \$10,901.97 2021 \$9,613,591.59 2020 \$190,931.53 2019 \$128,228.99 2018 \$196,241.86 2017 \$10,191.53 2016 \$2,835.74 2015 \$1,855.08 \$1,327.70 2014 2013 \$86.36 2012 \$575.23 2011 \$613.76 2010 \$58.48 2009 \$947.52 2008 \$439.24 2007 \$333.45 \$202.37 2006 2005 \$380.57 2004 \$205.48 2003 \$207.28 2002 \$225.58 2001 \$239.30 2000 \$17.71 1999 (\$154.26)1998 \$196.25

(End of Report)

1997

1996

1995

1994

1993

\$213.42

\$875.89

\$230.13

\$263.91

\$304.52